

HydroTech Environmental ENGINEERING AND GEOLOGY, DPC

NYC Office 15 Ocean Avenue, Suite 2B Brooklyn, New York 11225 T (718) 636-0800; F (718) 636-0900 Long Island Office 77 Arkay Drive, Suite K Hauppauge, New York 11788 T (631) 462-5866; F (631) 462-5877

WWW.HYDROTECHENVIRONMENTAL.COM

REMEDIAL INVESTIGATION WORK PLAN

1760 Boone Avenue Block 3015; Lots 50, 56, and 110 Bronx, New York

NYSDEC BCP Site Number: Pending

Prepared For: 1760 Boone Avenue Properties LLC

214-05 39th Avenue

Bayside, New York 11261

Prepared By: HydroTech Environmental Engineering and

Geology, DPC

15 Ocean Avenue, 2nd Floor Brooklyn, New York 11225

Revised On: December 13, 2019

Hydro Tech Job No. 190093

CERTIFICATIONS

I, Mark E. Robbins, certify that I am a Qualified Environmental Professional (QEP) as defined in 6 NYCRR Part 375 and that this Remedial Investigation Work Plan was prepared for 1760 Boone Avenue in Bronx, New York in accordance with all applicable statues and regulations and in substantial conformance with the DER Technical Guidance for Site Investigation and Remediation (DER-10).

Mark E. Robbins	
Name	
Mull E. 12-	
Signature	
December 13, 2019	
Date	

LIST OF ACRONYMS

Acronym	Definition
AWQS	Ambient Water Quality Standards
BCA	Brownfield Cleanup Agreement
ВСР	Brownfield Cleanup Program
BGS	Below Grade Surface
BN	Base Neutral
CAMP	Community Air Monitoring Plan
C&D	Construction & Demolition
CGI	Combustible Gas Indicator
CPP	Citizen Participation Plan
DCE	Dichloroethene
DB	decibels
DUSR	Data Usability Summary Report
ESA	Environmental Site Assessment
ELAP	Environmental Laboratory Accreditation Program
FID	Flame Ionization Detector
EZ	Exclusion Zone
HASP	Health and Safety Plan
MDL	Method Detection Limit
NYC DEP	New York City Department of Environmental Protection
NYS DEC	New York State Department of Environmental Conservation
NYS DOH	New York State Department of Health
PCBs	Polychlorinated Biphenyls
PCE	Tetrachloroethene
PID	Photo Ionization Detector
PFOA	Perfluorooctanoic acid
PM	Particulate Matter
PPE	personal protective equipment (PPE

QAO	Qualified Assurance Officer
QAPP	Quality Assurance Project Plan
QEP	Qualified Environmental Professional
QHHEA	Qualitative Human Health Exposure Assessment
QEP	Qualified Environmental Professional
REC	Recognized Environmental Condition
QA/QC	Quality Assurance/Quality Control
RIR	Remedial Investigation Report
RIWP	Remedial Investigation Work Plan
SCOs	Soil Cleanup Objectives
SCG	Standards, Criteria and Guidance
SCBA	Self-Contained Breathing Apparatus
SSO	Site Safety Officer
TAL	Full Target Analyte List
TCL	Full Target Compound List
TICs	Tentatively Identified Compounds
TOGS	Technical and Operational Guidance Series
SVOCs	Semi-Volatile Organic Compounds
USCS	Unified Soil Classification System
USGS	United States Geological Survey
VOCs	Volatile Organic Compounds

TABLE OF CONTENTS

Page Number

Certifications	
List of Acronyms	
Table of Contents	
1.0 Executive Summary	1
2.0 Introduction	2
2.1 Site Description	2
2.2 Site History	
2.3 Environmental Setting	
2.4 Objective & Project Goals	
3.0 Investigation Specifications	8
3.1 Introduction	9
3.2 Soil Probes	9
3.3 Groundwater Monitoring Wells	12
3.4 Soil Vapor/Sub-Slab Vapor Probes	15
3.5 Field Management of Investigation Derived Waste	17
3.6 Laboratory Analytical Methods	18
3.7 Quality Assurance/Quality Control	19
4.0 Report of Findings	19
4.1 Anticipated Project Schedule	

Figures

- 1. Site Plan
- 2. Historical SVOCs in Soil
- 3. Historical Metals in Soil
- 4. Historical Pesticides in Soil
- 5. Historical Emerging Contaminants in Soil
- 6. Historical VOCs in Soil Vapor
- 7. Proposed Sampling Map

Tables

- 1. Summary of Proposed Soil Probe Sampling Locations and Analyses
- 2. Summary of Proposed Groundwater Monitoring Well Sampling Locations and Analyses
- 3. Summary of Proposed Soil Vapor Sampling Locations and Analyses

Appendices

- A. HASP
- B. CAMP
- C. Sample Boring LogD. Groundwater Monitoring Well Construction DiagramE. QAPP

1.0 EXECUTIVE SUMMARY

This Remedial Investigation Work Plan (RIWP) has been prepared on behalf of 1760 Boone Avenue Properties, LLC (referred to herein as the "Applicant") to document the details and protocols for the environmental investigation of the site located at 1760 Boone Avenue in Bronx, New York (the "Site"). The purpose of this RIWP is to further investigate the environmental quality of on-site soil, groundwater and soil vapor to fully characterize the nature and extent of contamination across the Site. All investigation work will be performed in accordance with the New York State Department of Environmental Conservation (NYSDEC) requirements in anticipation of Site enrollment in the NYS Brownfield Cleanup Program (BCP) and in compliance with the New York State Department of Health (NYSDOH) Guidance for evaluating Soil Vapor Intrusion in the State of NY (October 2006), NYSDEC DER-10 Technical Guidance for Site Investigation and Remediation (May 2010) and other acceptable industry standards. A BCP Application is being filed by the Applicant along with this RIWP to investigate and subsequently remediate the Site pursuant to a Brownfield Cleanup Agreement (BCA) that will be executed between 1760 Boone Avenue Properties, LLC and the NYSDEC.

The investigation will be conducted through the installation and sampling of soil probes, soil vapor probes and monitoring wells. All portions of the fieldwork will be conducted in accordance with a site-specific Health & Safety Plan.

The following sections provide the details and specific information pertaining to the various components of the RIWP.

2.0 INTRODUCTION

HydroTech Environmental Engineering and Geology, DPC ("HydroTech") has been retained by 1760 Boone Avenue Properties LLC to prepare this Remedial Investigation Work Plan (RIWP) for the site located at 1760 Boone Avenue in Bronx, New York (the "Site"). Specifically, this RIWP provides the protocols and specifications for the proposed subsurface investigation to fully characterize the environmental quality of the soil, groundwater and soil vapor beneath the Site in anticipation of the Site remediation under the NYSDEC Brownfield Cleanup Program.

2.1 Site Description

The Site is located at 1760 Boone Avenue in the Crotona Park East section in Bronx, New York and is identified as Block 3015 and Lots 50, 56, and 110 on the New York City Tax Map. The Site is 12,940-square feet in area and currently consists of an undeveloped lot utilized as a commercial storage yard.

The Site is bounded by a 2-story transportation utility building and parking lot to the north, East 174th Street to the south, a 1-story and 2-story industrial and manufacturing building to the east, and Boone Avenue to the west. **Figure 1** provides a site plan.

Surrounding properties within one half mile radius of the Site consist of residential, industrial, institutional, commercial, vacant lands and open areas. A Receptor Survey was performed within a 2,640-foot radius of the Site. The results of the sensitive receptor database search indicate there are thirteen sensitive receptors located within a 2,640-foot radius to the Site including Public School

214 to the northeast, Public School 6 West Farms to the north, Tremont Monterey Day Care Center to the northwest, Tremont-Crotona Day Care Center and Junior High School 98 Herman Ridder to the west, Public School 50 Clara Barton, Bronx Early Childhood Center, The Children's Aid Society, Fannie Lou Hamer Freedom High School, and Public School 66 School of Higher Expectations to the southwest, Bronx Little School to the southeast, and Bronx River Day Care Center and Tremont-Crotona Day Care Center to the east. Other potential sensitive receptors include residential facilities situated in the immediate vicinity of the Site. No other sensitive receptors including schools, day care, hospitals, rivers or streams were identified within the search distance of 2,640 feet from the Site.

2.2 Site History

The following environmental assessments and investigations were previously performed at the Site and were provided as part of the BCP Application:

- Remedial Investigation Report, 1760 Boone Avenue, Bronx, NY, October 2019, HydroTech Environmental Engineering and Geology, DPC;
- Phase I Environmental Site Assessment Report, 1760 Boone Avenue, Bronx,
 NY, September 2018, Middleton Environmental, Inc.

The Phase I ESA prepared by Middleton Environmental Inc. in September 2018 did not identify any Recognized Environmental Conditions (RECs) or areas of concern in association with the Site.;

The previous remedial investigation performed by HydroTech consisted of the installation of nine (9) soil borings (designated as SB-1 through SB-9) and six (6)

soil vapor implants (designated as SV-1 through SV-6) to access soil and soil vapor impacts at the Site. The RI report notes that several attempts were made to install groundwater monitoring wells throughout the Site to establish groundwater flow direction and to evaluate groundwater quality; however, bedrock was encountered at shallow depths during each attempts and wells could not be installed; additionally, no perched water was encountered during the investigation.

Based on the laboratory analyses and field data from the combined investigations, soil impacts include SVOCs, metals and pesticides.

Several semi-volatile organic compounds (SVOCs) were detected in exceedance of NYSDEC Part 375 Unrestricted Use Soil Cleanup Objectives (SCOs) in five samples including: Benzo(k)fluoranthene (maximum concentration of 2.120 mg/Kg) and Chrysene (maximum concentration of 2.650 mg/Kg). Compounds detected in exceedance of Unrestricted Use SCOs and Restricted Residential SCOs included: Benz(a)anthracene, detected at a maximum concentration of 2.910 mg/Kg, Benzo(a)pyrene, detected at maximum concentration of 2.440 mg/Kg, Benzo(b)fluoranthene, detected at a maximum concentration of 2.320 mg/Kg, Dibenzo(a,h)anthracene, detected at a maximum concentration of 0.583 mg/Kg and Indeno(1,2,3-cd) pyrene, detected at a maximum concentration of 1.540 mg/Kg. Figure 2 provides a map of SVOCs in soil.

Several metals were identified in all nine borings at varying depths from zero to 4 feet bgs. Metals detected in exceedance of Unrestricted Use SCOs included: Copper, detected at a maximum concentration of 58.900 mg/Kg, Nickel, detected at a maximum concentration of 52 mg/Kg, Mercury, detected at a maximum concentration of 0.688 mg/Kg, Trivalent Chromium, detected at a maximum

concentration of 46.400 mg/Kg, and Zinc, detected at a maximum concentration of 584 mg/Kg. Barium and Lead were detected in exceedance of Unrestricted Use SCOs and Restricted Residential SCOs at maximum concentrations of 908 mg/Kg and 446 mg/Kg, respectively. **Figure 3** provides a map of metals in soil.

The pesticide 4,4'-DDT, was detected in exceedance of USCOs in five samples, detected at a maximum concentration of 0.00901 mg/Kg. Alpha-chlordane was detected in one sample in exceedance of Unrestricted Use SCOs at a concentration of 0.243 mg/Kg. 4,4'-DDE and Dieldrin were also detected in one sample in exceedance of Unrestricted Use SCOs at concentrations of 0.00457 mg/Kg and 0.00729 mg/Kg, respectively. All of the pesticide exceedances are below Restricted Residential SCOs. **Figure 4** provides a map of pesticide exceedances in soil.

One soil sample was also analyzed for poly fluorinated alkyl substances (PFAS). Perfluorooctanesulfonic acid (PFOS) was detected in the 8 to 10 foot sample from SB-8 at a concentration of 0.00241 mg/Kg. **Figure 5** provides a map of PFAS in soil.

Soil vapor samples collected during the RI showed indicated petroleum-related VOCs and chlorinated VOCs were present in all soil vapor samples. Petroleum-related VOCs such as Benzene, Ethyl Benzene and Toluene were present at concentrations ranging from 1.09 μ g/m3 to 3.04 μ g/m3 in the soil vapor samples. Tetrachloroethene (PCE) was detected in all of the soil vapor samples at concentrations ranging from 1.400 μ g/m3 in SV-2 to 160 μ g/m3 in SV-3. Trichloroethene (TCE) was detected in all of the soil vapor samples at concentrations ranging from 0.210 μ g/m3 and 1.700 μ g/m3. Methylene Chloride

was detected in all soil vapor samples at a maximum concentration of 11 $\mu g/m3$. The chlorinated VOC, 1,1,1-trichloroethane was detected in all soil vapor samples at a maximum concentration of 4.500 $\mu g/m3$. The chlorinated VOC cis-1,2-dichloroethene was detected in all soil vapor samples at a maximum concentration of 0.820 $\mu g/m3$. The chlorinated VOC Vinyl Chloride was also detected in all soil vapor samples at a maximum concentration of 0.530 $\mu g/m3$. When compared to NYSDOH 2006 Guidance for Evaluating Soil Vapor Intrusion in the State of New York, concentrations of PCE may require monitoring or mitigation. **Figure 6** provides the historical VOC concentrations in soil vapor.

2.3 Environmental Setting

The Site is located in the southern central portion of Bronx, New York. The elevation of the Site is approximately 50 feet above mean sea level based on the USGS 7.5-Minute Topographic Map for the Flushing, New York Quadrangle (1995).

The vicinity of the Site is characterized by metamorphosed sequence of bedrock known as the Manhattan Prong of the Hartland Formation.

The Hartland Formation was formed during the late Cambrian to early Ordovician period and consists of undivided pelitic schist with gneiss and amphibolite. The formation is frequently crosscut by transverse and parallel faults. The area is overlain by Pleistocene aged glacial till deposits.

The water table near the Subject Property is typically found within weathered zones of bedrock. Depth to bedrock ranged from surface grade to approximately 10 feet below grade surface throughout the Site. Based on the surface

topography and the location of the Site relative to the Bronx River (located 0.11 miles away), it is estimated that the direction of perched groundwater flow in the area of the Site is to the east-southeast.

2.4 Objective & Project Goals

The objective of the RIWP is to set forth the details and protocols for the characterization of the environmental quality beneath the Site by further delineating the extent of SVOCs, metals and pesticides in soil; making another attempt to characterize groundwater quality; and further assessing extent of VOC impacts in soil vapor.

All the fieldwork will be performed in accordance with 6NYCRR Part 375-3.8, along with NYSDEC DER-10 and applicable NYSDOH Guidance for Evaluating Soil Vapor Intrusion.

3.0 INVESTIGATION SPECIFICATIONS

3.1 Introduction

The purpose of this section is to document the details and protocols intended to be utilized in the delineation of the contamination present on-site or emanating from adjacent properties, the determination of the site-specific groundwater flow direction and the general characterization of those portions of the Site that have yet not been investigated. To accomplish this, HydroTech will install and sample a series additional soil probes, monitoring wells and soil vapor probes utilizing direct-push technology. Select soil, groundwater and soil vapor samples will be analyzed via approved analytical methods, and all laboratory results will be evaluated and documented in a Remedial Investigation Report. All these activities will be implemented consistent with a NYSDEC BCP Citizen Participation Plan (CPP) and in accordance to a site-specific Health and Safety Plan (HASP) and a Community Air Monitoring Plan (CAMP). Contaminated soil and water generated during an investigation will be containerized in DOTapproved 55-gallon drums and will be subject to waste characterization sampling consistent with disposal facilities requirements. Appendix A provides a Sitespecific HASP. **Appendix B** provides a Site-specific CAMP.

Prior to the performance of the fieldwork, a public utility mark-out will be requested from the New York City-Long Island One-Call Center. All work will be coordinated with representatives of the NYSDEC.

3.2 Soil Borings

A total of twelve (12) soil borings designated SB-10 to SB-21 will be installed throughout the Site.

The purpose of these soil borings is to characterize whether a source area is present on-site or emanating from off-site and delineate the horizontal extent of organics and metals in soil and vertically from grade to bedrock.

Specifically, soil borings SB-10 and SB-11 will be installed in the northern portion of the Site to further investigate the presence of SVOCs and heavy metals in soil. SB-12 and SB-13 will be installed in the southwestern portion and SB-14 will be installed in the central portion of the Site. Soil borings SB-15 and SB-16 will be installed in the eastern portion of the Site. SB-17 will be installed in the southern portion and SB-19 will be installed in the southwestern portion. Finally, SB-20 and SB-21 will be installed along the area with a steep slope, which was deemed inaccessible for sampling during the previous sampling round. However, several alternatives are being discussed which will enable sampling in this area.

All soil probes at grade levels will be installed utilizing a Geoprobe[®] drilling rig fitted with Geoprobe[®] tooling and sampling equipment. **Figure 7** provides the proposed locations of the soil borings.

Soil sampling will comply with NYSDEC DER-10 3.5.2. Soil samples will be collected in all probes at 2-foot intervals utilizing a 4-foot or 5-foot long Macro Core sampler fitted with dedicated acetate liners. The Macro sampler allows for

the collection of discrete soil samples. Each sampler will be installed with 2½-inch diameter drill rods.

The borings will be extended to bedrock, which was determined to range between surface grade and 10 feet below Site grade surface. The soil samples will be placed in clean zip-lock storage bags and characterized in the field by a HydroTech geologist. The characterization will consist of field screening for evidence of organic vapors utilizing a Photoionization Detector (PID) with an 11.7eV bulb and soil classification.

Headspace analyses will be conducted on each soil sample by partially filling a zip lock bag and sealing it, thereby creating a void. This void is referred to as the sample headspace. To facilitate the detection of any hydrocarbons contained within the headspace, the container will be agitated for a period of thirty (30) seconds. The probe of the PID will then be placed within the headspace to measure the hydrocarbon concentrations present.

The soil classification will be based upon the Unified Soil Classification System (USCS). The USCS identifies common soil details such as grain size, shape, sorting and color. In addition, any visual or olfactory evidence of hydrocarbons will be identified. Soil probe logs will be generated based upon the soil characterization, along with the PID field screening. **Appendix C** provides a sample boring log.

Two (2) soil samples will be collected for lab analysis from each of the ten soil probes and will consist of the shallow sample located from the 2-foot interval below surface grade and from the 2-foot interval just above bedrock. A third

sample will be collected if it exhibits a considerable level of hydrocarbons based upon the field screening results. A third sample will also be collected from the historic fill layer, if fill material was not intercepted in any of the prior two samples.

All soil samples will be containerized in laboratory supplied soil jars and appropriately labeled.

Table 1 - Summary of Proposed Soil Sampling Locations and Analyses

Soil Probe (SP)	Location	Soil Characterization Depth	Analytical Methods
SB-10	Northern portion of the Site	* Sample at the 2-	
SB-11	Northern portion of the Site	foot interval below surface	* TCL VOCs via EPA Method 8260
SB-12	Southwestern portion of the Site	grade *Sample at the 2-	* TCL SVOCs via EPA Method 8270
SB-13	Southwestern portion of the Site	foot interval just above bedrock	* Pesticides via EPA
SB-14	Central portion of the Site	* Sample that	Method 8081
SB-15	Eastern portion of the Site	_	* Herbicides via EPA Method 8151
SB-16	Eastern portion of the Site	above bedrock * Sample from	* Polychlorinated biphenyls via EPA Method 8082
SB-17	Southeastern portion of the Site.	historic fill, which is not	112011001 0002

SB-18	Southern portion of the Site	intercepted in above samples	* TAL Metals via EPA Method 6010 & EPA
SB-19	Southeastern portion of the Site		Method 7471 for Mercury
SB-20	Northeastern portion along area with steep slope		Emerging Contaminants: - 1,4-Dioxine via Method 8270
SB-21	Eastern portion along area with steep slope		- 21 target Perfluorooctanoic acid (PFOA) via Method 537

3.3 Groundwater Monitoring Wells

Due to the fact that no water quality samples could be collected during the previous investigatory work, new attempts should be made to install groundwater monitoring wells and to investigate groundwater (or perched water) quality. Therefore, a total of six (6) monitoring wells designated MW-1 to MW-6 are planned to be installed during the investigation as shown on **Figure 7** – Proposed Sampling Plan. The monitoring wells are intended to determine the current water quality at the Site. Monitoring wells MW-1 through MW-6 will be installed at the same locations of soil probes SB-10, SB-12, SB-18, SB-17, SB-15 and SB-20, respectively.

The monitoring wells will be installed utilizing similar technology to the soil probes (i.e. direct push). All monitoring wells will be constructed of 2-inch diameter PVC. The casing of each well will be appropriately labeled inside the manhole cover by attaching a water-resistant tag listing the well identification

number. **Appendix D** provides a sample groundwater monitoring well construction diagram.

Once installed, the monitoring wells will then be monitored and gauged for separate phase product. The monitoring will be performed utilizing a Solinst[®] 122 Oil/Water Interface Probe (Interface Probe). The Interface Probe can measure depths to water to 0.01 inch. The static depth to water will be measured in each well from the northern portion of the top of casing.

Following the well monitoring, the casing elevation of each well will be surveyed by a land surveyor licensed to practice in the State of New York. The determination of the casing elevation will allow for the calculation of the groundwater elevation beneath the site, which therefore allows for the determination of the groundwater flow direction. The groundwater elevations will then be imported into a computer-contouring program to determine the site-specific groundwater flow direction.

The monitoring wells will be purged and sampled in accordance to the USEPA's Region 1 Low-Stress (Low Flow) Purging and Sampling Procedure for the Collection of Groundwater Samples from Monitoring Wells (EQASOP #GW4, Rev. September 19, 2017) and following the stabilization of water quality indicator parameters. Sampling of groundwater will occur following the stabilization of aquifer parameters including pH, dissolved Oxygen, redox potential or ORP, temperature, specific conductance and turbidity within specified confidence limits in the Quality Assurance Project Plan (QAPP) presented in **Appendix E** If it is determined that there is not enough water in the well to perform purging, then a grab sample will be collected for analysis.

As per the USEPA's Low Stress/Flow Groundwater Sampling Protocol, static depth to water will also be gauged during the purging and sampling exercise.

Each groundwater sample will then be placed into laboratory supplied containers and appropriately labeled.

Table 2 - Summary of Proposed Groundwater Monitoring Well Sampling Locations and Analyses

Monitoring Well (MW)	Location	Analysis
MW-1	Sita	* TCL VOCs via EPA Method 8260 * TCL SVOCs via EPA Method 8270
MW-2	Southwestern portion of the Site	* Pesticides via EPA Method 8081 * Herbicides via EPA Method 8151 * Polychlorinated biphenyls via
MW-3	Southern portion of the Site	EPA Method 8082 * TAL Metals via EPA Method 6010 & EPA Method 7471 for
MW-4	Southeastern portion of the Site	- 1,4-dioxane via EPA
MW-5	Northeastern portion in the Site	Method 8270D SIM and

MW-6 Eastern po		- 21 target Perfluorooctanoic		
	Eastern portion of the Site	acid (PFOA) via Modified		
		EPA Method 537m		

3.4 Soil Vapor Sampling

Seven (7) soil vapor sampling points, designated SV-7 through SV-12 will be installed at the Site in accordance with the New York State Department of Health (NYSDOH) Guidance for Evaluating Soil Vapor Intrusion in the State of New York (October 2006). Two (2) outdoor air samples, designated as OA-1 and OA-2 will also be collected. Each sample will be collected according to the upwind and the downwind direction at the entire Site. The purpose of the soil vapor sampling to assess the level of the required soil vapor mitigation at the Site by further delineating soil vapor impacts on-site and determine any potential soil vapor impact emanating from adjacent properties.

Soil vapor point SV-7 will be installed in the northern portion near the sidewalk, SV-8 will be installed in the southwestern corner of the Site, SV-9 will be installed in the central portion, SV-10 will be installed near the southern site boundary, SV-11 will be installed in the eastern portion, SV-12 will be installed in the northeastern portion, and SV-13 will be installed in the eastern of the Site. These samples location have been selected so as to investigate areas of the Site that have not previously been investigated with regard to soil vapor quality. Previous **Figure 7** provides the location of soil vapor sampling points.

The soil vapor sampling points will be installed utilizing similar technology to the soil probes (i.e. direct push). Each soil vapor sampling point will consist of a stainless-steel screen or implant fitted with inert tubing (e.g., polyethylene) of ¼ inch diameter and of laboratory quality to the surface. The soil vapor implant will be installed in the subsurface soil, at approximately 1 to 2 feet above bedrock.

Porous inert backfill material (e.g. glass beads) will be used to create a sampling zone around the stainless-steel screen or implant. Soil vapor points will then be sealed above the sampling zone with a bentonite slurry to prevent outdoor air infiltration and the remainder of the borehole will be backfilled with clean material. The soil vapor probes will be finished to grade with a concrete at surface.

Soil vapor samples from each soil vapor probe will be collected utilizing 6 liter pre-cleaned, passivated, evacuated whole air Summa® Canister. A 60-cm³ plastic syringe will be used to purge approximately 1 to 3 implant volumes (i.e. the volume of the sample probe and tube) prior to collecting the soil vapor samples. Each air sampling canister will then be connected to a flow control valve set to collect the 6-L sample over a period of 8 hours at a rate of less than 0.2 liter per minute. In order to ensure the integrity of the borehole seal and to verify that ambient air is not inadvertently drawn into the sample, a tracer gas, such as Helium, will be applied to enrich the atmosphere in the immediate vicinity of the sampling location. A portable monitoring device MGD-2002 Helium-Hydrogen Lead Detector; Model 83-219, will be utilized to analyze a real time sample of soil vapor from each soil vapor sampling point for the tracer prior to purging and after sampling. Plastic sheeting will be used to keep the tracer gas in contact with the soil vapor point during the sampling.

Table 3 - Summary of Proposed Soil Vapor Sampling Locations and Analyses

Soil Vapor Samples (SV)	Location	Analysis	
SV-7	Northern portion near the		
	sidewalk at the Site		
SV-8	Southwestern corner of the Site		
SV-9	Central portion of the Site	VOCs and via EPA	
SV-10	Southern Site boundary	Method TO-15	
SV-11	Eastern portion of the Site	Wiethod 10 15	
SV-12	Northeastern portion of the Site		
SV-13	Eastern portion of the Site along steep slope		

3.5 Field Management of Investigation Derived Waste

Soil and Groundwater Sampling

- Soil cuttings generated during soil probe installation and sampling will be placed into 55-gallon drum(s) and properly disposed of.
- Fluids generated during groundwater sampling and equipment decontamination will be contained in the 55-gallons drums and properly disposed of as hazardous waste.
- Fine grade sand will be applied immediately around the boreholes to
 prevent any runoff of storm water from discharging unknown surface
 contaminants into the subsurface soil and groundwater. The sand will be
 disposed of into 55-gallons drum(s) along the soil cuttings.

- The 55-gallon drum containing IDW will be temporarily staged in a secure area on-site at grade level and beneath the unfinished building until waste characterization sampling is complete and arrangements with permitted disposal facility are finalized for.
- All boreholes will be back filled with fine grade sand and properly sealed in surface with a layer of slurry and native shallow dirt.

3.6 Laboratory Analytical Methods

As indicated in **Table 1** and **Table 2** the soil and groundwater samples will be analyzed for volatile organic compounds (VOCs) via EPA Method 8260, semivolatile organic compounds (SVOCs) via EPA Method 8270, Pesticides via EPA Method 8081, Herbicides via EPA Method 8151, Polychlorinated biphenyls via EPA Method 8082 and TAL Metals via EPA Method 6010 and EPA Method 7471 for Mercury. Groundwater sample analyses for TAL Metals will be performed for both filtered and unfiltered samples. Groundwater samples will also be analyzed for Emerging Contaminants, i.e. 1,4-Dioxine via EPA Method 8270D SIM and the 21 target Perfluorooctanoic acid (PFAS) compounds via Modified EPA Method 537. If water supply in the wells is limited, sample analysis will depend on the volume of water that could be sampled. VOC analysis will be performed, at a minimum. As indicated in **Table 3** soil vapor samples will be analyzed for VOCs via EPA Method TO-15.

3.7 Quality Assurance/Quality Control

A HydroTech Quality Assurance Officer (QAO) (Paul Matli) will adopt a Quality Assurance Project Plan (QAPP) during the collection of soil, groundwater and soil vapor samples in order to ensure that proper procedures are performed and subsequently followed during sample collection and analysis. The QAPP for this investigation is provided in **Appendix E**.

4.0 REPORT OF FINDINGS

A Remedial Investigation Report (RIR) will be prepared following the completion of the fieldwork and the laboratory analyses in accordance with DER-10 Section 3.14. This report will be certified by a QEP as per DER-10 Table 1.5 and will contain the findings and conclusions of the investigation and will include appropriate maps and diagrams, tabulations of all analytical data, written narratives, boring logs and well construction diagrams, well purging and sampling logs, and appendices.

The soil quality results will be compared to the 6 NYCRR Part 375 Unrestricted Residential Use and Restricted Residential Use. The groundwater quality results will be compared to the AWQS documented in NYSDEC's Technical and Operational Guidance Series (TOGS) 1.1.1. All soil samples that exceed their respective soil cleanup objectives (SCOs) and groundwater samples that exceed the Ambient Water Quality Standards (AWQS) will be highlighted in tables and shown on spider diagrams. The RIR will include the Data Usability Summary Report. Based on the results of this phase of remedial investigation, further delineation of the groundwater and soil vapor contamination may be required.

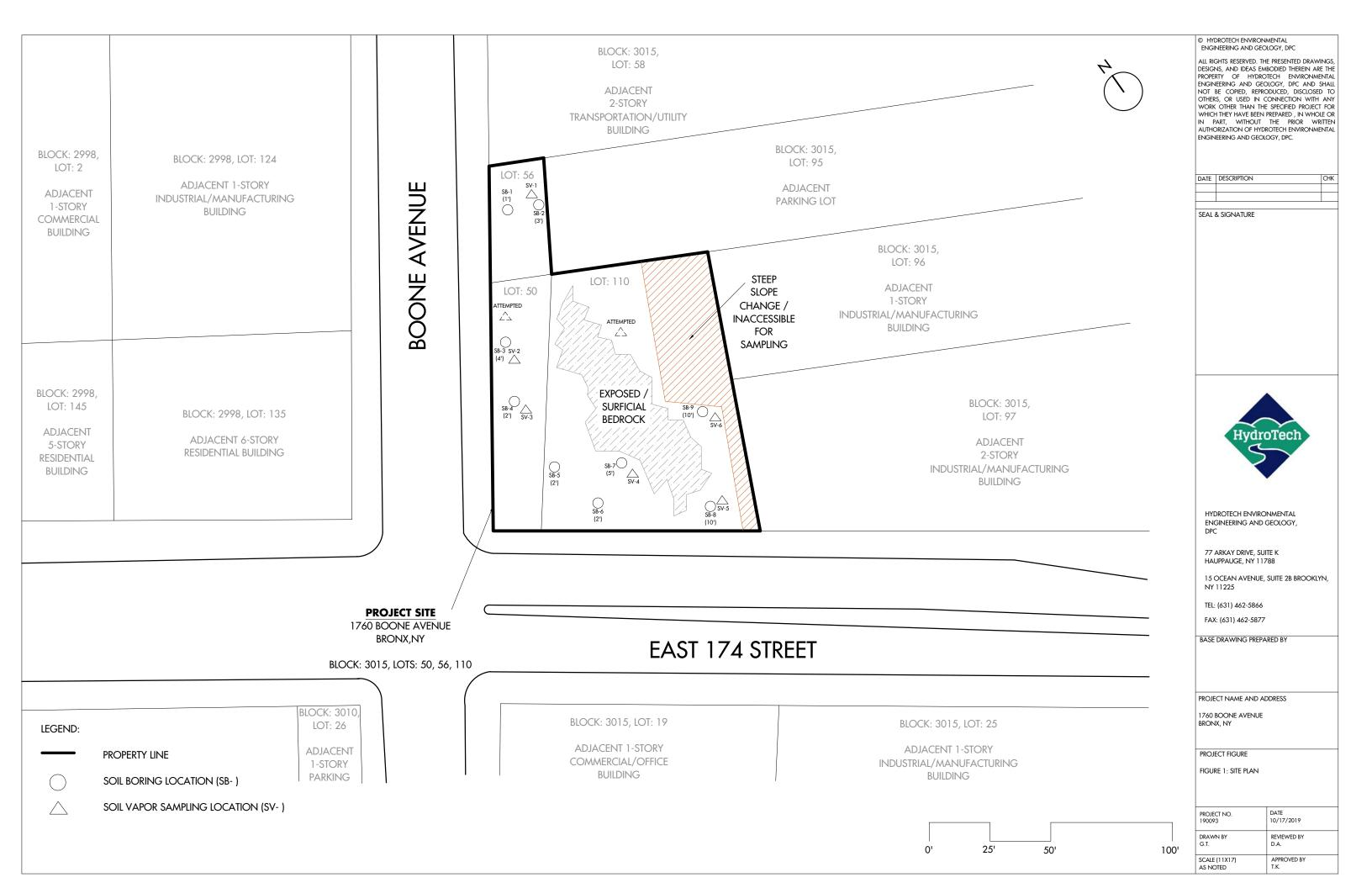
All data will also be submitted electronically to NYSDEC through the Environmental Information Management System, using the standardized electronic data deliverable (EDD) format.

4.1 ANTICIPATED PROJECT SCHEDULE

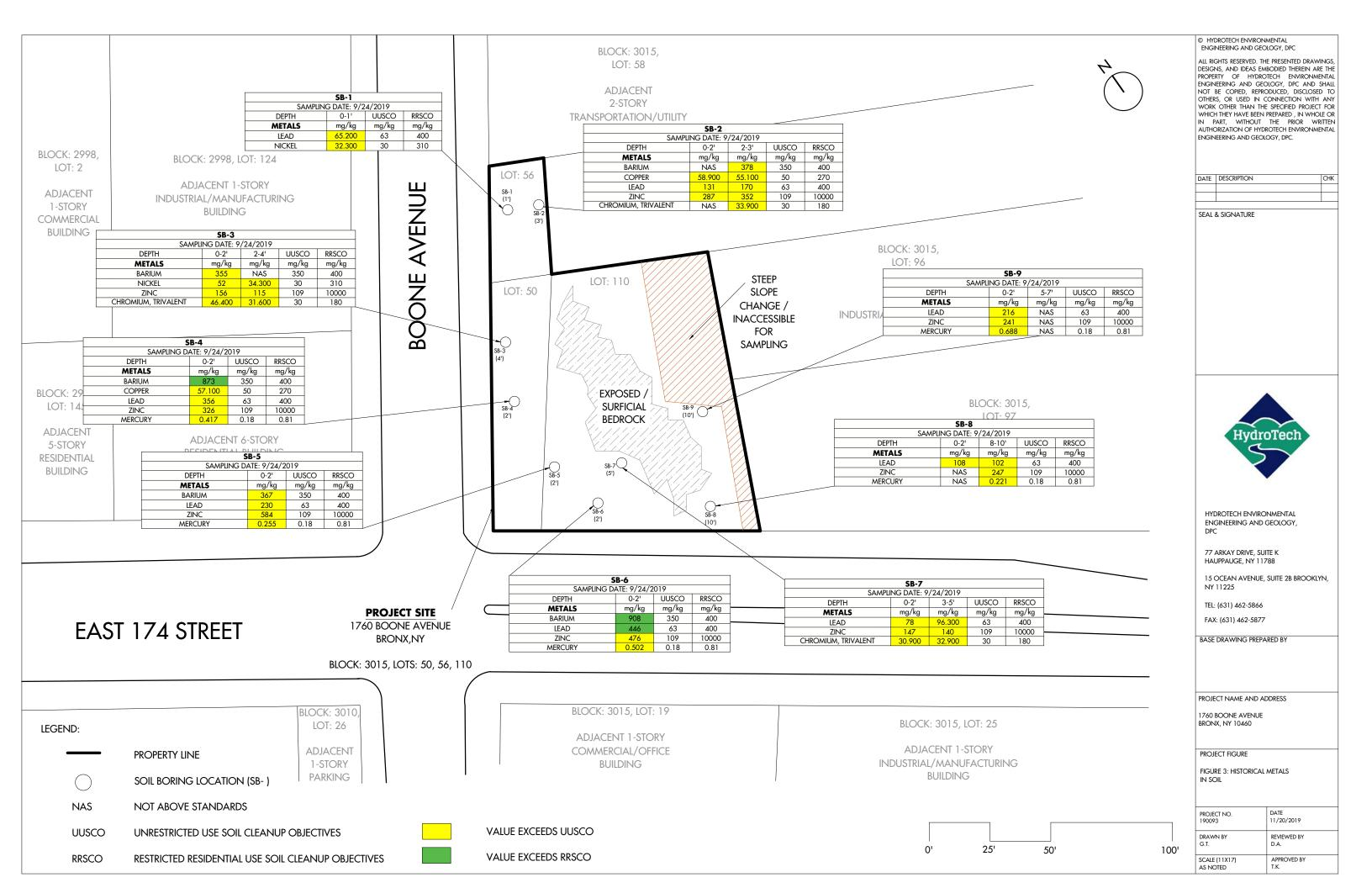
The table below provides a tentative schedule for the performance of the remedial investigation and other major tasks leading to the date of issuance of a Certificate of Complete (COC). This schedule is tentative based upon the approvals of documents by the NYSDEC.

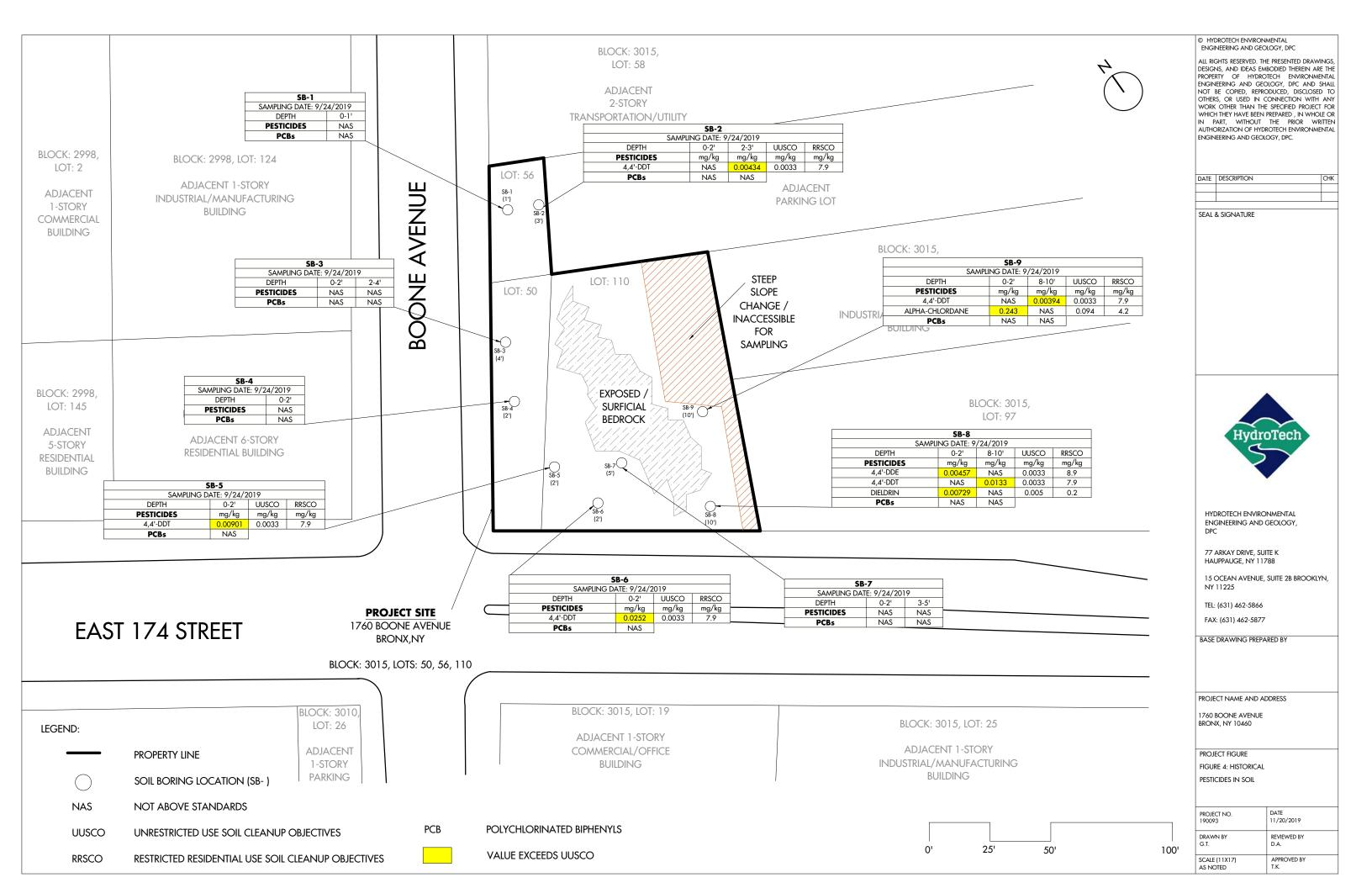
Schedule Milestone	Anticipated Date
Brownfield Cleanup Agreement Signed	March 2020
Submit Citizen Participation Plan (CPP)	March 2020
Approval of RIWP	March/April 2020
Implementation RIWP	March/April 2020
Submit RIR/RAWP	April/May 2020
Fact Sheet Announcing 45-day Public Comment Period for RAWP	June 2020
NYSDEC RAWP Approval/Issuance of Decision Document	July/August 2020
Begin Implementation of Remedial Action	July/August 2020
Submittal of FER and SMP	October/November 2020
Issuance of COC	December 2020

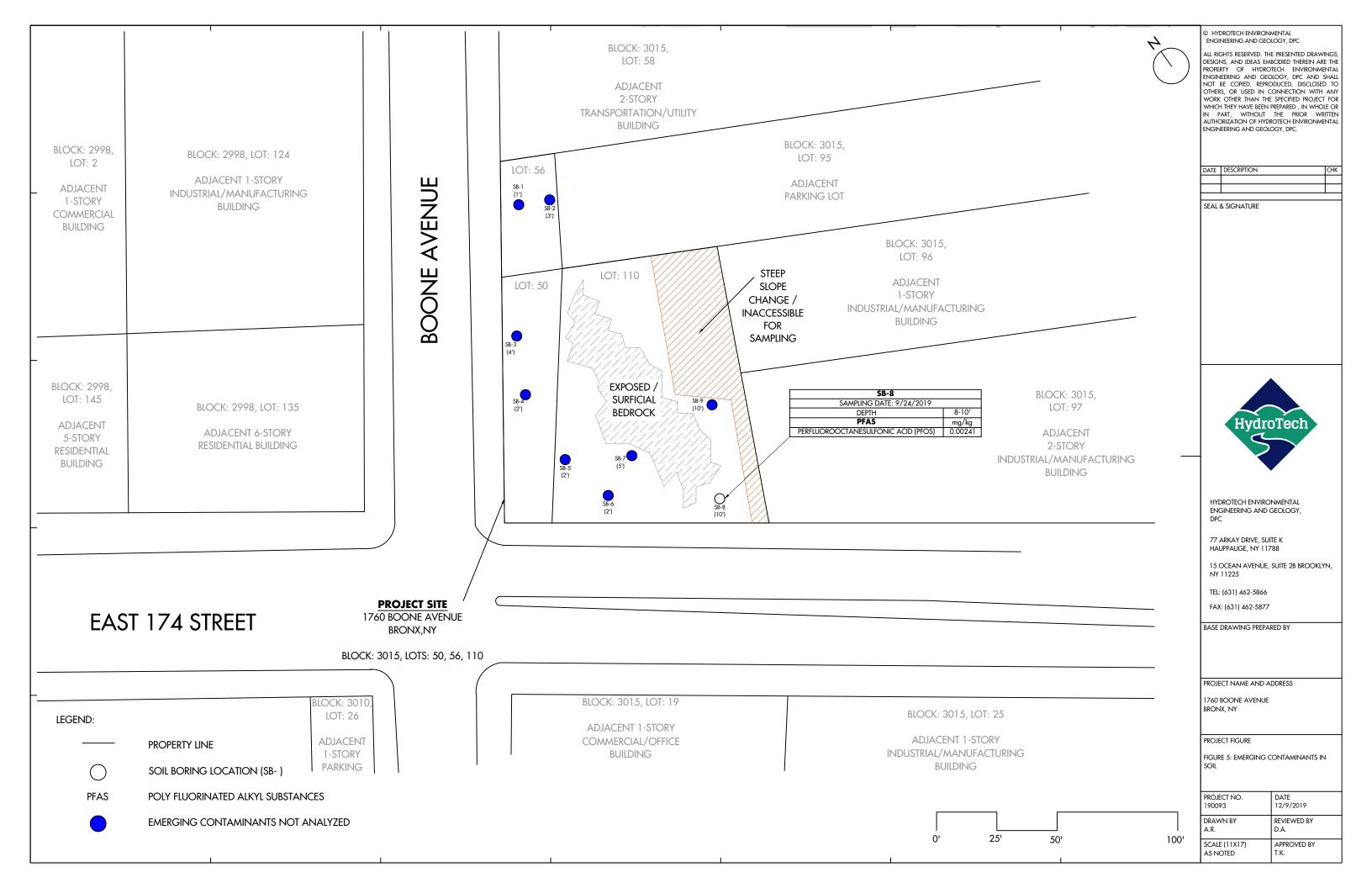
Figures

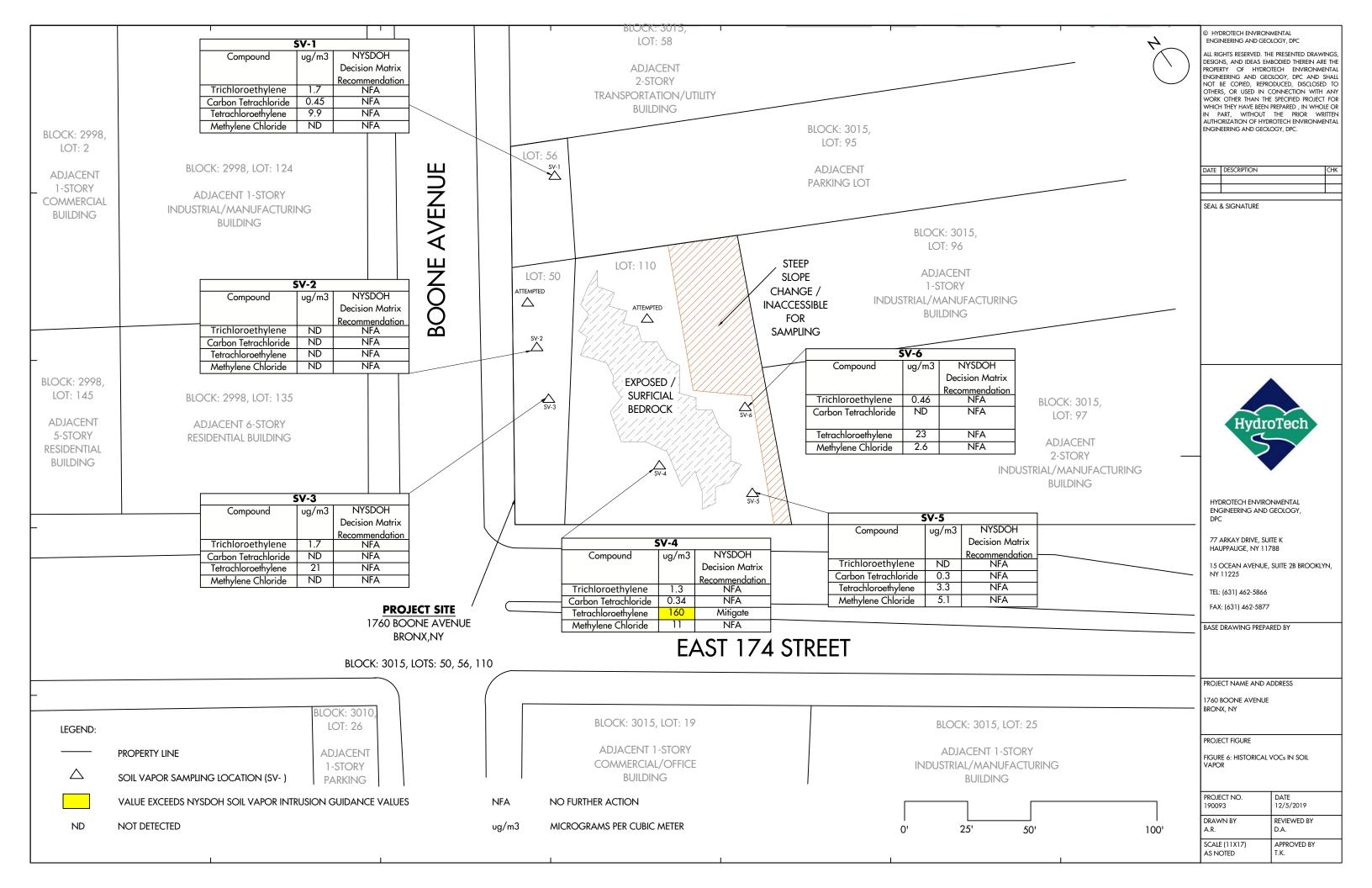


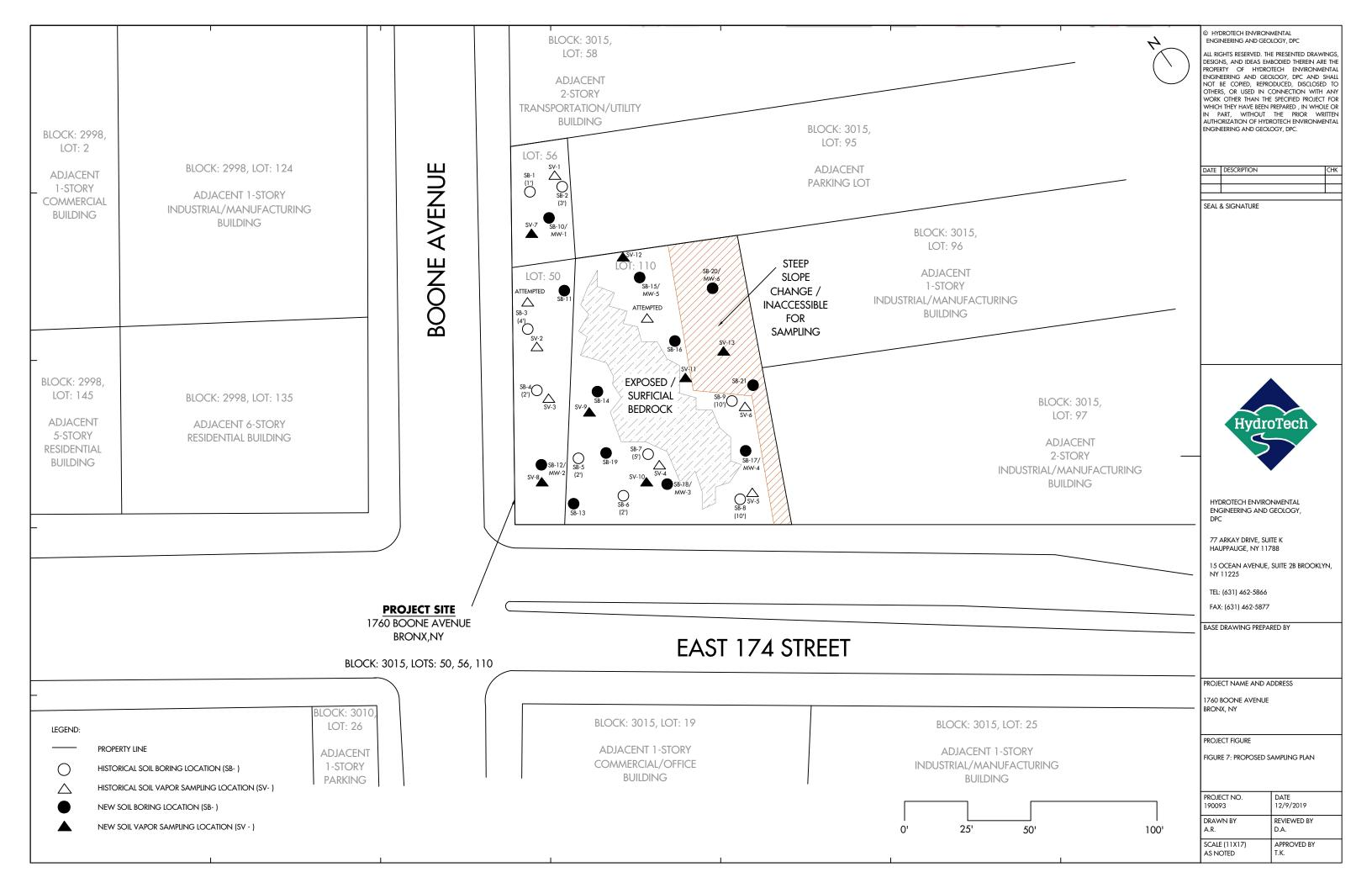












Tables

Table 1: Sampling & Analytical Method Requirements - Soil Samples

(4)		Minimum		Sample	Analytical	Lab Reporting	Technical
Soil Matrix ⁽¹⁾	Parameters	Sample Volume	Sample Container	Preservation	Method	Limit	Holding Time
Sample ID							
	TCL VOCs	120 ml + 2 OZ	2 oz. clear wide-mouth glass with Teflon lined septum + 40 ml methanol vial with Teflon lined cap + 40 ml DI water vial with Teflon lined cap + 40 ml unpreserved vial with Teflon lined cap	Cool to 4 °C ⁽²⁾	EPA Method 8260	Compound Specific (0.001-0.05 mg/Kg)	14 days
	TCL SVOCs	8 OZ	8 oz. clear wide-mouth glass with Teflon lined septum	Cool to 4 °C	EPA Method 8270	Compound Specific (0.065-0.250 mg/Kg)	14 days
	TAL Metals	8 OZ	8 oz. clear wide-mouth glass with Teflon lined septum	Cool to 4 °C	EPA Method 6010/EPA 7470 for Mercury	Compound Specific (0.05-10 mg/Kg)	6 months/ Chromium Hexavalent 24 hours/Mercury 28 days
SB-10 to SB-21 & Matrix Spike / Matrix	Herbicides/ Pesticides	8 OZ	8 oz. clear wide-mouth glass with Teflon lined septum	Cool to 4 °C	EPA Methods 8082/8151	Compound Specific (0.005-0.02 mg/Kg)	14 days
Spike Duplicate	PCBs	8 OZ	8 oz. clear wide-mouth glass with Teflon lined septum	Cool to 4 °C	EPA Method 8081	Compound Specific (0.025 mg/Kg)	14 days
	1,4 Dioxine	500 mL	4 oz. clear glass	Cool 4°C	EPA Method 8270	0.1 mg/Kg	14 days
	21 Target PFOAs	5g	40 ml VOC vial + Bisulfate	Cool 4°C	EPA Method 537	0.001 mg/Kg	14 days
	TCL VOCs	120 ml	40 ml VOC vial with Teflon lined cap	1:1 HCL to pH<2 Cool to 4 °C	EPA Method 8260	Compound Specific (0.2-10 µg/L)	14 days
	TCL SVOCs	1 liter	Amber glass with Teflon lined cap	Cool to 4 °C	EPA Method 8270	Compound Specific (2-20 μg/L)	7 days
Field Blank	TAL Metals	500 ml	500 ml Poly cup with Teflon lined cap	HNO3 to pH<2 Cool to 4 °C	EPA Method 6010/EPA 7470 for Mercury	Compound Specific (2-20 µg/L)	6 months/ Chromium Hexavalent 24 hours/Mercury 28 days
	Herbicides/ Pesticides	1 liter	Amber glass with Teflon lined cap	Cool to 4 °C	EPA Methods 8082/8151	Compound Specific (0.01-0.1 µg/L)	7 days
	PCBs	1 liter	Amber glass with Teflon lined cap	Cool to 4 °C	EPA Method 8081	Compound Specific (0.05 μg/L)	7 days
	1,4 Dioxine	1 liter	Amber glass with Teflon lined cap	Cool to 4 °C	EPA Method 8270D SIM	Compound Specific (≤0.35 μg/L)	7 days
	21 Target PFOAs	500	500 ml ml HDPE or polypropylene	Cool to 4 °C	Modified EPA Method 537m	Compound Specific (≤2 ng/L)	14 days
Trip Blank	TCL VOCs	80 ml	40 ml VOC vial with Teflon lined cap	1:1 HCL to pH<2 Cool to 4 °C	EPA Method 8260	Compound Specific (0.2-10 µg/L)	14 days

 $^{^{(\!1\!)}}$ Analytical Services Protocols (ASP) Deliverables Package Category B.

^{(2)...}If samples are not delivered to the lab with 48 hours after collection, the 40 ml DI Water vials should be preserved in a frozen condition following sampling

Table 2: Sampling & Analytical Method Requirements - Groundwater Samples

Groundwater Matrix ⁽¹⁾	Parameters	Minimum Sample Volume	Sample Container	Sample Preservation	Analytical Method	Lab Reporting Limit	Technical Holding Time
Sample ID							
	TCL VOCs	120 ml	40 ml VOC vial with Teflon lined cap	1:1 HCL to pH<2 Cool to 4 °C	EPA Method 8260	Compound Specific (0.2-10 µg/L)	14 days
	TCL SVOCs	1 liter	Amber glass with Teflon lined cap	Cool to 4 °C	EPA Method 8270	Compound Specific (2-20 μg/L)	7 days
MW-1 to MW-6	TAL Metals	500 ml	500 ml Poly cup with Teflon lined cap	HNO3 to pH<2 Cool to 4 °C	EPA Method 6010/EPA 7470 for Mercury	Compound Specific (2-20 µg/L)	6 months/ Chromium Hexavalent 24 hours/Mercury 28 days
Matrix Spike /Matrix Spike Duplicate	Herbicides/ Pesticides	1 liter	Amber glass with Teflon lined cap	Cool to 4 °C	EPA Methods 8082/8151	Compound Specific (0.01-0.1 µg/L)	7 days
& & Field Blank	PCBs	1 liter	Amber glass with Teflon lined cap	Cool to 4 °C	EPA Method 8081	Compound Specific (0.05 μg/L)	7 days
	1,4 Dioxine	1 liter	Amber glass with	Cool to 4 °C	EPA Method 8270D SIM	Compound Specific (≤0.28 μg/L)	7 days
	Perfluorooctanoic acid (PFOA) and other perfluorinated	500	500 ml ml HDPE or polypropylene	Cool to 4 °C	Modified EPA Method 537m	Compound Specific (≤2 ng/L)	14 days
Trip Blank	TCL VOCs	80 ml	40 ml VOC vial with Teflon lined cap	1:1 HCL to pH<2 Cool to 4 °C	EPA Method 8260	Compound Specific (0.5-20 µg/L)	14 days

 $^{^{((1)}....}$ Analytical Services Protocols (ASP) Deliverables Package Category B.

Table 3: Sampling & Analytical Method Requirements - Vapor/Air Samples

Vapor/Air Matrix Sample ID	Parameters	No. of Samples	Minimum Sample Volume	Sample Container	Sample Preservation	Analytical Method	Lab Reporting Limit	Technical Holding Time
SV-7 - SV -13	VOCS	6	6 L	Summa® Canister	NA	TO + 15	Compound Specific (1-20 μg/m³)	30 days
Outdoor Air (OA-1 and OA-2)	VOCs	2	6 L	Summa [®] Canister	NA	TO + 15	Compound Specific (1-20 μg/m³)	30 days

Appendices

Appendix A HASP

HEALTH & SAFETY PLAN

1760 Boone Avenue, Bronx Block 3015, Lot 50, 56 & 110

Table of Contents

1.0 Introduction	2
2.0 Health and Safety Staff	3
3.0 Chemical & Waste Description/Characterization	
4.0 Hazard Assessment	
5.0 Training	13
6.0 Medical Surveillance	15
7.0 Site Control, PPE & Communications	
8.0 Air Monitoring Plan	19
9.0 Safety Considerations	22
10.0 Decontamination and Disposal Procedures	25
11.0 Emergency Plan	27
12.0 Logs, Reports and Record Keeping	
13.0 Sanitation	

Figures

1. Directions to Hospital

Attachments

- A. Material Safety Data Sheets
 B. Accident/Incident Reporting Log

1.0 Introduction

The HASP has been prepared in conformance with applicable regulations, safe work practices and the project's requirements. It addresses those activities associated with the installation and sampling of soil probes, monitoring wells and soil vapor sampling points. The Project Manager (PM), Site Safety Officer (SSO) and HydroTech field staff will implement the Plan during site work. Compliance with this HASP is required of all persons and third parties who perform fieldwork for this project. Assistance in implementing this HASP can be obtained from the HydroTech's SSO. The content of this HASP may change or undergo revision based upon additional information that is made available to health and safety personnel, monitoring results or changes in the technical scope of work. Any changes proposed must be reviewed by the SSO.

SCOPE OF WORK

The Scope of Work activities will include the following:

- Installation of soil probes, monitoring wells and soil vapor sampling points
- Characterization and collection of soil, soil vapor& groundwater samples

EMERGENCY NUMBERS

Contact	<u>Phone Number</u>
Montefiore Medical Center	718-920-4321
New York City EMS	911
NYPD	911
NYFD	911
National Response Center	800-424-8802
Poison Information Center	800-562-8816
Chemtree	800-424-9555

PROJECT MANAGEMENT/HEALTH AND SAFETY PERSONNEL

<u>Title</u>	Contact	Phone Number	Cell Phone
Geologist	Dorina Aliu	718-636-0800	631-457-0032
Site Safety Officer	Dorina Aliu	718-636-0800	631-457-0032
Project Manager	Dorina Aliu	718-636-0800	631-457-0032

DIRECTIONS TO INTERFAITH MEDICAL CENTER

Head southwest on Boone Avenue toward E 174th Street and make a right at the 1st cross street onto E 174th Street, make the next right onto Hoe Avenue. The destination will be on the right ride. **Figure 1** include the map showing the direction to the closest hospital with emergency room(s).

2.0 Health and Safety Staff

This section briefly describes the personnel and their health and safety responsibilities for the:

PROJECT Geologist- Dorina Aliu

- Has the overall responsibility for the health and safety of site personnel
- Ensures that adequate resources are provided to the field health and safety staff to carry out their responsibilities as outlined below.
- Ensures that fieldwork is scheduled with adequate personnel and equipment resources to complete the job safely.
- Ensures that adequate telephone communication between field crews and emergency response personnel
 is maintained.
- Ensures that field site personnel are adequately trained and qualified to work at the Site.

SITE SAFETY OFFICER - Dorina Aliu

- Directs and coordinates health and safety monitoring activities.
- Ensures that field teams utilize proper personal protective equipment (PPE).
- Conducts initial onsite, specific training prior to personnel and/or subcontractors proceeding to work.
- Conducts and documents periodic safety briefings; ensures that field team members comply with this HASP
- Completes and maintains Accident/Incident Report Forms.
- Notifies HydroTech corporate administration of all accidents/incidents.
- Determines upgrade or downgrade of PPE based on site conditions and/or downgrade of PPE based on site conditions and/or real-time monitoring results.
- Ensures that monitoring instruments are calibrated daily or as determined by manufactured suggested instructions.
- Maintains health and safety field log books.
- Develops and ensures implementation of the HASP.
- Approves revised or new safety protocols for field operations.
- Coordinates revisions of this HASP with field personnel and the SSO Division Contracting Officer.
- Responsible for the development of new company safety protocols and procedures and resolution of any
 outstanding safety issues which may arise during the conduction of site work.
- Reviews personnel and subcontractors current and up-to-date medical examination and acceptability of health and safety training.

FIELD PERSONNEL AND SUBCONTRACTORS (IF ANY)

- Reports any unsafe or potentially hazardous conditions to the SSO.
- Maintains knowledge of the information, instructions and emergency response actions contained in this HASP.
- Comply with rules, regulations and procedures as set forth in this HASP and any revisions that are instituted.
- Prevents admittance to work sites by unauthorized personnel.

3.0 Chemical & Waste Description/Characterization

The following suspect chemicals are likely to be identified during the soil and groundwater sampling at the Site:

- Volatile Organic Compounds
- Semi Volatile Organic Compounds
- Metals
- Polychlorinated Biphenyls (PCBs)
- Pesticides

Attachment A contains information regarding assessing health risks from chemicals of concern, which are suspected to be identified at the Site.

The following information references are presented in order to identify the properties and hazards of the materials that may/will be encountered at the Site.

- Dangerous Properties of Industrial Materials Sax
- Chemical Hazards of the Workplace Proctor/Hughes
- Condensed Chemical Dictionary Hawley
- Rapid Guide to Hazardous Chemical in the Workplace Lewis 1990.
- NIOSH Guide to Chemical Hazards 1990
- ACGIH TLV Values and Biological Exposure Indices 1991-1992

4.0 Hazard Assessment

The potential hazards associated with planned site activities include chemical, physical and biological hazards. This section discusses those hazards that are anticipated to be encountered during the activities listed in the scope of work.

The potential to encounter chemical hazards is dependent upon the work activity performed (invasive or non-invasive), the duration and location of the work activity. Such hazards could include inhalation or skin contact with chemicals that could cause: dermatitis, skin burn, being overcome by vapors or asphyxiation. In addition, the handling of contaminated materials and chemicals could result in fire and/or explosion.

The potential to encounter physical hazards during site work includes: heat stress, exposure to excessive noise, loss of limbs, being crushed, head injuries, cuts and bruises and other physical hazards due to motor vehicle operation, heavy equipment and power tools.

CHEMICAL HAZARDS

The potential for personnel and subcontractors to come in contact with chemical hazards may occur during the following tasks:

• Installation of soil probes, monitoring well and soil vapor sampling points

Exposure Pathways

Exposure to these compounds during ongoing activities may occur through inhalation of contaminated dust particles, inhalation of volatile (VOC) and semi-volatile (SVOC) vapor fume compounds, by way of dermal absorption, and accidental ingestion of the contaminant by either direct or indirect cross contamination activities (eating, smoking, poor hygiene). Indirectly, inhalation of contaminated dust particles (metals, silica, VOCs, SVOCs) can occur during adverse weather conditions (high or changing wind directions) or during operations that may generate airborne dust such as excavation, and sampling activities. Dust control measures such as applying water to roadways and work sites will be implemented, where visible dust is generated from non-contaminated and contaminated soils. Where dust control measures are not feasible or effective, respiratory protection will be used.

Additional Precautions

Dermal absorption or skin contact with chemical compounds is possible during invasive activities at the Site, including removal of product, excavation of tanks, and handling of contaminated soils. The use of PPE in accordance with Section 9.2 and strict adherence to proper decontamination procedures should significantly reduce the risk of skin contact.

The potential for accidental ingestion of potentially hazardous chemicals is expected to be remote, when good hygiene practices are used.

PHYSICAL HAZARDS

A variety of physical hazards may be present during Site activities. These hazards are similar to those associated with any construction type project. These physical hazards are due to motor vehicles, and heavy equipment operation, the use of improper use of power and hand tools, misuse of pressurized cylinders, walking on objects, tripping over objects, working on surfaces which have the potential to promote falling, mishandling and improper storage of solid and hazardous materials, skin burns, crushing of fingers, toes, limbs, hit on the head by falling objects or hit one's head due to not seeing the object of concern, temporary loss of one's hearing and/or eyesight. Theses hazards are not unique and are generally familiarly to most hazardous waste site workers at construction sites. Additional task specific safety requirements will be covered during safety briefings.

Noise

Noise is a potential hazard associated with operation of heavy equipment, power tools, pumps and generators. High noise operators will be evaluated at the discretion of the SSO. Employees with an 8-hour time weighted average exposure exceeding 85 decibels (db) will be included in the hearing conservation program in accordance with 29 CFR 1910.85.

It is mandated that employees working around heavy equipment or using power tools that dispense noise levels exceeding 95 db are to wear hearing protection that shall consist of earplugs and earphones. This is particularly relevant as the jet engines of modern airplanes can give sound level readings of greater than 110 db.

Heat/Cold Stress

Extremes in temperature and the effects of hard work in impervious clothing can result in heat stress and/or hypothermia. The human body is designed to function at a certain internal temperature. When metabolism or external sources (fire, hot summer day, winter weather, etc.) cause the body temperature to rise or fall excessively, the body seeks to protect itself by triggering cooling/warming mechanisms. Profuse sweating is an example of a cooling mechanism, while uncontrollable shivering is an example of a warming mechanism. The SSO monitor the temperature to determine potential adverse effects the weather can cause on site personnel.

Protective clothing worn to guard against chemical contact effectively stops the evaporation of perspiration. Thus the use of protective clothing increases heat stress problems. Cold stress can easily occur in winter with sub-freezing ambient temperatures. Workers in protective garments may heat-up and sweat, only to rapidly cool once out of the tank and the PPE. The major disorders due to heat stress are heat cramps, heat exhaustion and heat stroke.

HEAT CRAMPS are painful spasms that occur in the skeletal muscles of workers who sweat profusely in the heat and drink large quantities of water, but fail to replace the body's lost salts or electrolytes. Drinking water while continuing to lose salt tends to dilute the body's extra cellular fluids. Soon water seeps by osmosis into active muscles and causes pain. Muscles fatigued from work as usually most susceptible to cramps.

HEAT EXHAUSTION is characterized by extreme weakness or fatigue, dizziness, nausea, and headache. In serious cases, a person may vomit or lose consciousness. The skin is clammy and moist, complexion pale or flushed, and body temperature normal or slightly higher than normal. Treatment is rest in a cool place and replacement of body water lost by perspiration. Mild cases may recover spontaneously with this treatment; severe cases may require care for several days. There are no permanent effects.

HEAT STROKE is a very serious condition caused by the breakdown of the body's heat regulating mechanisms. The skin is very dry and hot with red mottled or bluish appearance. Unconsciousness, mental confusion or convulsions may occur. Without quick and adequate treatment, the result can be death or permanent brain damage. Get medical assistance quickly! As first aid treatment, the person should be moved to a cool place. Soaking the person's clothes with water and fanning them should reduce body heat artificially, but not too rapidly.

Steps that can be taken to reduce heat stress are:

- Acclimatize the body. Allow a period of adjustment to make further heat exposure endurable.
- Drink more liquids to replace body water lost during sweating.
- Rest is necessary and should be conducted under the monitoring condition from the SSO and the effect personnel physiological state.
- Wearing personal cooling devices. There are two basic designs; units with pockets for holding frozen
 packets and units that circulate a cooling fluid from a reservoir through tubes to different parts of the
 body. Both designs can be in the form of a vest, jacket or coverall. Some circulating units also have a copy
 for cooling the head.

Cold temperatures can cause problems. The severe effects are FROSTBITE and HYPOTHERMIA.

FROSTBITE is the most common injury resulting from exposure to cold. The extremities of the body are often affected. The signs of frostbite are:

- The skin turns white or grayish-yellow
- Pain is sometimes felt early but subsides later. Often there is no pain
- The affected part feels intensely cold and numb

Shivering, numbness, drowsiness, muscular weakness and a low internal body temperature characterize the condition known as HYPOTHERMIA. This can lead to unconsciousness and death. With both frostbite and hypothermia, the affected areas need to be warmed quickly. Immersing in warm, not hot, water best does this. In such cases medical assistance will be sought.

To prevent these effects from occurring, persons working in the cold should wear adequate clothing and reduce the time spent in the cold area. The field SSO, to determine appropriate time personnel may spend in adverse weather conditions, will monitor this.

Lockout/Tagout

PURPOSE -- This program establishes procedures for de-energizing, isolating and ensuring the energy isolation of equipment and machinery. The program will be used to ensure that equipment and machinery is de-energizing and isolated from unexpected energization by physically locking (Lockout) energy isolation devices or, in the absence of locking capabilities, tagout (Tagout) the device to warn against energization. These procedures will provide the means of achieving the purpose of this program, prevention of injury to HydroTech employees from the unexpected energization or start-up of equipment and machinery, or from the release of stored energy.

APPLICATION -- This program applies to the control of energy during the servicing and/or maintenance of equipment and machinery. This program covers normal operations only if a guard or other safety device is removed or bypassed, or any part of the body is placed into an area of the equipment or machinery where work is performed on the material, or a danger zone exists during the operating cycle. Minor tool changes, adjustments, and other minor servicing activities which take place during normal production operations do not require isolation and lockout/tagout if they are routine and integral to the use of the equipment.

SCOPE -- This program will include all employees whose duties require them to service, install, repair, adjust, lubricate, inspect or perform work on powered equipment or machinery that may also have the potential for stored energy.

PROGRAM RESPONSIBILITIES -- The SSO will have the overall responsibility of the program to ensure that; authorized and affected employees receive adequate training and information, the program is evaluated annually, and the lockout/tagout equipment is properly used and the procedures of this program are followed.

The program evaluation will be conducted to ensure that the procedures and requirements of the program are being followed and will be utilized to correct any deviations or inadequacies that may be discovered. The evaluation will consist of one or more inspections or audits of actual lockout/tagout procedures being used to isolate equipment. A review of the authorized and affected employee's responsibilities will be conducted at the time of the inspection /audit. Any authorized employee, except the one(s) utilizing the energy isolation procedure being inspected, may perform the inspection/audit.

A record will be maintained of program evaluation inspections and will include:

- 1. The identity of the equipment or machine on which energy control procedures were being utilized.
- 2. The date(s) of the inspection(s).
- 3. The employee(s) included in the inspection(s).
- 4. The person performing the inspection.

Authorized employees (persons who implement lockout/tagout procedures) will be responsible for following

the procedures established by this program.

Affected employees are responsible for understanding the significance of a lockout/tagout device and the prohibition relating to attempts to restart or re-energize equipment or machinery that is locked out or tagged out.

TRAINING - Where applicable, HydroTech employees will be provided instruction in the purpose and functions of the energy control program to ensure that they understand the significance of locked or tagged out equipment and also have the knowledge and skill to correctly apply and remove energy controls. Training will include:

The recognition of applicable hazardous energy source(s), the type and magnitude of energy available, and the policies and procedures of the HydroTech energy control program.

- 1. Affected employees will be made aware of the purpose and use of energy control procedures and the prohibition relating to attempts to remove lockout or tagout devices.
- 2. Instruction in the limitations of tagout as a sole means of energy control.
 - a. Tags are warning devices and do not provide the physical restraint that a lock would do.
 - b. Tags may provide a false sense of security.
 - c. Tags may become detached during use.

Initial training will be provided during to energy control program implementation, when new employees are hired or when job responsibilities change to include utilization of energy control procedures.

Retraining will be conducted whenever there is a change in job assignments that require the employee to utilize energy control procedures, a change in equipment that presents a new hazard, a change in the energy control procedures or when the program evaluation identifies inadequacies in the energy control program procedures.

Records of employee training will be maintained and will include the employee's name and date(s) of training.

STANDARD OPERATING PROCEDURES -where necessary, HydroTech will provide the necessary devices to effectively lockout or tagout energy isolating devices. Lockout/tagout devices will be the only devices used for controlling energy and shall not be used for other purposes. Any device used for lockout/tagout will be capable of withstanding the environment to which they are exposed for the maximum period they are to be exposed. The devices will be substantial enough to prevent removal without excessive force. Excessive force for a locking device would be bolt cutters or other metal cuttings tools. Tagout devices will be attached by a non-reusable method, attachable by hand, and very difficult to remove by hand. A nylon cable tie or equivalent will be used.

Lockout/tagout devices will indicate the identity of the employee who applied the device, and the tagout device will warn against the hazards if the equipment is energized.

Lockout is the preferred method of energy isolation. When physical lockout is not possible, the energy isolation will be tagged out of service with a warning tag attached at the power source. In the case of plug-in power source, the tag will be attached at the male plug. To ensure full employee protection using tagout instead of lockout, additional steps should be taken to guard against accidental or inadvertent energization. These steps may include, where applicable: removal of fuses, blocking switches, removal of a valve handle.

STANDARD OPERATING PROCEDURES

I. APPLICATION OF CONTROLS

A. Preparing to Shut Down Equipment

- 1. Prior to equipment shutdown, the authorized employee(s) must have knowledge of:
 - a. The type(s) and magnitude of power.
 - b. The hazards of the energy to be controlled.

- c. The method(s) to control the energy.
- d. The location and identity of all isolating devices that control or feed the equipment to be locked/tagged out.
- 2. Notify all affected employees that the lockout/tagout system will be in effect.
- 3. Assemble applicable lockout/tagout devices, i.e., padlocks, tags, multiple lock hasps, etc.

B. Equipment Shutdown and Isolation

- 1. If equipment is in operation, shut it down by the normal stopping procedure (stop button, switch).
- 2. Operate disconnects, switches, valves, or other energy isolating devices so that the equipment is de-energizing and isolated from its energy source(s).
- 3. Verify that equipment is shut down by operating equipment from the normal operating location and any remote locations.

C. Installation of Lockout/Tagout Device, Release of Stored Energy, and Verification

- 1. Attach individually assigned lock(s) or tag(s) to energy isolating device(s). Where it is not possible to lock a switch, valve or other isolating device, electrical fuses must be removed, blank flanges installed in piping, lines disconnected, or other suitable methods used to ensure that equipment is isolated from energy sources. A tag must be installed at the point of power interruption to warn against energizing.
- 2. Each lock or tag must positively identify the person who applied it and locks must be individually keyed.
- 3. If more than one person is involved in the task, employees will place their own lock and tag. Multiple lock hasps are available for this.
- 4. Release, restrain, or dissipate stored energy such spring tension, elevated machine members, rotating flywheels, hydraulic pressure, pistons and air, gas, steam, water pressure, etc. by repositioning, blocking bleeding, or other suitable means.
- 5. Prior to starting work on equipment and after ensuring that no personnel are exposed, the authorized employee will verify that isolation and de-energization have been accomplished by:
 - a. Attempting, through normal effort, to operate energy isolating devices such as switches, valves, or circuit breaker with locks or tags installed.
 - b. Attempting to operate the equipment or machinery that is locked or tagged out. This includes all sources of energy, i.e. electrical, hydraulic, gravity, air, water, stream pressure, etc.
- 6. Verifying the presence and effectiveness of restraint (blocking) and energy dissipation or release (bleeding).
- 7. If there is a possibility of the re-accumulation of stored energy to a hazardous level, verification of isolation will be contained until the servicing or maintenance is completed, or until the possibility of such accumulation no longer exists.

D. Group Lockout/Tagout

- 1. When more than one individual is involved in locking or tagging equipment out of operation, each individual will attach their individual lock or tag, or the equivalent, to the energy isolating device(s).
 - a. An equivalent lockout device may be in the form of a group lockout device such as a multiple lock hasp or lock box.
 - b. Primary responsibility for a group of authorized employees working under a group lockout device will be vested in a designated authorized employee.
 - c. Group lockout methods will provide a level of protection equal to that afforded by a personal lockout/tagout device.

II. RETURNING EQUIPMENT TO SERVICE

A. Restore Equipment to Normal Operating Status

- 1. Re-install all parts or subassemblies removed for servicing or maintenance.
- 2. Re-install all tools, rests, or other operating devices
- 3. Re-install all guards and protective devices (i.e. limit switches).
- 4. Remove all blocks, wedges, or other restraints from the operating area of the equipment (ways, slides, etc.).
- 5. Remove all tools, equipment, and shop towels from the operating area of the equipment.

B. Verify Equipment Ready for Operation

1. Inspect area for non-essential items

- 2. Ensure that all employees are safely positioned clear of the operating areas of the equipment. Post a watch if energy isolation devices are not in line of sight of the equipment.
- C. Notify Affected Employees of Impending Start-up
 - 1. The sudden noise of start-up may startle nearby employees.
 - 2. Equipment may need to be tested to determine operational safety by a qualified operator.
- D. Remove Energy Isolation Devices Only by authorized employee(s) who installed it/them.
 - 1. Remove line blanks, reconnect piping (if applicable), and remove warning tag.
 - 2. Close bleeder valves, remove warning tag.
 - 3. Replace fuse(s), close circuit breaker(s) and remove warning tag.
 - 4. Remove lock and tag from control panel, valve, etc.

Employee(s) who installed them may make an exception for removal of lockout/tagout devices. If it is necessary to operate a piece of equipment that is locked/tagged out, <u>every</u> effort must be made to locate the employee whose lock or tag is on the equipment. If he or she cannot be located and only after positive assurance is made that no one is working on the locked out equipment, the <u>supervisor</u> may personally remove the lock. The supervisor must assure that the equipment is once again locked out, or the employee notified that the equipment has been re-energized, before the employee resumes work. Employees will recheck locked out equipment if they have left the equipment (breaks, lunch, and end of shift) to make sure it is still deenergized and locked out.

III. TEMPORARY REMOVAL OF LOCKOUT/TAGOUT PROTECTION

A. In situations when the equipment must be temporarily energized to test or position the equipment or its components, the following steps will be followed:

- 1. Clear the equipment of tools and materials that are non-essential to the operation.
- 2. Ensure the equipment components are operationally intact.
- 3. Remove employees from the equipment area.
- 4. Remove the lockout/tagout devices by the employee who installed in/them.
- 5. Energize and proceed with testing or positioning.
- 6. De-energize all systems and re-install all energy control measures.
- 7. Verify re-installed energy control measures are effective.

IV. SHIFT OR PERSONNEL CHANGES

A. The following steps will be followed to ensure continuity of employee protection during personnel changes.

- 1. All personnel involved in the maintenance or servicing activity will be notified that a transfer of personal locks/tags is about to occur.
- 2. Clear all personnel from hazardous area(s) of equipment.
- 3. Under the supervision of the shift supervisor or group designee, the off-going employee will immediately install theirs.
 - a. If an entire group or more than one employee will be transferring work responsibility, locks/tags will be removed and replaced one at a time in order of installation.
- 4. When the transfer of lockout/tagout devices is complete, the effectiveness of all energy isolation devices will be verified to the satisfaction of all personnel involved.
- 5. Once the effectiveness of energy isolation protection is confirmed, the service/maintenance operation may continue.

V. CONTRACTOR NOTIFICATION

A. Whenever outside personnel may be engaged in activities covered by this program, they will inform the contractor of applicable lockout/tagout procedures used to protect HydroTech employees from the hazards of working near energized equipment.

- 1. The contractor will be expected to ensure that his/her employees understand and comply with the restrictions and prohibitions of this program.
- 2. HydroTech requires, under these circumstances, the contractor to inform us of their lockout/tagout procedures so that HTE employees can comply with the restrictions and prohibitions of the contractor's program.
- 3. HydroTech also requires the contractor to notify the program administrator, the area supervisor, and

affected HydroTech employees prior to de-energizing, isolating and locking out HydroTech equipment. Conversely, notification is also required when this equipment will be returned to service.

DEFINITIONS

Affected employee - An employee whose job requires him/her to operate or use a machine or equipment on which servicing or maintenance is being performed under lockout or tagout, or whose job requires him/her to work in an area in which such servicing or maintenance is being performed.

Authorized employee(s) - A person or persons who locks or implements a tagout system procedure to perform servicing or maintenance on a machine or equipment. An authorized employee and an affected employee may be the same person when the affected employee's duties also include performing maintenance or service on a machine or equipment that must be locked or tagged out.

"Capable of being locked out" - An energy isolating device will be considered to be capable of being locked out either if it is designed with a hasp or other attachment or integral part to which, or through which, a lock can be affixed, or if it has a locking mechanism built into it. Other energy isolating devices will also be considered to be capable of being locked out, if lockout can be achieved without the need to dismantle, rebuild, or replace the energy-isolating device or permanently alter its energy control capability.

Energized - Connected to an energy source or containing residual or stored energy.

Energy isolating device - A mechanical device that physically prevents the transmission or release of energy, including but not limited to the following: a manually operated electrical circuit breaker; a disconnect switch; a manually operated switch by which the conductors of a circuit can be disconnected from all ungrounded supply conductors and, in addition, no pole can be operated independently; a slide gate; a slip blind; a line valve; a block; and any similar device used to block or isolate energy. The term does not include a push button, selector switch, and other control circuit type devices.

Energy source - any source of electrical, mechanical, hydraulic, pneumatic, chemical, thermal or other type of energy.

Lockout - The placement of lockout device on an energy-isolating device, in accordance with an established procedure, is ensuring that the energy isolating device and the equipment being controlled cannot be operated until the lockout device is removed.

Lockout device - A device that utilizes positive means such as a lock, either key or combination type, to hold an energy isolating device in the safety position and prevent the energizing of a machine or equipment.

Normal production operations - The utilization of a machine or equipment to perform its intended production function.

Servicing and/or maintenance - Workplace activities such as constructing, installing, setting up, adjusting, inspecting, modifying, and maintaining and/or servicing machines or equipment. These activities include lubrication, cleaning or unjamming of machines or equipment and making adjustments or tool changes, where the employee may be exposed to the unexpected energization or startup of the equipment or release of hazardous energy.

Setting up - Any work performed to prepare a machine or equipment to perform its normal production operation.

Stored energy - Energy that is available and may cause movement even after energy sources have been isolated. Stored energy may be in the form of compressed springs, elevated equipment components, hydraulic oil pressure, pressurized water, air, steam, or gas, or rotating flywheels, shafts or cams.

Tagout - The placement of a tagout device on an energy-isolating device, in accordance with an established

procedure, to indicate that the energy isolating device and the equipment being controlled may not be operated until the tagout device is removed.

Tagout device - A prominent warning device, such as a tag and a means of attachment, which can be securely fastened to an energy isolating device in accordance with an established procedure, to indicate that the energy isolating device and the equipment being controlled may not be operated until the tagout device is removed.

GENERAL MACHINERY AND EQUIPMENT LIST

EQUIPMENT/LOCATION Backhoe Machine

ENERGY SOURCES/LOCATION Diesel Engine

5.0 Training

GENERAL HEALTH AND SAFETY TRAINING

In accordance with HydroTech corporate policy, and pursuant to 29 CFR 1910.120, hazardous waste site workers shall, at the time of job assignment, have received a minimum of 40 hours of initial health and safety training for hazardous waste site operations. As a minimum, the training shall have consisted of instruction in the topics outlined in the above reference. Personnel who have not met the requirements for initial training will not be allowed to work in any site activities in which they may be exposed to hazards (chemical or physical).

Completion of the HydroTech Health and Safety Training Course for Hazardous Waste Operations or an approved equivalent will fulfill the requirements of this section. In addition to the required initial training, each employee shall have received 3 days of directly supervised on-the-job training. This training will address the duties the employees are expected to perform.

The HydroTech SSO the responsibility of ensuring that personnel assigned to this project complies with these requirements. Written certification of completion of the required training will be provided to the SSO.

MANAGER/SUPERVISOR TRAINING

In accordance with 29 CFR 1910.120, onsite management and supervisors who will be directly responsible for, or who supervise employees engaged in hazardous waste operation shall receive training as required in this HASP and at least eight (8) additional hours of specialized training on managing such operations at the time of job assignment.

ANNUAL 8-HOUR REFRESHER TRAINING

Annual 8-hour refresher training will be required of all hazardous waste site field personnel in order to maintain their qualification for fieldwork. The following topics will be reviewed: toxicology, respiratory protection, including air purifying devices and self-contained breathing apparatus (SCBA), medical surveillance, decontamination procedures and personnel protective clothing. In addition, topics deemed necessary by the SSO may be added to the above list.

SITE SPECIFIC TRAINING

Prior to commencement of field activities, all personnel assigned to the project will be provided training that will specifically address the activities, procedures, monitoring and equipment for the site operations. It will include Site and facility layout, hazards, and emergency services at the Site, and will highlight all provisions contained within this HASP. This training will also allow field workers to clarify anything they do not understand and to reinforce their responsibilities regarding safety and operations for their particular activity.

ONSITE SAFETY BRIEFINGS

Project personnel and visitors will be given periodic onsite health and safety briefings by the SSO, or their designee, to assist site personnel in safely conducting their work activities. The briefings will include information on new operations to be conducted, changes in work practices or changes in the Site's environmental conditions. The briefings will also provide a forum to facilitate conformance with safety requirements and to identify performance deficiencies related to safety during daily activities or as a result of safety audits.

ADDITIONAL TRAINING

Additional training may be required by the SSO for participation in certain field tasks during the course of the project. Such additional training could be in the safe operation of heavy or power tool equipment or hazard communication training.

SUBCONTRACTOR TRAINING

Subcontractor personnel who work onsite, only occasionally, for a specific limited task and who are unlikely to be exposed over permissible exposure limits, may be exempted from the initial 40-hour training requirement. The SSO will determine if this exemption is allowed. In any case, the subcontractor personnel who are exposed to hazards are not exempted from the 40-hours training requirement nor medical surveillance requirements found in Section 8.1.

6.0 Medical Surveillance

GENERAL

All contractor and subcontractor personnel performing field work at the Site are required to have passed a complete medical surveillance examination in accordance with 29 CFR 1910.120 (f). A physician's medical release for work will be confirmed by the SSO before an employee can begin site activities. Such examinations shall include a statement as to the worker's present health status, the ability to work in a hazardous environment (including any required PPE which may be used during temperature extremes), and the worker's ability to wear respiratory protection.

A medical data sheet will be completed by all onsite personnel and kept at the Site. Where possible, this medical data sheet will accompany the personnel needing medical assistance or transport to hospital facilities.

MEDICAL SURVEILLANCE PROTOCOL

The medical surveillance protocol to be implemented is the occupational physicians' responsibility, but shall meet the requirements of CFR 1910.120 and ANSI Z88.2 (1980). The medical surveillance protocol shall, as a minimum, cover the following:

- a. Medical and Occupational History
- b. General physical examination (including evaluation of major organ system)
- c. Serum lead and ZPP
- d. Chest X-ray (performed no more frequently that every four years, except when otherwise indicated).
- e. Pulmonary Function Testing (FVC and FEV1.0).
- f. Ability to wear respirator
- g. Audiometric testing.

Additional clinical tests may be included at the discretion of the occupational physician.

7.0 Site Control, PPE & Communications

SITE CONTROL

A Support Zone (SZ) is an uncontaminated area that will be the field support area for most operations. The SZ provides for field team communications and staging for emergency response. Appropriate sanitary facilities and safety equipment will be located in this zone. Potentially contaminated personnel or materials are not allowed in this zone. The only exception will be appropriately packaged/decontaminated and labeled samples. A contamination reduction corridor will be established. This is the route of entry and egress to the Site, and it provides an area for decontamination of personnel and portable equipment as well.

The area where contamination exists is considered to be the Exclusion Zone (EZ). All areas where excavation and handling of contaminated materials take place are considered the EZ. This zone will be clearly delineated by cones, tape or other means. The SSO may establish more than one EZ where different levels of protection may be employed or where different hazards exist. Personnel are not allowed in the EZ without:

- A buddy
- Appropriate personal protective equipment
- Medical authorization
- Training certification

PERSONAL PROTECTIVE EQUIPMENT

GENERAL

The level of protection worn by field personnel will be enforced by the SSO. Levels of protection for general operations are provided below and are defined in this section. Levels of protection may be upgraded or downgraded at the discretion of the SSO. The decision shall be based on real-time air monitoring, site history data, and prior site experience. Any changes in the level of protection shall be recorded in the health and safety field logbook.

PERSONAL PROTECTIVE EQUIPMENT SPECIFICATIONS

For tasks requiring Level B PPE, the following equipment shall be used:

- Cotton or disposable coveralls
- Chemical protective suit (e.g. Saran-coated Tyvek®)
- Gloves, inner (latex)
- Gloves, outer (Nitrile®)
- Boots (PVC), steel toe/shank
- Boot Covers (as needed)
- Hard Hat
- Hearing protection (as needed)

For tasks requiring Level C PPE, the following equipment shall be used:

- Cotton or disposable coveralls
- Disposable outer coveralls (Poly-coated Tyvek)
- Gloves, inner (latex)
- Gloves, outer (Nitrile®)
- Boots (PVC), steel toe/shank
- Boot covers (as needed)
- Hard Hat
- Hearing protection (as needed)
- Splash suit and face shield for decontamination operations (as needed)

For tasks requiring Level D PPE, the following equipment shall be used:

- Cotton or disposable coveralls
- Gloves, inner (latex)
- Gloves, outer (Nitrile®)
- Boots (PVC) steel toe/shank
- Boot covers (as needed)
- Hard hat
- Hearing protection (as needed)
- Safety glasses

For tasks requiring respiratory protection, the following equipment shall be used:

Level D - No respiratory protective equipment necessary except for a dust mask

Level C - A full-face air-purifying respirator equipped with organic vapor/pesticide-HEPA cartridges

Level B - An air line respirator or a self-contained breathing apparatus (SCBA)

INITIAL LEVELS OF PROTECTION

Levels of protection for the activities may be upgraded or downgraded depending on direct-reading instruments or personnel monitoring. The following are the initial levels of protection that shall be used for each planned field activity.

LEVEL OF PERSONAL PROTECTIVE EQUIPMENT REQUIRED

	Level of Protection
Activity	Respiratory/PPE
Drilling/Coring	C/D
Sampling	C/D
Ground-Penetrating Radar/Magnetometer	C/D

COMMUNICATIONS

Communications is the ability to talk with others. While working in Level C/B Protection, personnel may find that communication becomes a more difficult task and process to accomplish. This is further complicated by distance and space. In order to address this problem, electronic instruments, mechanical devices or hand signals will be used as follows:

- Walkie-Talkies Hand held radios would be utilized as much as possible by field teams for communication between downrange operations and the Command Post base station.
- Telephones A mobile telephone will be located in the Command Post vehicle in the Support Zone for communication with emergency support services/facilities. If a telephone is demobilized, the nearest public phones will be identified.
- Air Horns A member of the downrange field team will carry an air horn and another will be evident in the Support Zone to alert field personnel to an emergency situation.
- Hand Signals Members of the field team long with use of the buddy system will employ this
 communication method. Signals become especially important when in the vicinity of heavy moving
 equipment and when using Level B respiratory equipment. The signals shall become familiar to the
 entire field team before site operations commence and they will be reinforced and reviewed during sitespecific training.

HAND SIGNALS FOR ONSITE COMMUNICATION

SignalMeaningHand gripping throatOut of air, can't breatheGrip partners' wristLeave area immediately; no debate

Hands on top of head Thumbs up Thumbs down

Need assistance OK, I'm all right; I understand No; negative, unable to understand you. I'm not all right

8.0 Air Monitoring Plan

GENERAL

Continuous air monitoring in the EZ during invasive tasks will accompany site operations, as indicated in this HASP or as required by the SSO. Monitoring will be performed to verify the adequacy of respiratory protection, to aid in site layout and to document work exposure. All monitoring instruments shall be operated by qualified personnel only and will be calibrated daily prior to use, or more often as necessary.

REAL-TIME MONITORING

INSTRUMENTATION

At least one (1) of the following monitoring instruments will be available for use during field operations as necessary:

- Photoionization Detector (PID), Rae Instruments with 10.2 EV probe or equivalent
- Flame Ionization Detector (FID), Foxboro Model 128 or equivalent
- Combustible Gas Indicator (CGI)/Oxygen (O2) Meter, MSA or equivalent.

A FID or PID shall be used to monitor the organic vapor concentrations in active work areas. Organic vapor concentrations shall be measured upwind of the work areas to determine background concentrations. The SSO will interpret monitoring results using professional judgment. The PPE utilized shall always be the most protective, thus the action level criteria are flexible guidelines.

A CGI/O₂ meter shall be used to monitor for combustible gases and oxygen content in the boreholes during drilling activities.

Calibration records shall be documented, and included in the health and safety logbook or instrument calibration logbook. All instruments shall be calibrated before and after each daily use in accordance with the manufacturers' procedures.

ACTION LEVELS

Action levels for upgrading of PPE in this HASP will apply to all site work during the duration of field activities at the Site. Action levels are for unknown contaminants using direct reading in the Breathing Zone (BZ) for organic vapors and dusts, and at the source for combustible gases.

MONITORING DURING FIELD ACTIVITIES

HydroTech shall perform real time air monitoring prior to the commencement of work to establish baseline conditions. Baseline conditions will be established at the approximate center of the Site and at the perimeter of the Site both upwind and downwind.

During all work activities real time monitoring will occur. As necessary, HydroTech shall have at each applicable workstation a PID, explosimeter and oxygen deficiency meter. The real time monitoring for remedial activities will be conducted approximating the Breathing Zone of the workers. The monitoring will be continuous during working operations.

The air-monitoring instrument may indicate that personnel working in the exclusion zone increase their level of protection. All personnel will be trained in the action levels. When conditions warrant an increase in protection, all personnel will stop working and immediately leave the exclusion zone. They will then don the appropriate safety equipment necessary and return to their current workstation. All of this activity will be monitored by the SSO. The SSO will keep the HydroTech Project Manager aware of any extraordinary situations and conditions that may occur. Working conditions and monitoring levels will be noted in the Field Notebook along with the time, date and page number. Verbal reports will be given to the Project Manager when there is a change in the PPE level.

The previous day's results shall be reviewed each morning to determine what actions are necessary and the general conditions resulting from and around the Site.

The record keeping will include:

- Date & Time of Monitoring
- Air Monitoring Location
- Instrument, Model #, Serial #
- Calibration/Background Levels
- Results of Monitoring
- SSO Signature
- Comments

Excavation Operations - Monitoring will be performed continuously during all excavation and demolition operations. A PID and/or FID shall be utilized to monitor the breathing zone, the excavated area and any material taken from the excavation. A CGI/O_2 meter shall be used to monitor the excavation for the presence of combustible gases.

ACTION LEVELS OF AIRBORNE CONTAMINANTS

INSTRUMENT	ACTION LEVEL	ACTION TO BE TAKEN
FID/PID	< 100 ppm, for a 15-minute average	Stop work & initiate vapor control
	>100 ppm, for a 15-minute average	Stop work & initiate evacuation procedure
CGI	10% LEL	Stop work, initiate ventilating
	50% LEL	Stop work, initiate evacuation procedure and
		contact fire dept.

PERSONNEL MONITORING PROCEDURE

The Site SSO, concurrent with activities that may generate the contaminants in excess of OSHA PEL's, may perform assessment and evaluation of field personnel exposures to airborne contaminants.

Procedures to be followed include:

The SSO may select high-risk individuals who may be subject to contaminant exposure based on job assignment.

The Personal Sampling is being conducted to determine the proper levels of respiratory protection required, to document potential exposures to compounds, and to assure compliance with OSHA standards. Therefore, it is important that the data collected be from "worst case" locations and personnel.

For example: when work is being conducted to excavate at an underground tank location, those persons closest to the excavation and most intimately involved with the work should be sampled. If a backhoe operator solely conducted the excavation, then that employee should be monitored. However, if there are additional workers who must enter the excavation and work with the freshly excavated soil, these persons would be closer to the potential contaminants and they should be sampled.

To meet the intent of the sampling will require sampling at periods of the most disturbances. To be accurate in determining potential exposures, as many tasks/trades shall be sampled as possible during the course of this project. At completion of the project, a goal of 20% of all workers who must perform their duties in or around the contaminated soil, tanks and excavations is sought.

All sampling data must be provided in writing to the employees within three (3) days of receipt of results by HydroTech.

Air sampling pumps used to collect employee exposure samples shall be calibrated before and after use each day. Calibration shall be accomplished using a primary standard calibration system, e.g. the bubble tube method. Results of the calibrations shall be included in the health and safety field logbook and with the exposure report.

Chemical analysis of samples collected for assessment of employee exposures shall be performed in accordance with NIOSH or OSHA analytical methods only by laboratories accredited by the American Industrial Hygiene Association.

Results of the personal exposure assessment shall be provided to the individual, in writing within fifteen (15) working days after receipt of laboratory reports. Reports to field personnel shall provide calculated time-weighted average exposures and shall provide comparative information relative to established permissible exposure limits. The air sampling data sheet and laboratory report is considered a part of the employee exposure report. A copy of the employee personal exposure assessment report shall also be included in the project file and the employees' medical record for HydroTech employees. Reports for subcontractor employees will be sent directly to the subcontractors' employer.

AIR MONITORING REPORTS

Air Monitoring Reports will be completed by the SSO and/or authorized personnel and submitted to the Project Manager in the daily safety logs and will include the following:

- Date of monitoring
- Equipment utilized for air monitoring
- Real-time air monitoring results from each work location
- Calibration method of equipment and results

9.0 Safety Considerations

GENERAL

In addition to the specific requirements of this HASP, common sense should be used at all times. The general safety rules and practices below will be in effect at the Site at the discretion of the Project Manager, SSO or other authorized personnel.

- The site will be suitably marked or barricaded as necessary to prevent unauthorized visitors but not hinder emergency services if needed.
- As needed, all open holes, trenches and obstacles will be properly barricaded in accordance with local site requirements. These requirements will be determined by proximity to traffic ways, both pedestrian and vehicular, and site of the hole, trench or obstacle. If holes are required to be left open during non-working hours, they will be adequately decked over or barricaded and sufficiently lighted.
- Before any digging or boring operations are conducted, underground utility locations will be identified.
 All boring, excavation and other site work will be planned and performed with consideration for underground lines. Any excavation work will be performed in accordance with HydroTech's Standard Operating Procedures for Excavations.
- Either workers or other people will enact dust-mitigating procedures when there exists the potential for the inhalation of dust particles.
- The act of smoking and ignition sources in the vicinity of potentially flammable or contaminated material is strictly prohibited.
- Drilling, boring, and use of cranes and drilling rigs, erection of towers, movement of vehicles and equipment and other activities will be planned and performed with consideration for the location, height, and relative position of aboveground utilities and fixtures, including signs; canopies; building and other structures and construction; and natural features such as trees, boulders, bodies of water, and terrain.
- When working in areas where flammable vapors may be present, particular care shall be exercised with tools and equipment that may be sources of ignition. All tools and equipment provided must be properly bonded and/or grounded. Metal buttons and zippers are prohibited on safety clothing for areas that may contain a flammable or explosive atmosphere.
- Approved and appropriate safety equipment (as specified in this HASP), such as eye protection, hard hats, foot protection, and respirators, must be worn in areas where required. In addition, eye protection must be worn when sampling soil or water that may be contaminated.
- Beards interfere with respirator fit and are not allowed within the site boundaries because all site personnel may be called upon to use respirator protection is some situations.
- No smoking, eating, chewing tobacco, gum chewing or drinking will be allowed in the contaminated areas.
- Contaminated tools and hands must be kept away from the face.
- Personnel must use personal hygiene safe guards (washing up) at the end of the shift or as soon as possible after leaving the Site.
- Each sample must be treated and handled as though it were contaminated.

- Persons with long hair and/or loose fitting clothing that could become entangled in power equipment must take adequate precautions.
- Horseplay is prohibited in the work area.
- Work while under the influence of intoxicants, narcotics or controlled substances is prohibited.

POSTED SIGNS

Posted danger signs will be used where an immediate hazard exists. Caution signs will be posted to warn against potential hazards and to caution against unsafe practices. Traffic control methods and barricades will be used as needed. Wooden stakes and flagging tape, or equally effective material will be used to demarcate all restricted areas.

Other postings may include the OSHA poster, emergency hospital route and telephone numbers of contact personnel.

INVASIVE OPERATIONS

The SSO will be present onsite during all invasive work (e.g. demolition, excavations). The SSO will ensure that appropriate levels of protection and safety procedures are followed. No personnel will enter any excavations for any reasons. All personnel will stay at least 10 feet back from the edge of the excavation and out of the swing radius of the backhoe. No drums or other potential sources will be sampled or removed during this phase without further additions to the HASP.

The proximity of water, sewer and electrical lines will be identified prior to invasive operations. The possibility of the presence of underground conduits or vessels containing materials under pressure will also be investigated prior to invasive operations. Properly-sized containment systems will be utilized and consideration of the potential volume of liquid or waste released during operations will be discussed with members of the field team to minimize the potential for spills and provide a method for collection of waste materials. Emergency evacuation procedures and the location of safety equipment will be established prior to start up operations. The use of protective clothing, especially hard hats, boots, and gloves will be required during drilling and other heavy equipment work.

SOIL AND GROUNDWATER SAMPLING

Personnel must wear prescribed protective clothing and equipment including eye protection, chemical resistant gloves and splash aprons (where appropriate) when sampling solids and liquids. Sample bottles are to be bagged prior to sampling to ease decontamination. Personnel must be aware of the location of emergency equipment, including spill containment materials prior to sampling. Personnel are to practice contamination avoidance at all times, as well as to utilize the buddy system and maintain communications with the Command Post.

SAMPLE HANDLING

Personnel responsible for the handling of samples will wear the prescribed level of protection. Samples are to be identified as to their hazard and packaged as to prevent spillage or breakage. Any unusual sample conditions shall be noted. Laboratory personnel and all field personnel shall be advised of sample hazard levels and the potential contaminants present. This can be accomplished by a phone call to the lab coordinator and/or including a written statement with the samples reviewing lab safety procedures in handling in order to assure that the practices are appropriate for the suspected contaminants in the sample.

HEAVY EQUIPMENT DECONTAMINATION

Personnel steam cleaning heavy equipment shall use the prescribed level of protection and adhere to the buddy system. Initially this task usually employs level C. The heavy equipment decontamination shall be

restricted to authorized personnel only. Special consideration will be given to wind speed and direction. Downwind areas are to be kept free of personnel to avoid unnecessary exposure to potential airborne contamination.

ADDITIONAL SAFETY CONSIDERATIONS

No other additional safety considerations at this time.

10.0 Decontamination and Disposal Procedures

CONTAMINATION PREVENTION

One of the most important aspects of decontamination is the prevention of contamination. Good contamination prevention should minimize worker exposure and help ensure valid sample results by precluding cross-contamination. Procedures for contamination avoidance include:

Personnel:

Do not walk through areas of obvious or known contamination

Do not directly handle or touch contaminated materials

Make sure that there are no cuts or tears on PPE

Fasten all closures in suits; cover with tape if necessary

Particular care should be taken to prevent any skin injuries

Stay upwind of airborne contaminants

Do not carry cigarettes, cosmetics, gum, etc. into contaminated areas

Sampling and Monitoring:

When required by the SSO, cover instruments with clear plastic, leaving openings for sampling ports and bag sample containers prior to emplacement of sample material.

Heavy Equipment:

Care should be taken to limit the amount of contamination that comes in contact with heavy equipment (tires, contaminated augers). Dust control measures may be needed on roads inside the site boundaries.

PERSONNEL DECONTAMINATION

All personnel shall pass through an outlined decontamination procedure when exiting the hot zone at each location. Field washes for equipment and PPE shall be set up at each drilling location. The system will include a gross wash and rinse for all disposable clothing and boots worn in the EZ. Upon exiting the EZ, all personnel will wash their hands, arms, neck, and face before entering the Support Zone.

EQUIPMENT DECONTAMINATION

Equipment used at the Site that is potentially contaminated shall be decontaminated to prevent hazardous materials from leaving the Site. All heavy equipment will be decontaminated at the decontamination pad and inspected by the SSO and Project Manager before it leaves the Site. The decontamination area will provide for the containment of all wastewater from the decontamination process. Respirators, airline and any other personnel equipment that comes in contact with contaminated soils shall pass through a field wash.

DECONTAMINATION DURING MEDICAL EMERGENCIES

If emergency life-saving first aid and/or medical treatment are required, normal decontamination procedures may need to be abbreviated or omitted. The Site SSO or designee will accompany contaminated victims to the medical facility to advice on matters involving decontamination, when necessary. The outer garments can be removed if they do not cause delays, interfere with treatment or aggravate the problem. Respiratory equipment must always be removed. Protective clothing can be cut away. If the outer contaminated garments cannot be safely removed, a plastic barrier between the individual and clean surfaces should be used to help prevent contaminating the inside of ambulances and /or medical personnel. Outer garments are then removed at the medical facility.

No attempt will be made to wash or rinse the victim, unless it is known that the individual has been contaminated with an extremely toxic or corrosive material that could also cause severe injury or loss of life to emergency response personnel. For minor medical problems or injuries, the normal decontamination procedures will be followed. Note that heat stroke requires prompt treatment to prevent irreversible damage or death. Protective clothing must be promptly removed. Less serious forms of heat stress also require

prompt attention and removal of protective clothing immediately; unless the victim is obviously contaminated, decontamination should be omitted or minimized and treatment begun immediately.

DISPOSAL PROCEDURES

A segregating system of non-hazardous waste and hazardous waste will be developed by the SSO and PM. All discarded material, waste materials or other objects shall be handled in such a way as to preclude the potential for spreading contamination, creating sanitary hazards, or causing litter to be left on site. All potentially contaminated materials, e.g. clothing, gloves, etc., will be bagged or drummed as necessary, labeled and segregated for disposal. All non-contaminated materials shall be collected and bagged for appropriate disposal as normal domestic waste.

11.0 Emergency Plan

The potential for the development of an emergency situation is low considering the low concentrations of hazardous substances at the work site. Nevertheless, an emergency situation could occur. All HydroTech and subcontractor field team members prior to the start of work will know the emergency plan outlined in this section. The emergency plan will be available for use at all times during site work.

Various individual site characteristics will determine preliminary actions taken to assure that this emergency plan is successfully implemented in the event of a site emergency. Careful consideration must be given to the proximity of neighborhood housing or places of employment, and to the relative possibility of site fire, explosion or release of vapors or gases that could affect the surrounding community.

The Project Manager shall make contact with local fire, police and other emergency units prior to beginning work on site. In these contacts, the Project Manager will inform the emergency units about the nature and duration of work expected to the Site and the type of contaminants and the possible health or safety effects of emergencies involving these contaminants. At this time, the Project Manager and the emergency response units shall make the necessary arrangements to be prepared for any emergencies that could occur.

The Project Manager shall implement the contingency plan whenever conditions at the Site warrant such action. The Project Manager will be responsible for coordination of the evacuation emergency treatment, and transportation of site personnel as necessary, and notification of emergency response units and the appropriate management staff.

The cases where the PM is not available, the SSO shall serve as the alternate emergency coordinator.

EVACUATION

In the event of an emergency situation, such as fire, explosion, or significant release of toxic gases, an air horn or other appropriate device will be sounded for approximately 10 second intervals indicating the initiation of evacuation procedures. All personnel will evacuate and assemble near the entrance to the site. The location shall be upwind of the Site where possible.

For efficient and safe site evacuation and assessment of the emergency situation, the Project Manager will have authority to initiate action if outside services are required. Under no circumstances will incoming personnel or visitors be allowed to proceed into the area once the emergency signal has been given. The SSO or designated SSO must ensure that access for emergency equipment is provided and that all combustion apparatuses have been shut down once the alarm has been sounded. Once the safety of all personnel is established, the Fire Department and other emergency response groups as necessary will be notified by telephone of the emergency.

POTENTIAL OR ACTUAL FIRE OR EXPLOSION

Immediately evacuate the Site (air horn will sound for 10-second intervals), notify the local fire and police departments, and other appropriate emergency response groups if an actual fire or explosion has taken place.

PERSONNEL INJURY

Emergency first aid shall be applied on site as deemed necessary. If necessary, the individual shall be decontaminated and transported to the nearest medical facility.

The ambulance/rescue squad shall be contacted for transport as necessary in an emergency. However, since some situations may require transport of an injured party by other means, the hospital route is identified below. A map to this facility provided with this HASP in Section 2.2.3.

ACCIDENT/INCIDENT REPORTING

As soon as first aid and/or emergency response needs have been met, the following parties are to be contacted

by telephone:

- 1. Rachel Ataman-Cell phone (631) 457-0032
- 2. The employer of any injured worker if not an HydroTech employee

Written confirmation of verbal reports is to be submitted within 24 hours. The report form entitled "Accident Data Report" is to be used for this purpose. All HydroTech representatives contacted by telephone are to receive a copy of this report. If the employee involved is not a HydroTech employee, his employer shall receive a copy of this report.

For reporting purposes, the term accident refers to fatalities, lost time injuries, spill or exposure to hazardous materials (toxic materials, explosive or flammable materials).

Any information released from the health care provider, which is not deemed confidential patient information, is to be attached to the appropriate form. Any medical information that is released by patient consent is to be filed in the individuals' medical records and treated as confidential.

OVERT PERSONNEL EXPOSURE

SKIN CONTACT: Use copious amounts of soap and water. Wash/rinse affected area

thoroughly, and then provide appropriate medical attention. Eyes

should be rinsed for 15 minutes upon chemical contamination.

INHALATION: Move personnel to fresh air and if necessary, decontaminate and

transport to hospital.

INGESTION: Decontamination and transport to emergency medical facility.

PUNCTURE WOUND

OR LACERATION: Decontaminate and transport to emergency medical facility.

ADVERSE WEATHER CONDITIONS

In the event of adverse weather conditions, the SSO or designee will determine if work can continue without sacrificing the health and safety of all field workers. Some of the items to be considered prior to determining if work should continue are:

- Potential for heat stress and heat-related injuries
- Potential for cold stress and cold-related injuries
- Treacherous weather-related conditions
- Limited visibility
- Potential for electrical storms

Site activities will be limited to daylight hours and acceptable weather conditions. Inclement working conditions include heavy rain, fog, high winds, and lighting. Observe daily weather reports and evacuate if necessary in case of inclement weather conditions.

EMERGENCY RESPONSE EQUIPMENT LIST

Some or all of the following will either be available onsite or be able to be brought to the Site within a 2-hour period:

- 55 Gallon Drums
- 85 Gallon Drums
- Absorbent Pads

- Absorbent Booms
- Speedy-Dry
- Plastic Sheeting
- Hay Bales
- Pneumatic Nibbler
- Back Hoe
- Pressure Washer
- Air Compressor
- Wilden Pumps
- Equipment Storage Trailer
- Submersible Pumps
- Miscellaneous Hand Tools
- Portable Lighting

LARGE EQUIPMENT

If necessary, HydroTech can have the following large equipment brought to the Site within 2-hours:

- Large Vacuum Truck
- Super Sucker
- Dump Trucks
- Drill Rig
- Utility Vehicle

12.0 Logs, Reports and Record Keeping

MEDICAL AND TRAINING RECORDS

The employer keeps medical and training records. All subcontractors must provide verification of training and medical qualifications to the SSO. The SSO will keep a log of personnel meeting appropriate training and medical qualifications for site work. The log will be kept in the project file. Medical records will be maintained in accordance with 29 CFR 1910.20.

ONSITE LOG

A log of personnel onsite each day will be kept by the SSO or designee. A copy of these logs will be sent to the HydroTech records coordinator for data entry. Originals will be kept in the project file.

EXPOSURE RECORDS

Any personal monitoring results, laboratory reports, calculations and air sampling data sheets are part of an employee exposure record. These records will be kept in accordance with 29 CFR 1910.20. For HydroTech employees, the originals will be sent to the HydroTech records coordinator. For subcontractor employees, the original will be sent to the subcontractor employer and a copy kept in the project file.

ACCIDENT/INCIDENT REPORTS

An accident/incident report must be completed for all accidents and incidents. The originals will be sent to the appropriate HydroTech records coordinator for maintenance by HydroTech. Copies will be distributed as stated. A copy of the Accident/Incident Reporting Log is included in **Attachment B**. A copy of the forms will be kept in the project file.

OSHA FORM 200

An OSHA Form 200 (Log of Occupational Injuries and Illnesses) will be kept at the Site. All recordable injuries or illnesses will be recorded on this form. At the end of the project, the original will be sent to the HydroTech corporate records administrator for maintenance. Subcontractor employers must also meet the requirements of maintaining an OSHA 200 form.

The HydroTech accident/incident report meets the requirements of the OSHA Form 101 (Supplemental Record) and must be maintained with the OSHA Form 200 for all recordable injuries or illnesses.

HEALTH AND SAFETY FIELD LOG BOOK

The SSO or designee will maintain the logbook in accordance with standard HydroTech procedures. Daily site conditions, activities, personnel, calibration records, monitoring results and significant events will be recorded. The original logbooks will become part of the exposure records file.

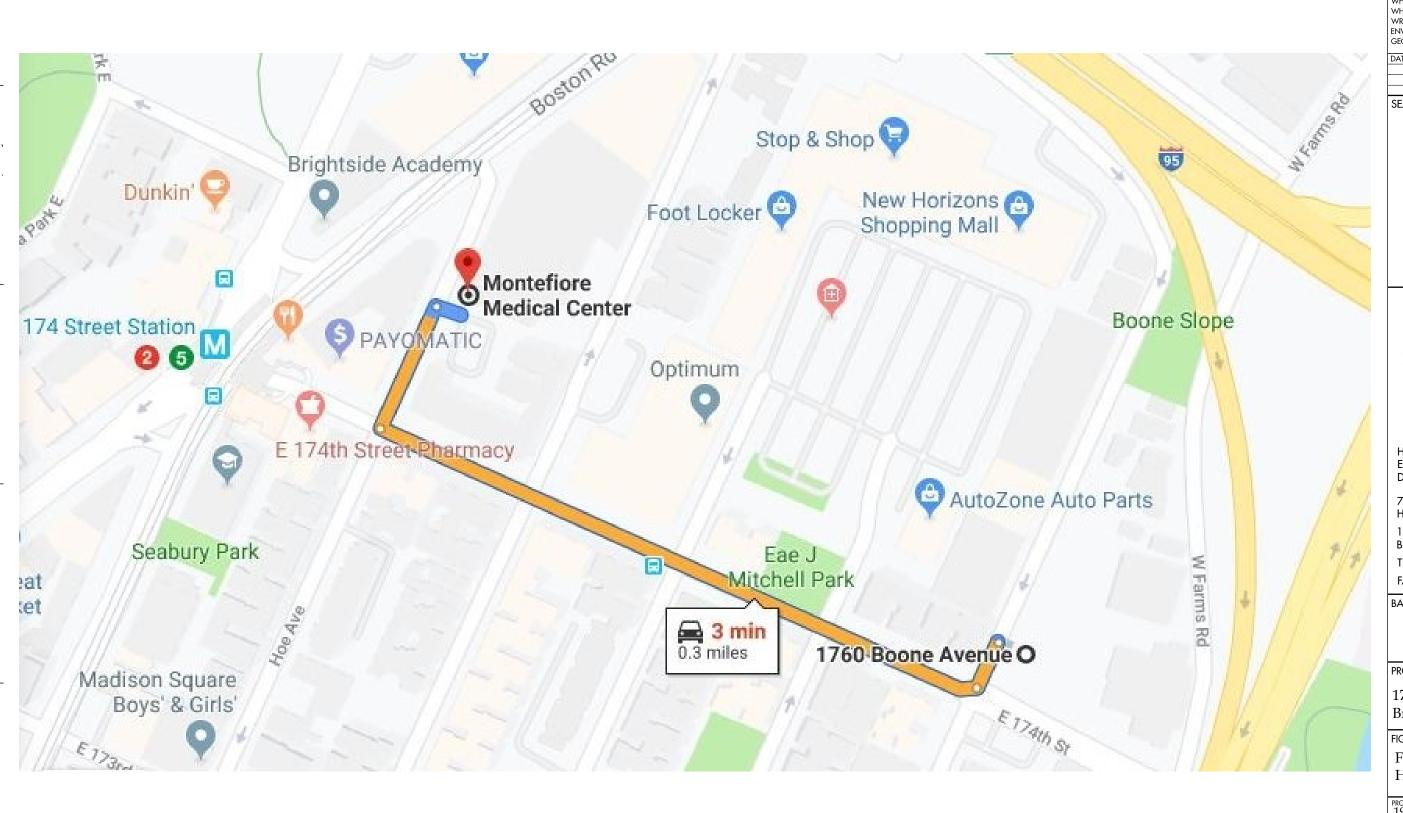
13.0 Sanitation

If sanitary sewers are not provided at the Site, provisions shall be made for access to sanitary systems by using nearby public facilities consistent with provisions of governing local ordinance codes. In the latter case, provisions are required for the removal of accumulated waste products within those units.

If a commercial/industrial laundry is used to clean or launder clothing that is potentially contaminated, they shall be informed of the potential harmful effects of exposure to hazardous substances related to the affected clothing.

Personnel and subcontractors sites shall follow decontamination procedures described in the HASP, or as directed by the SSO. This will generally include at a minimum site-specific training in shower usage and cleanup, personal hygiene requirements and the donning of protective equipment/clothing.

FIGURE 1 DIRECTIONS TO HOSPITAL



© HYDROTECH ENVIRONMENTAL ENGINEERING AND GEOLOGY, DPC

ALL RIGHTS RESERVED. THE PRESENTED DRAWINGS, DESIGNS, AND IDEAS EMBODIED THEREIN ARE THE PROPERTY OF HYDROTECH ENVIRONMENTAL ENGINEERING AND GEOLOGY, DPC AND SHALL NOT BE COPIED, REPRODUCED, DISCLOSED TO OTHERS, OR USED IN CONNECTION WITH ANY WORK OTHER THAN THE SPECIFIED PROJECT FOR WHICH THEY HAVE BEEN PREPARED, IN WHOLE OR IN PART, WITHOUT THE PRIOR WRITTEN AUTHORIZATION OF HYDROTECH ENVIRONMENTAL ENGINEERING AND GEOLOGY, DPC.

DATE	DESCRIPTION	CHI

SEAL & SIGNATURE



HYDROTECH ENVIRONMENTAL ENGINEERING AND GEOLOGY, DPC

77 ARKAY DRIVE, SUITE K HAUPPAUGE, NY 11788

15 OCEAN AVENUE, SUITE 2B BROOKLYN, NY 11225

TEL: (631) 462-5866 FAX: (631) 462-5877

BASE DRAWING PREPARED BY

PROJECT NAME AND ADDRESS

1760 Boone Avenue Bronx, NY

FIGURE NAME

Figure 1 - Directions to Hospital

PROJECT NO. 190068	DATE 8/20/2019
DRAWN BY A.D	REVIEWED BY A.S.
SCALE (11X17)	APPROVED BY
NOT TO SCALE	T.K.



1760 Boone Ave

The Bronx, NY 10460

1	1.	Head southwest on Boone Ave toward E 174t	h St
L	2.	Turn right at the 1st cross street onto E 174th	— 82 ft St
L	3.	Use any lane to turn right onto Hoe Ave	0.2 mi
Ļ	4.	Turn right i Destination will be on the left	- 213 ft
			- 43 ft

Montefiore Medical Center

1776 Hoe Ave, The Bronx, NY 10460

These directions are for planning purposes only. You may find that construction projects, traffic, weather, or other events may cause conditions to differ from the map results, and you should plan your route accordingly. You must obey all signs or notices regarding your route.

ATTACHMENT A MATERIAL SAFETY DATA SHEETS



Creation Date 03-Feb-2010 Revision Date 23-Jan-2018 Revision Number 4

1. Identification

Product Name Trichloroethylene

Cat No.: AC421520000; AC421520025; AC421525000

CAS-No 79-01-6

Synonyms Triclene; Trichloroethene; Ethylene trichloride

Recommended Use Laboratory chemicals.

Uses advised against

Details of the supplier of the safety data sheet

Company

Fisher Scientific Acros Organics
One Reagent Lane One Reagent Lane
Fair Lawn, NJ 07410 Fair Lawn, NJ 07410

Tel: (201) 796-7100

Emergency Telephone Number

For information **US** call: 001-800-ACROS-01 / **Europe** call: +32 14 57 52 11 Emergency Number **US**:001-201-796-7100 / **Europe**: +32 14 57 52 99 **CHEMTREC** Tel. No.**US**:001-800-424-9300 / **Europe**:001-703-527-3887

2. Hazard(s) identification

Classification

This chemical is considered hazardous by the 2012 OSHA Hazard Communication Standard (29 CFR 1910.1200)

Skin Corrosion/irritation

Serious Eye Damage/Eye Irritation

Skin Sensitization

Germ Cell Mutagenicity

Carcinogenicity

Caregory 1

Category 2

Category 2

Category 2

Category 1

Category 2

Category 1

Category 3

Target Organs - Central nervous system (CNS).

Specific target organ toxicity - (repeated exposure) Category 2

Target Organs - Kidney, Liver, Heart, spleen, Blood.

Label Elements

Signal Word

Danger

Hazard Statements

Causes skin irritation Causes serious eye irritation May cause an allergic skin reaction May cause drowsiness or dizziness

Suspected of causing genetic defects

May cause cancer

May cause damage to organs through prolonged or repeated exposure



Precautionary Statements

Prevention

Obtain special instructions before use

Do not handle until all safety precautions have been read and understood

Use personal protective equipment as required

Wash face, hands and any exposed skin thoroughly after handling

Contaminated work clothing should not be allowed out of the workplace

Do not breathe dust/fume/gas/mist/vapors/spray

Use only outdoors or in a well-ventilated area

Wear protective gloves/protective clothing/eye protection/face protection

Response

IF exposed or concerned: Get medical attention/advice

Inhalation

IF INHALED: Remove victim to fresh air and keep at rest in a position comfortable for breathing

Skin

IF ON SKIN: Wash with plenty of soap and water

Take off contaminated clothing and wash before reuse

If skin irritation or rash occurs: Get medical advice/attention

Eves

IF IN EYES: Rinse cautiously with water for several minutes. Remove contact lenses, if present and easy to do. Continue rinsing If eye irritation persists: Get medical advice/attention

Storage

Store locked up

Store in a well-ventilated place. Keep container tightly closed

Disposal

Dispose of contents/container to an approved waste disposal plant

Hazards not otherwise classified (HNOC)

Harmful to aquatic life with long lasting effects

WARNING. Cancer and Reproductive Harm - https://www.p65warnings.ca.gov/.

3. Composition/Information on Ingredients

Component	CAS-No	Weight %
Trichloroethylene	79-01-6	>95

4. First-aid measures

General Advice Show this safety data sheet to the doctor in attendance. Immediate medical attention is

required.

Eye Contact In the case of contact with eyes, rinse immediately with plenty of water and seek medical

advice.

Skin Contact Wash off immediately with plenty of water for at least 15 minutes. Immediate medical

attention is required.

Inhalation Move to fresh air. If not breathing, give artificial respiration. Do not use mouth-to-mouth

method if victim ingested or inhaled the substance; give artificial respiration with the aid of a pocket mask equipped with a one-way valve or other proper respiratory medical device.

Immediate medical attention is required.

Ingestion Do not induce vomiting. Call a physician or Poison Control Center immediately.

Most important symptoms and

effects

May cause allergic skin reaction. Inhalation of high vapor concentrations may cause symptoms like headache, dizziness, tiredness, nausea and vomiting: Symptoms of allergic reaction may include rash, itching, swelling, trouble breathing, tingling of the hands and

feet, dizziness, lightheadedness, chest pain, muscle pain or flushing

Notes to Physician Treat symptomatically

5. Fire-fighting measures

Suitable Extinguishing Media Use water spray, alcohol-resistant foam, dry chemical or carbon dioxide.

Unsuitable Extinguishing Media No information available

Flash Point No information available Method - No information available

Autoignition Temperature 410 °C / 770 °F

Explosion Limits

Upper 44.8 vol %
Lower 8 vol %
Oxidizing Properties Not oxidising

Sensitivity to Mechanical Impact No information available Sensitivity to Static Discharge No information available

Specific Hazards Arising from the Chemical

Thermal decomposition can lead to release of irritating gases and vapors. Containers may explode when heated. Keep product and empty container away from heat and sources of ignition.

Hazardous Combustion Products

Hydrogen chloride gas Chlorine Phosgene Carbon monoxide (CO) Carbon dioxide (CO2)

Protective Equipment and Precautions for Firefighters

As in any fire, wear self-contained breathing apparatus pressure-demand, MSHA/NIOSH (approved or equivalent) and full protective gear. Thermal decomposition can lead to release of irritating gases and vapors.

NFPA

Health	Flammability	Instability	Physical hazards
2	1	0	N/A

6. Accidental release measures

Personal Precautions Ensure adequate ventilation. Use personal protective equipment. Keep people away from

and upwind of spill/leak. Evacuate personnel to safe areas.

Environmental Precautions Should not be released into the environment. Do not flush into surface water or sanitary

sewer system.

Methods for Containment and Clean Soak up with inert absorbent material. Keep in suitable, closed containers for disposal. **Up**

	7. Handling and storage
Handling	Wear personal protective equipment. Do not get in eyes, on skin, or on clothing. Use only under a chemical fume hood. Do not breathe vapors or spray mist. Do not ingest.
Storage	Keep containers tightly closed in a dry, cool and well-ventilated place. Protect from light. Do

Revision Date 23-Jan-2018 **Trichloroethylene**

not store in aluminum containers.

8. Exposure controls / personal protection

Exposure Guidelines

Component	ACGIH TLV	OSHA PEL	NIOSH IDLH	Mexico OEL (TWA)
Trichloroethylene	TWA: 10 ppm STEL: 25 ppm	(Vacated) TWA: 50 ppm (Vacated) TWA: 270 mg/m³ Ceiling: 200 ppm (Vacated) STEL: 200 ppm	IDLH: 1000 ppm	TWA: 100 ppm TWA: 535 mg/m ³ STEL: 200 ppm STEL: 1080 mg/m ³
		(Vacated) STEL: 1080 mg/m³ TWA: 100 ppm		0 · <u>-</u> _ · · · · · · · · · · · · · · · · · · ·

Legend

ACGIH - American Conference of Governmental Industrial Hygienists

OSHA - Occupational Safety and Health Administration

NIOSH IDLH: The National Institute for Occupational Safety and Health Immediately Dangerous to Life or Health

Engineering Measures Use only under a chemical fume hood. Ensure adequate ventilation, especially in confined

areas. Ensure that eyewash stations and safety showers are close to the workstation

location.

Personal Protective Equipment

Wear appropriate protective eyeglasses or chemical safety goggles as described by **Eye/face Protection**

OSHA's eye and face protection regulations in 29 CFR 1910.133 or European Standard

EN166.

Skin and body protection Long sleeved clothing.

Follow the OSHA respirator regulations found in 29 CFR 1910.134 or European Standard **Respiratory Protection**

EN 149. Use a NIOSH/MSHA or European Standard EN 149 approved respirator if exposure limits are exceeded or if irritation or other symptoms are experienced.

Handle in accordance with good industrial hygiene and safety practice. **Hygiene Measures**

9. Physical and chemical properties

Physical State Liquid Colorless **Appearance** Odor Characteristic

No information available **Odor Threshold**

No information available рH -85 °C / -121 °F **Melting Point/Range** 87 °C / 188.6 °F **Boiling Point/Range** Flash Point No information available

Evaporation Rate 0.69 (Carbon Tetrachloride = 1.0)

Flammability (solid,gas) Not applicable

Flammability or explosive limits

44.8 vol % Upper Lower 8 vol %

77.3 mbar @ 20 °C **Vapor Pressure Vapor Density** 4.5 (Air = 1.0)

Specific Gravity 1.460 Solubility Insoluble in water

Partition coefficient; n-octanol/water No data available **Autoignition Temperature** 410 °C / 770 °F > 120°C

Decomposition Temperature

Viscosity 0.55 mPa.s (25°C)

Molecular Formula C2 H Cl3
Molecular Weight 131.39

10. Stability and reactivity

Reactive Hazard None known, based on information available

Stability Light sensitive.

Conditions to Avoid Incompatible products. Excess heat. Exposure to light. Exposure to moist air or water.

Incompatible Materials Strong oxidizing agents, Strong bases, Amines, Alkali metals, Metals,

Hazardous Decomposition Products Hydrogen chloride gas, Chlorine, Phosgene, Carbon monoxide (CO), Carbon dioxide (CO2)

Hazardous Polymerization Hazardous polymerization does not occur.

Hazardous Reactions None under normal processing.

11. Toxicological information

Acute Toxicity

Product Information

Component Information

Component	LD50 Oral	LD50 Dermal	LC50 Inhalation
Trichloroethylene	LD50 = 4920 mg/kg (Rat) LD50 = 4290 mg/kg (Rat)	LD50 = 29000 mg/kg (Rabbit) LD50 > 20 g/kg (Rabbit)	LC50 = 26 mg/L (Rat) 4 h

Toxicologically Synergistic

No information available

Products

Delayed and immediate effects as well as chronic effects from short and long-term exposure

Irritation Irritating to eyes and skin

Sensitization May cause sensitization by skin contact

Carcinogenicity The table below indicates whether each agency has listed any ingredient as a carcinogen.

Component	CAS-No	IARC	NTP	ACGIH	OSHA	Mexico
Trichloroethylene	79-01-6	Group 1	Known	A2	Х	Not listed
_		· ·	Reasonably			
			Anticipated			

IARC: (International Agency for Research on Cancer)

IARC: (International Agency for Research on Cancer)

Group 1 - Carcinogenic to Humans

Group 2A - Probably Carcinogenic to Humans Group 2B - Possibly Carcinogenic to Humans

NTP: (National Toxicity Program)

NTP: (National Toxicity Program) Known - Known Carcinogen

Reasonably Anticipated - Reasonably Anticipated to be a Human

Carcinogen

ACGIH: (American Conference of Governmental Industrial

Hygienists)

A1 - Known Human Carcinogen A2 - Suspected Human Carcinogen

A3 - Animal Carcinogen

ACGIH: (American Conference of Governmental Industrial Hygienists)

Mutagenic Effects Mutagenic effects have occurred in humans.

Reproductive Effects

No information available.

Developmental Effects

No information available.

Revision Date 23-Jan-2018 **Trichloroethylene**

Teratogenicity No information available.

STOT - single exposure Central nervous system (CNS) STOT - repeated exposure Kidney Liver Heart spleen Blood

No information available **Aspiration hazard**

delayed

Symptoms / effects,both acute and Inhalation of high vapor concentrations may cause symptoms like headache, dizziness, tiredness, nausea and vomiting: Symptoms of allergic reaction may include rash, itching, swelling, trouble breathing, tingling of the hands and feet, dizziness, lightheadedness, chest

pain, muscle pain or flushing

Endocrine Disruptor Information No information available

The toxicological properties have not been fully investigated. Other Adverse Effects

12. Ecological information

Ecotoxicity

Harmful to aquatic organisms, may cause long-term adverse effects in the aquatic environment. Do not empty into drains. The product contains following substances which are hazardous for the environment. Contains a substance which is:. Harmful to aquatic organisms. Toxic to aquatic organisms.

Component	Freshwater Algae	Freshwater Fish	Microtox	Water Flea
Trichloroethylene	EC50: = 175 mg/L, 96h	LC50: 31.4 - 71.8 mg/L, 96h	EC50 = 0.81 mg/L 24 h	EC50: = 2.2 mg/L, 48h
-	(Pseudokirchneriella	flow-through (Pimephales	EC50 = 115 mg/L 10 min	(Daphnia magna)
	subcapitata)	promelas)	EC50 = 190 mg/L 15 min	
	EC50: = 450 mg/L, 96h	LC50: 39 - 54 mg/L, 96h	EC50 = 235 mg/L 24 h	
	(Desmodesmus	static (Lepomis macrochirus)	EC50 = 410 mg/L 24 h	
	subspicatus)		EC50 = 975 mg/L 5 min	
			_	

Persistence and Degradability Persistence is unlikely based on information available.

Bioaccumulation/ Accumulation No information available.

Will likely be mobile in the environment due to its volatility. Mobility

Component	log Pow
Trichloroethylene	2.4

13. Disposal considerations

Waste Disposal Methods

Chemical waste generators must determine whether a discarded chemical is classified as a hazardous waste. Chemical waste generators must also consult local, regional, and national hazardous waste regulations to ensure complete and accurate classification.

Component	RCRA - U Series Wastes	RCRA - P Series Wastes
Trichloroethylene - 79-01-6	U228	-

14. Transport information

DOT

UN-No UN1710

Proper Shipping Name TRICHLOROETHYLENE

Hazard Class 6.1 **Packing Group**

TDG

UN-No UN1710

TRICHLOROETHYLENE Proper Shipping Name

Hazard Class 6.1 **Packing Group** Ш

IATA

UN-No UN1710

Proper Shipping Name TRICHLOROETHYLENE

Hazard Class 6.
Packing Group

IMDG/IMO

UN-No UN1710

Proper Shipping Name TRICHLOROETHYLENE

Hazard Class 6.1
Packing Group

15. Regulatory information

All of the components in the product are on the following Inventory lists: X = listed

International Inventories

	Component	TSCA	DSL	NDSL	EINECS	ELINCS	NLP	PICCS	ENCS	AICS	IECSC	KECL
Γ	Trichloroethylene	Х	Х	-	201-167-4	-		Χ	Х	Χ	Х	Х

Legend:

X - Listed

- E Indicates a substance that is the subject of a Section 5(e) Consent order under TSCA.
- F Indicates a substance that is the subject of a Section 5(f) Rule under TSCA.
- N Indicates a polymeric substance containing no free-radical initiator in its inventory name but is considered to cover the designated polymer made with any free-radical initiator regardless of the amount used.
- P Indicates a commenced PMN substance
- R Indicates a substance that is the subject of a Section 6 risk management rule under TSCA.
- S Indicates a substance that is identified in a proposed or final Significant New Use Rule
- T Indicates a substance that is the subject of a Section 4 test rule under TSCA.
- XU Indicates a substance exempt from reporting under the Inventory Update Rule, i.e. Partial Updating of the TSCA Inventory Data Base Production and Site Reports (40 CFR 710(B).
- Y1 Indicates an exempt polymer that has a number-average molecular weight of 1,000 or greater.
- Y2 Indicates an exempt polymer that is a polyester and is made only from reactants included in a specified list of low concern reactants that comprises one of the eligibility criteria for the exemption rule.

U.S. Federal Regulations

TSCA 12(b) Not applicable

Component	TSCA 12(b)
Trichloroethylene	Section 5
·	Section 6

SARA 313

Component	CAS-No	Weight %	SARA 313 - Threshold Values %
Trichloroethylene	79-01-6	>95	0.1

SARA 311/312 Hazard Categories See section 2 for more information

CWA (Clean Water Act)

Component	CWA - Hazardous Substances	CWA - Reportable Quantities	CWA - Toxic Pollutants	CWA - Priority Pollutants
Trichloroethylene	X	100 lb	X	X

Clean Air Act

Component	HAPS Data	Class 1 Ozone Depletors	Class 2 Ozone Depletors			
Trichloroethylene	X		-			

OSHA Occupational Safety and Health Administration Not applicable

CERCLA

This material, as supplied, contains one or more substances regulated as a hazardous substance under the Comprehensive Environmental Response Compensation and Liability

Act (CERCLA) (40 CFR 302)

Component	Hazardous Substances RQs	CERCLA EHS RQs
Trichloroethylene	100 lb 1 lb	-

California Proposition 65

This product contains the following proposition 65 chemicals

Component	CAS-No	California Prop. 65	Prop 65 NSRL	Category
Trichloroethylene	79-01-6	Carcinogen	14 μg/day	Developmental
		Developmental	50 μg/day	Carcinogen
		Male Reproductive		

U.S. State Right-to-Know

Regulations

Component	Massachusetts	New Jersey	Pennsylvania	Illinois	Rhode Island
Trichloroethylene	X	X	X	X	X

U.S. Department of Transportation

Reportable Quantity (RQ): Y
DOT Marine Pollutant N
DOT Severe Marine Pollutant N

U.S. Department of Homeland Security

This product does not contain any DHS chemicals.

Other International Regulations

Mexico - Grade No information available

16. Other information	
-----------------------	--

Prepared By Regulatory Affairs

Thermo Fisher Scientific

Email: EMSDS.RA@thermofisher.com

 Creation Date
 03-Feb-2010

 Revision Date
 23-Jan-2018

 Print Date
 23-Jan-2018

Revision Summary

This document has been updated to comply with the US OSHA HazCom 2012 Standard

replacing the current legislation under 29 CFR 1910.1200 to align with the Globally

Harmonized System of Classification and Labeling of Chemicals (GHS).

Disclaimer

The information provided in this Safety Data Sheet is correct to the best of our knowledge, information and belief at the date of its publication. The information given is designed only as a guidance for safe handling, use, processing, storage, transportation, disposal and release and is not to be considered a warranty or quality specification. The information relates only to the specific material designated and may not be valid for such material used in combination with any other materials or in any process, unless specified in the text

End of SDS



Creation Date 10-Dec-2009 Revision Date 23-Jan-2018 Revision Number 5

1. Identification

Product Name Tetrachloroethylene

Cat No.: AC445690000; ACR445690010; AC445690025; AC445691000

CAS-No 127-18-4

Synonyms Perchloroethylene

Recommended Use Laboratory chemicals.

Uses advised against

Not for food, drug, pesticide or biocidal product use

Details of the supplier of the safety data sheet

Company

Fisher Scientific Acros Organics
One Reagent Lane
Fair Lawn, NJ 07410 Fair Lawn, NJ 07410

Tel: (201) 796-7100

Emergency Telephone Number

For information **US** call: 001-800-ACROS-01 / **Europe** call: +32 14 57 52 11 Emergency Number **US**:001-201-796-7100 / **Europe**: +32 14 57 52 99 **CHEMTREC** Tel. No.**US**:001-800-424-9300 / **Europe**:001-703-527-3887

2. Hazard(s) identification

Classification

This chemical is considered hazardous by the 2012 OSHA Hazard Communication Standard (29 CFR 1910.1200)

Skin Corrosion/irritation

Serious Eye Damage/Eye Irritation

Skin Sensitization

Category 2

Category 2

Category 1

Carcinogenicity

Category 1B

Specific target organ toxicity (single exposure)

Category 3

Target Organs - Central nervous system (CNS).

Specific target organ toxicity - (repeated exposure) Category 2

Target Organs - Kidney, Liver, Blood.

Label Elements

Signal Word

Danger

Hazard Statements

Causes skin irritation

Causes serious eye irritation

May cause an allergic skin reaction

May cause drowsiness or dizziness

May cause cancer

May cause damage to organs through prolonged or repeated exposure

•



Precautionary Statements

Prevention

Obtain special instructions before use

Do not handle until all safety precautions have been read and understood

Use personal protective equipment as required

Wash face, hands and any exposed skin thoroughly after handling

Contaminated work clothing should not be allowed out of the workplace

Do not breathe dust/fume/gas/mist/vapors/spray

Use only outdoors or in a well-ventilated area

Wear protective gloves/protective clothing/eye protection/face protection

Response

IF exposed or concerned: Get medical attention/advice

Inhalation

IF INHALED: Remove victim to fresh air and keep at rest in a position comfortable for breathing

Skin

IF ON SKIN: Wash with plenty of soap and water

Take off contaminated clothing and wash before reuse

If skin irritation or rash occurs: Get medical advice/attention

Lyes

IF IN EYES: Rinse cautiously with water for several minutes. Remove contact lenses, if present and easy to do. Continue rinsing If eye irritation persists: Get medical advice/attention

Storage

Store locked up

Store in a well-ventilated place. Keep container tightly closed

Disposal

Dispose of contents/container to an approved waste disposal plant

Hazards not otherwise classified (HNOC)

Toxic to aquatic life with long lasting effects

WARNING. Cancer - https://www.p65warnings.ca.gov/.

3. Composition/Information on Ingredients

L	Component	CAS-No	Weight %
	Tetrachloroethylene	127-18-4	>95

4. First-aid measures

General Advice If symptoms persist, call a physician.

Eye Contact Rinse immediately with plenty of water, also under the eyelids, for at least 15 minutes. Get

medical attention.

Skin Contact Wash off immediately with plenty of water for at least 15 minutes. If skin irritation persists,

call a physician.

Inhalation Move to fresh air. If not breathing, give artificial respiration. Get medical attention if

symptoms occur.

Ingestion Clean mouth with water and drink afterwards plenty of water.

Most important symptoms and

effects

None reasonably foreseeable. May cause allergic skin reaction. Inhalation of high vapor concentrations may cause symptoms like headache, dizziness, tiredness, nausea and vomiting: Symptoms of allergic reaction may include rash, itching, swelling, trouble breathing, tingling of the hands and feet, dizziness, lightheadedness, chest pain, muscle

pain or flushing

Notes to Physician Treat symptomatically

5. Fire-fighting measures

Suitable Extinguishing Media Use water spray, alcohol-resistant foam, dry chemical or carbon dioxide.

Unsuitable Extinguishing Media No information available

Flash Point No information available Method - No information available

Autoignition Temperature

Explosion Limits

No information available

Upper No data available
Lower No data available
Sensitivity to Mechanical Impact No information available
Sensitivity to Static Discharge No information available

Specific Hazards Arising from the Chemical

Thermal decomposition can lead to release of irritating gases and vapors. Containers may explode when heated.

Hazardous Combustion Products

Chlorine Hydrogen chloride gas Phosgene

Protective Equipment and Precautions for Firefighters

As in any fire, wear self-contained breathing apparatus pressure-demand, MSHA/NIOSH (approved or equivalent) and full protective gear.

NFPA

Health	Flammability	Instability	Physical hazards
2	0	0	N/A

6. Accidental release measures

Personal Precautions Use personal protective equipment. Ensure adequate ventilation.

Environmental Precautions Do not flush into surface water or sanitary sewer system.

Methods for Containment and Clean Soak up with inert absorbent material. Keep in suitable, closed containers for disposal. **Up**

7. Handling and storage	
Handling	Wear personal protective equipment. Do not get in eyes, on skin, or on clothing. Ensure

adequate ventilation. Avoid ingestion and inhalation.

Storage

Keep containers tightly closed in a dry, cool and well-ventilated place. Protect from sunlight.

8. Exposure controls / personal protection

Exposure Guidelines

Component	ACGIH TLV	OSHA PEL	NIOSH IDLH	Mexico OEL (TWA)
Tetrachloroethylene	TWA: 25 ppm	(Vacated) TWA: 25 ppm	IDLH: 150 ppm	TWA: 100 ppm
	STEL: 100 ppm	(Vacated) TWA: 170 mg/m ³		TWA: 670 mg/m ³
		Ceiling: 200 ppm		TWA: 200 ppm
		TWA: 100 ppm		TWA: 1250 mg/m ³
				STEL: 200 ppm
				STEL: 1340 mg/m ³

Legend

ACGIH - American Conference of Governmental Industrial Hygienists

OSHA - Occupational Safety and Health Administration

NIOSH IDLH: The National Institute for Occupational Safety and Health Immediately Dangerous to Life or Health

Engineering Measures Use only under a chemical fume hood. Ensure adequate ventilation, especially in confined

areas. Ensure that eyewash stations and safety showers are close to the workstation

location.

Personal Protective Equipment

Eye/face Protection Wear appropriate protective eyeglasses or chemical safety goggles as described by

OSHA's eye and face protection regulations in 29 CFR 1910.133 or European Standard

EN166.

Skin and body protection Long sleeved clothing.

Respiratory Protection Follow the OSHA respirator regulations found in 29 CFR 1910.134 or European Standard

EN 149. Use a NIOSH/MSHA or European Standard EN 149 approved respirator if exposure limits are exceeded or if irritation or other symptoms are experienced.

Hygiene Measures Handle in accordance with good industrial hygiene and safety practice.

9. Physical and chemical properties

Physical State Liquid
Appearance Colorless

OdorCharacteristic, sweetOdor ThresholdNo information available

Odor ThresholdNo information availablepHNo information availableMelting Point/Range-22 °C / -7.6 °F

Boiling Point/Range 120 - 122 °C / 248 - 251.6 °F @ 760 mmHg

Flash Point No information available

Evaporation Rate No information available 6.0 (Ether = 1.0)

Flammability (solid,gas) Not applicable

Flammability or explosive limits

Upper
LowerNo data available
No data availableVapor Pressure18 mbar @ 20 °CVapor DensityNo information available

Density1.619Specific Gravity1.625

Solubility 0.15 g/L water (20°C)
Partition coefficient; n-octanol/water No data available
Autoignition Temperature No information available

Decomposition Temperature > 150°C

Viscosity 0.89 mPa s at 20 °C

Molecular Formula C2 Cl4
Molecular Weight 165.83

10. Stability and reactivity

Revision Date 23-Jan-2018 **Tetrachloroethylene**

Reactive Hazard None known, based on information available

Stable under normal conditions. Stability

Incompatible products. Excess heat. Exposure to moist air or water. **Conditions to Avoid**

No information available

Incompatible Materials Strong acids, Strong oxidizing agents, Strong bases, Metals, Zinc, Amines, Aluminium

Hazardous Decomposition Products Chlorine, Hydrogen chloride gas, Phosgene

Hazardous Polymerization Hazardous polymerization does not occur.

Hazardous Reactions None under normal processing.

Toxicological information

Acute Toxicity

Product Information

Component Information

Component LD50 Oral		LD50 Dermal	LC50 Inhalation	
Ī	Tetrachloroethylene	LD50 = 2629 mg/kg (Rat)	LD50 > 10000 mg/kg (Rat)	LC50 = 27.8 mg/L (Rat) 4 h

Toxicologically Synergistic

Products

Delayed and immediate effects as well as chronic effects from short and long-term exposure

Irritation Irritating to eyes and skin

Sensitization No information available

Carcinogenicity The table below indicates whether each agency has listed any ingredient as a carcinogen.

Component	CAS-No	IARC	NTP	ACGIH	OSHA	Mexico
Tetrachloroethylene	127-18-4	Group 2A	Reasonably	A3	X	A3
		· ·	Anticipated			

IARC: (International Agency for Research on Cancer)

NTP: (National Toxicity Program)

IARC: (International Agency for Research on Cancer)

Group 1 - Carcinogenic to Humans

Group 2A - Probably Carcinogenic to Humans

Group 2B - Possibly Carcinogenic to Humans

NTP: (National Toxicity Program)

Known - Known Carcinogen

Reasonably Anticipated - Reasonably Anticipated to be a Human

Carcinogen

ACGIH: (American Conference of Governmental Industrial

Mexico - Occupational Exposure Limits - Carcinogens

Hygienists)

A1 - Known Human Carcinogen A2 - Suspected Human Carcinogen

A3 - Animal Carcinogen

ACGIH: (American Conference of Governmental Industrial Hygienists)

Mexico - Occupational Exposure Limits - Carcinogens

A1 - Confirmed Human Carcinogen A2 - Suspected Human Carcinogen

A3 - Confirmed Animal Carcinogen

A4 - Not Classifiable as a Human Carcinogen

A5 - Not Suspected as a Human Carcinogen

Mutagenic Effects No information available

No information available. **Reproductive Effects Developmental Effects** No information available. No information available. **Teratogenicity**

STOT - single exposure Central nervous system (CNS)

Revision Date 23-Jan-2018 **Tetrachloroethylene**

STOT - repeated exposure Kidney Liver Blood

Aspiration hazard No information available

delayed

Symptoms / effects,both acute and Inhalation of high vapor concentrations may cause symptoms like headache, dizziness, tiredness, nausea and vomiting: Symptoms of allergic reaction may include rash, itching, swelling, trouble breathing, tingling of the hands and feet, dizziness, lightheadedness, chest pain, muscle pain or flushing

Endocrine Disruptor Information

Component	EU - Endocrine Disrupters	EU - Endocrine Disruptors -	Japan - Endocrine Disruptor
	Candidate List	Evaluated Substances	Information
Tetrachloroethylene	Group II Chemical	Not applicable	Not applicable

Other Adverse Effects

Tumorigenic effects have been reported in experimental animals.

12. Ecological information

Ecotoxicity

Toxic to aquatic organisms, may cause long-term adverse effects in the aquatic environment. The product contains following substances which are hazardous for the environment.

	Component	Freshwater Algae	Freshwater Fish	Microtox	Water Flea
Ī	Tetrachloroethylene	EC50: > 500 mg/L, 96h	LC50: 4.73 - 5.27 mg/L, 96h	EC50 = 100 mg/L 24 h	EC50: 6.1 - 9.0 mg/L, 48h
	-	(Pseudokirchneriella	flow-through (Oncorhynchus	EC50 = 112 mg/L 24 h	Static (Daphnia magna)
		subcapitata)	mykiss)	EC50 = 120.0 mg/L 30 min	
			LC50: 11.0 - 15.0 mg/L, 96h		
			static (Lepomis macrochirus)		
			LC50: 8.6 - 13.5 mg/L, 96h		
			static (Pimephales		
			promelas)		
			LC50: 12.4 - 14.4 mg/L, 96h		
			flow-through (Pimephales		
			promelas)		
- 1					

Persistence and Degradability

Insoluble in water Persistence is unlikely based on information available.

Bioaccumulation/ Accumulation

No information available.

Mobility

. Is not likely mobile in the environment due its low water solubility. Will likely be mobile in the environment due to its volatility.

Component	log Pow
Tetrachloroethylene	2 53 - 2 88

13. Disposal considerations

Waste Disposal Methods

Chemical waste generators must determine whether a discarded chemical is classified as a hazardous waste. Chemical waste generators must also consult local, regional, and national hazardous waste regulations to ensure complete and accurate classification.

Component	RCRA - U Series Wastes	RCRA - P Series Wastes
Tetrachloroethylene - 127-18-4	U210	-

14. Transport information

DOT

UN1897 **UN-No**

Proper Shipping Name TETRACHLOROETHYLENE

Hazard Class 6.1 **Packing Group**

TDG

UN-No UN1897

Proper Shipping Name TETRACHLOROETHYLENE

Hazard Class 6.
Packing Group

IATA

UN-No UN1897

Proper Shipping Name TETRACHLOROETHYLENE

Hazard Class 6.1 Packing Group III

IMDG/IMO

UN-No UN1897

Proper Shipping Name TETRACHLOROETHYLENE

Hazard Class 6.1 Subsidiary Hazard Class P Packing Group III

15. Regulatory information

All of the components in the product are on the following Inventory lists: X = listed

International Inventories

Component	TSCA	DSL	NDSL	EINECS	ELINCS	NLP	PICCS	ENCS	AICS	IECSC	KECL
Tetrachloroethylene	Х	Χ	-	204-825-9	-		Χ	Χ	Χ	Х	Χ

Legend:

X - Listed

- E Indicates a substance that is the subject of a Section 5(e) Consent order under TSCA.
- F Indicates a substance that is the subject of a Section 5(f) Rule under TSCA.
- N Indicates a polymeric substance containing no free-radical initiator in its inventory name but is considered to cover the designated polymer made with any free-radical initiator regardless of the amount used.
- P Indicates a commenced PMN substance
- R Indicates a substance that is the subject of a Section 6 risk management rule under TSCA.
- S Indicates a substance that is identified in a proposed or final Significant New Use Rule
- T Indicates a substance that is the subject of a Section 4 test rule under TSCA.
- XU Indicates a substance exempt from reporting under the Inventory Update Rule, i.e. Partial Updating of the TSCA Inventory Data Base Production and Site Reports (40 CFR 710(B).
- Y1 Indicates an exempt polymer that has a number-average molecular weight of 1,000 or greater.
- Y2 Indicates an exempt polymer that is a polyester and is made only from reactants included in a specified list of low concern reactants that comprises one of the eligibility criteria for the exemption rule.

U.S. Federal Regulations

TSCA 12(b) Not applicable

SARA 313

Component	CAS-No	Weight %	SARA 313 - Threshold Values %
Tetrachloroethylene	127-18-4	>95	0.1

SARA 311/312 Hazard Categories See section 2 for more information

CWA (Clean Water Act)

Component CWA - Hazardous Substances		CWA - Reportable Quantities	CWA - Toxic Pollutants	CWA - Priority Pollutants	
Tetrachloroethylene	-	-	X	X	

Clean Air Act

Component	HAPS Data	Class 1 Ozone Depletors	Class 2 Ozone Depletors
Tetrachloroethylene	X		=

OSHA Occupational Safety and Health Administration Not applicable

CERCLA

This material, as supplied, contains one or more substances regulated as a hazardous substance under the Comprehensive Environmental Response Compensation and Liability Act (CERCLA) (40 CFR 302)

Component	Hazardous Substances RQs	CERCLA EHS RQs
Tetrachloroethylene	100 lb 1 lb	-

California Proposition 65

This product contains the following proposition 65 chemicals

Component	CAS-No California Prop. 65		Prop 65 NSRL	Category	
Tetrachloroethylene	127-18-4	Carcinogen	14 μg/day	Carcinogen	

U.S. State Right-to-Know

Regulations

Component	Massachusetts	New Jersey	Pennsylvania	Illinois	Rhode Island
Tetrachloroethylene	X	X	X	X	X

U.S. Department of Transportation

Reportable Quantity (RQ): Y
DOT Marine Pollutant Y
DOT Severe Marine Pollutant N

U.S. Department of Homeland Security

This product does not contain any DHS chemicals.

Other International Regulations

Mexico - Grade No information available

	16. Other information	
Prepared By	Regulatory Affairs	

Thermo Fisher Scientific

Email: EMSDS.RA@thermofisher.com

 Creation Date
 10-Dec-2009

 Revision Date
 23-Jan-2018

 Print Date
 23-Jan-2018

Revision Summary

This document has been updated to comply with the US OSHA HazCom 2012 Standard

replacing the current legislation under 29 CFR 1910.1200 to align with the Globally

Harmonized System of Classification and Labeling of Chemicals (GHS).

Disclaimer

The information provided in this Safety Data Sheet is correct to the best of our knowledge, information and belief at the date of its publication. The information given is designed only as a guidance for safe handling, use, processing, storage, transportation, disposal and release and is not to be considered a warranty or quality specification. The information relates only to the specific material designated and may not be valid for such material used in combination with any other materials or in any process, unless specified in the text

End of SDS



Creation Date 31-May-2018 Revision Date 04-Jun-2018 Revision Number 7

SECTION 1: IDENTIFICATION OF THE SUBSTANCE/MIXTURE AND OF THE COMPANY/UNDERTAKING

1.1. Product identification

Product Description: Xylenes, mixture of isomers
Cat No.: 383940000; 383940010; 383940050

 CAS-No
 1330-20-7

 EC-No.
 215-535-7

 Molecular Formula
 C8 H10

1.2. Relevant identified uses of the substance or mixture and uses advised against

Recommended Use Laboratory chemicals.

Sector of use SU3 - Industrial uses: Uses of substances as such or in preparations at industrial sites

Product category PC21 - Laboratory chemicals

Process categories PROC15 - Use as a laboratory reagent

Environmental release category ERC6a - Industrial use resulting in manufacture of another substance (use of intermediates)

Uses advised against No Information available

1.3. Details of the supplier of the safety data sheet

Company Acros Organics BVBA

Janssen Pharmaceuticalaan 3a

2440 Geel, Belgium

E-mail address begel.sdsdesk@thermofisher.com

1.4. Emergency telephone number

For information **US** call: 001-800-ACROS-01 / **Europe** call: +32 14 57 52 11 Emergency Number **US**:001-201-796-7100 / **Europe**: +32 14 57 52 99 **CHEMTREC** Tel. No.**US**:001-800-424-9300 / **Europe**:001-703-527-3887

SECTION 2: HAZARDS IDENTIFICATION

2.1. Classification of the substance or mixture

CLP Classification - Regulation (EC) No 1272/2008

Physical hazards

Flammable liquids Category 3 (H226)

Health hazards

Aspiration Toxicity

Acute dermal toxicity

Acute Inhalation Toxicity - Vapors

Skin Corrosion/irritation

Serious Eye Damage/Eye Irritation

Specific target organ toxicity - (single exposure)

Specific target organ toxicity - (repeated exposure)

Category 2 (H373)

Category 2 (H373)

ACR38394

Xylenes, mixture of isomers

Revision Date 04-Jun-2018

Environmental hazards

Chronic aquatic toxicity Category 3 (H412)

2.2. Label elements



Signal Word

Danger

Hazard Statements

H226 - Flammable liquid and vapor

H304 - May be fatal if swallowed and enters airways

H312 - Harmful in contact with skin

H332 - Harmful if inhaled

H315 - Causes skin irritation

H319 - Causes serious eye irritation

H335 - May cause respiratory irritation

H373 - May cause damage to organs through prolonged or repeated exposure

H412 - Harmful to aquatic life with long lasting effects

Precautionary Statements

P210 - Keep away from heat/sparks/open flames/hot surfaces. - No smoking

P303 + P361 + P353 - IF ON SKIN (or hair): Remove/ Take off immediately all contaminated clothing. Rinse skin with water/ shower

P301 + P310 - IF SWALLOWED: Immediately call a POISON CENTER or doctor/ physician

P331 - Do NOT induce vomiting

P304 + P340 - IF INHALED: Remove to fresh air and keep at rest in a position comfortable for breathing

P264 - Wash face, hands and any exposed skin thoroughly after handling

P337 + P313 - If eye irritation persists: Get medical advice/ attention

P280 - Wear protective gloves/ protective clothing/ eye protection/ face protection

P332 + P313 - If skin irritation occurs: Get medical advice/ attention

2.3. Other hazards

No information available

SECTION 3: COMPOSITION/INFORMATION ON INGREDIENTS

3.1. Substances

Component	CAS-No	EC-No.	Weight %	CLP Classification - Regulation (EC) No 1272/2008
Xylenes (o-, m-, p- isomers)	1330-20-7	EEC No. 215-535-7	>95	Flam. Liq. 3 (H226) Asp. Tox. 1 (H304)
				Acute Tox. 4 (H312) Acute Tox. 4 (H332)

ACR38394

Xylenes, mixture of isomers Revision Date 04-Jun-2018

	Skin Irrit. 2 (H315)
	Eye Irrit. 2 (H319) STOT SE 3 (H335)
	STOT RE 2 (H373)
	Aquatic Chronic 3 (H412)

Full text of Hazard Statements: see section 16

SECTION 4: FIRST AID MEASURES

4.1. Description of first aid measures

General Advice If symptoms persist, call a physician.

Eye Contact Rinse immediately with plenty of water, also under the eyelids, for at least 15 minutes. Get

medical attention.

Skin Contact Wash off immediately with plenty of water for at least 15 minutes. If skin irritation persists,

call a physician.

Ingestion Clean mouth with water and drink afterwards plenty of water. Do not induce vomiting. Call a

physician or Poison Control Center immediately. If vomiting occurs naturally, have victim

lean forward.

Inhalation Move to fresh air. If not breathing, give artificial respiration. Get medical attention if

symptoms occur. Risk of serious damage to the lungs.

Self-Protection of the First Aider Ensure that medical personnel are aware of the material(s) involved, take precautions to

protect themselves and prevent spread of contamination.

4.2. Most important symptoms and effects, both acute and delayed

Breathing difficulties. Symptoms of overexposure may be headache, dizziness, tiredness,

nausea and vomiting

4.3. Indication of any immediate medical attention and special treatment needed

Notes to Physician Treat symptomatically. Symptoms may be delayed.

SECTION 5: FIREFIGHTING MEASURES

5.1. Extinguishing media

Suitable Extinguishing Media

Cool closed containers exposed to fire with water spray.

Extinguishing media which must not be used for safety reasons

Do not use a solid water stream as it may scatter and spread fire.

5.2. Special hazards arising from the substance or mixture

Flammable. Containers may explode when heated. Vapors may form explosive mixtures with air. Vapors may travel to source of ignition and flash back.

Hazardous Combustion Products

None under normal use conditions.

Xylenes, mixture of isomers

Revision Date 04-Jun-2018

5.3. Advice for firefighters

As in any fire, wear self-contained breathing apparatus pressure-demand, MSHA/NIOSH (approved or equivalent) and full protective gear.

SECTION 6: ACCIDENTAL RELEASE MEASURES

6.1. Personal precautions, protective equipment and emergency procedures

Ensure adequate ventilation. Use personal protective equipment. Remove all sources of ignition. Take precautionary measures against static discharges.

6.2. Environmental precautions

Do not flush into surface water or sanitary sewer system.

6.3. Methods and material for containment and cleaning up

Soak up with inert absorbent material. Keep in suitable, closed containers for disposal. Remove all sources of ignition. Take precautionary measures against static discharges. Use spark-proof tools and explosion-proof equipment.

6.4. Reference to other sections

Refer to protective measures listed in Sections 8 and 13.

SECTION 7: HANDLING AND STORAGE

7.1. Precautions for safe handling

Wear personal protective equipment. Ensure adequate ventilation. Do not get in eyes, on skin, or on clothing. Avoid ingestion and inhalation. Keep away from open flames, hot surfaces and sources of ignition. Use only non-sparking tools. Use explosion-proof equipment. Take precautionary measures against static discharges.

Hygiene Measures

Handle in accordance with good industrial hygiene and safety practice. Keep away from food, drink and animal feeding stuffs. Do not eat, drink or smoke when using this product. Remove and wash contaminated clothing before re-use. Wash hands before breaks and at the end of workday.

7.2. Conditions for safe storage, including any incompatibilities

Keep away from heat and sources of ignition. Flammables area. Keep container tightly closed in a dry and well-ventilated place.

7.3. Specific end use(s)

Use in laboratories

SECTION 8: EXPOSURE CONTROLS/PERSONAL PROTECTION

8.1. Control parameters

Exposure limits

List source(s): EU - Commission Directive 2006/15/EC of 7 February 2006 establishing a second list of indicative occupational exposure limit values in implementation of Council Directive 98/24/EC and amending Directives 91/322/EEC and 2000/39/EC on the protection of the health and safety of workers from the risks related to chemical agents at work. UK - EH40/2005 Containing the workplace exposure limits (WELs) for use with the Control of Substances Hazardous to Health Regulations (COSHH) 2002 (as amended). Updated by September 2006 official press release and October 2007 Supplement. IRE - 2010 Code of Practice for the

Xylenes, mixture of isomers

Revision Date 04-Jun-2018

Safety, Health and Welfare at Work (Chemical Agents) Regulations 2001. Published by the Health and Safety Authority.

Component	The United Kingdom	European Union	Ireland
Xylenes (o-, m-, p- isomers)	STEL: 100 ppm 15 min	TWA: 50 ppm 8 hr	TWA: 50 ppm 8 hr.
	STEL: 441 mg/m ³ 15 min	TWA: 221 mg/m ³ 8 hr	TWA: 221 mg/m ³ 8 hr.
	TWA: 50 ppm 8 hr	STEL: 100 ppm 15 min	STEL: 100 ppm 15 min
	TWA: 220 mg/m ³ 8 hr	STEL: 442 mg/m ³ 15 min	STEL: 442 mg/m ³ 15 min
	Skin	Possibility of significant	Skin
		uptake through the skin	

Biological limit values

List source(s): **UK** - Biological Monitoring Guidance Values provided by the UK's Health and Safety Executive (HSE) Control of Substances Hazardous to Health Regulations (COSHH) 2002 (as amended) and EH40/2005.

Component	United Kingdom	European Union
Xylenes (o-, m-, p- isomers)	Methyl hippuric acid: 650 mmol/mol	
	creatinine urine post shift	

Monitoring methods

BS EN 14042:2003 Title Identifier: Workplace atmospheres. Guide for the application and use of procedures for the assessment of exposure to chemical and biological agents.

MDHS70 General methods for sampling airborne gases and vapours

MDHS 88 Volatile organic compounds in air. Laboratory method using diffusive samplers, solvent desorption and gas chromatography

MDHS 96 Volatile organic compounds in air - Laboratory method using pumped solid sorbent tubes, solvent desorption and gas chromatography

Derived No Effect Level (DNEL) No information available

Route of exposure	Acute effects (local)	Acute effects (systemic)	Chronic effects (local)	Chronic effects (systemic)
Oral		,	• •	, ,
Dermal				
Inhalation				

Predicted No Effect Concentration No information available. (PNEC)

8.2. Exposure controls

Engineering Measures

Ensure that eyewash stations and safety showers are close to the workstation location. Ensure adequate ventilation, especially in confined areas. Use explosion-proof electrical/ventilating/lighting/equipment.

Wherever possible, engineering control measures such as the isolation or enclosure of the process, the introduction of process or equipment changes to minimise release or contact, and the use of properly designed ventilation systems, should be adopted to control hazardous materials at source

Personal protective equipment

Eye Protection Goggles (European standard - EN 166)

Hand Protection Protective gloves

Glove material	Breakthrough time	Glove thickness	EU standard	Glove comments
Viton (R)	See manufacturers	-	EN 374	(minimum requirement)
	recommendations			

Skin and body protection Long sleeved clothing

Inspect gloves before use.

Please observe the instructions regarding permeability and breakthrough time which are provided by the supplier of the gloves. (Refer to manufacturer/supplier for information)

Xylenes, mixture of isomers Revision Date 04-Jun-2018

Ensure gloves are suitable for the task: Chemical compatability, Dexterity, Operational conditions, User susceptibility, e.g. sensitisation effects, also take into consideration the specific local conditions under which the product is used, such as the danger of cuts, abrasion.

Remove gloves with care avoiding skin contamination.

Respiratory ProtectionWhen workers are facing concentrations above the exposure limit they must use

appropriate certified respirators.

To protect the wearer, respiratory protective equipment must be the correct fit and be used

and maintained properly

Large scale/emergency use Use a NIOSH/MSHA or European Standard EN 136 approved respirator if exposure limits

are exceeded or if irritation or other symptoms are experienced

Recommended Filter type: Organic gases and vapours filter Type A Brown conforming to

EN14387

Small scale/Laboratory use Use a NIOSH/MSHA or European Standard EN 149:2001 approved respirator if exposure

limits are exceeded or if irritation or other symptoms are experienced.

Recommended half mask:- Valve filtering: EN405; or; Half mask: EN140; plus filter, EN

141

When RPE is used a face piece Fit Test should be conducted

Environmental exposure controls Prevent product from entering drains. Do not allow material to contaminate ground water

system. Local authorities should be advised if significant spillages cannot be contained.

SECTION 9: PHYSICAL AND CHEMICAL PROPERTIES

9.1. Information on basic physical and chemical properties

Appearance

Physical State Liquid

Odor
Odor Threshold
PH
No information available
No data available
No information available
No information available
Acc / -29.2 °F
Softening Point
No data available

Boiling Point/Range 136 - 140 °C / 276.8 - 284 °F @ 760 mmHg

Flash Point 23 °C / 73.4 °F Method - No information available

Evaporation Rate No data available

Flammability (solid,gas) Not applicable Liquid

Explosion Limits No data available

Vapor Pressure No data available Vapor Density No data available

Vapor Density No data available (Air = 1.0)

Specific Gravity / Density 0.865

Bulk Density Not applicable Liquid

Water Solubility Insoluble

Solubility in other solvents No information available

Partition Coefficient (n-octanol/water)

Component log Pow Xylenes (o-, m-, p- isomers) 3.15

Autoignition Temperature
Decomposition Temperature
Viscosity

No data available
No data available
No data available

Explosive Properties No information available explosive air/vapour mixtures possible

Oxidizing Properties No information available

9.2. Other information

Molecular Formula C8 H10

ACR38394

Xylenes, mixture of isomers Revision Date 04-Jun-2018

Molecular Weight 106.17

SECTION 10: STABILITY AND REACTIVITY

10.1. Reactivity

None known, based on information available

10.2. Chemical stability

Stable under normal conditions.

10.3. Possibility of hazardous reactions

Hazardous PolymerizationNo information available.Hazardous ReactionsNone under normal processing.

10.4. Conditions to avoid

Keep away from open flames, hot surfaces and sources of ignition.

10.5. Incompatible materials

None known.

10.6. Hazardous decomposition products

None under normal use conditions.

SECTION 11: TOXICOLOGICAL INFORMATION

11.1. Information on toxicological effects

Product Information

(a) acute toxicity;

Oral Based on available data, the classification criteria are not met

DermalCategory 4InhalationCategory 4

Component	LD50 Oral	LD50 Dermal	LC50 Inhalation
Xylenes (o-, m-, p- isomers)	LD50 = 3500 mg/kg (Rat)		29.08 mg/L [MOE Risk
			Assessment Vol.1, 20021

(b) skin corrosion/irritation; Category 2

(c) serious eye damage/irritation; Category 2

(d) respiratory or skin sensitization;

RespiratorySkin
Based on available data, the classification criteria are not met
Based on available data, the classification criteria are not met

(e) germ cell mutagenicity; Based on available data, the classification criteria are not met

(f) carcinogenicity; Based on available data, the classification criteria are not met

There are no known carcinogenic chemicals in this product

(g) reproductive toxicity; Based on available data, the classification criteria are not met

Xylenes, mixture of isomers Revision Date 04-Jun-2018

(h) STOT-single exposure; Category 3

Results / Target organs Respiratory system.

(i) STOT-repeated exposure; Category 2

Target Organs No information available.

(j) aspiration hazard; Category 1

Symptoms / effects,both acute and Symptoms of overexposure may be headache, dizziness, tiredness, nausea and vomiting delayed

SECTION 12: ECOLOGICAL INFORMATION

12.1. Toxicity

Ecotoxicity effectsThe product contains following substances which are hazardous for the environment.

Contains a substance which is:. Very toxic to aquatic organisms.

Component	Freshwater Fish	Water Flea	Freshwater Algae	Microtox
Xylenes (o-, m-, p- isomers)		EC50: = 3.82 mg/L, 48h		EC50 = 0.0084 mg/L 24
	96h flow-through	(water flea)		h h
	(Lepomis macrochirus)			
	LC50: = 19 mg/L, 96h	(Gammarus lacustris)		
	(Lepomis macrochirus)			
	LC50: 7.711 - 9.591			
	mg/L, 96h static			
	(Lepomis macrochirus)			
	LC50: 23.53 - 29.97			
	mg/L, 96h static			
	(Pimephales promelas)			
	LC50: = 780 mg/L, 96h			
	semi-static (Cyprinus			
	carpio)			
	LC50: > 780 mg/L, 96h			
	(Cyprinus carpio)			
	LC50: 30.26 - 40.75			
	mg/L, 96h static			
	(Poecilia reticulata)			
	LC50: 13.5 - 17.3 mg/L,			
	96h (Oncorhynchus			
	mykiss)			
	LC50: = 13.4 mg/L, 96h			
	flow-through			
	(Pimephales promelas)			
	LC50: 2.661 - 4.093			1
	mg/L, 96h static			[
	(Oncorhynchus mykiss)			

12.2. Persistence and degradability

Persistence Persistence is unlikely.

Degradation in sewageContains substances known to be hazardous to the environment or not degradable in waste

treatment plant water treatment plants.

12.3. Bioaccumulative potential Bioaccumulation is unlikely

Component	log Pow	Bioconcentration factor (BCF)
Xylenes (o-, m-, p- isomers)	3.15	0.6 - 15

Xylenes, mixture of isomers

Spillage unlikely to penetrate soil The product is insoluble and floats on water Is not likely 12.4. Mobility in soil

mobile in the environment due its low water solubility.

12.5. Results of PBT and vPvB

assessment

No data available for assessment.

12.6. Other adverse effects

Endocrine Disruptor Information Persistent Organic Pollutant Ozone Depletion Potential

This product does not contain any known or suspected endocrine disruptors

This product does not contain any known or suspected substance This product does not contain any known or suspected substance

SECTION 13: DISPOSAL CONSIDERATIONS

13.1. Waste treatment methods

Waste from Residues / Unused

Products

Waste is classified as hazardous. Dispose of in accordance with the European Directives on waste and hazardous waste. Dispose of in accordance with local regulations.

Contaminated Packaging

Dispose of this container to hazardous or special waste collection point. Empty containers retain product residue, (liquid and/or vapor), and can be dangerous. Keep product and

empty container away from heat and sources of ignition.

European Waste Catalogue (EWC)

According to the European Waste Catalogue, Waste Codes are not product specific, but

application specific.

Other Information

Do not dispose of waste into sewer. Waste codes should be assigned by the user based on the application for which the product was used. Can be incinerated, when in compliance with local regulations. Do not let this chemical enter the environment. Do not empty into

drains.

SECTION 14: TRANSPORT INFORMATION

IMDG/IMO

14.1. UN number UN1307 14.2. UN proper shipping name **XYLENES**

14.3. Transport hazard class(es) 14.4. Packing group Ш

ADR

14.1. UN number UN1307 **XYLENES** 14.2. UN proper shipping name

14.3. Transport hazard class(es) 14.4. Packing group Ш

IATA

14.1. UN number UN1307 14.2. UN proper shipping name

14.3. Transport hazard class(es)

XYLENES

14.4. Packing group Ш

No hazards identified 14.5. Environmental hazards

14.6. Special precautions for user No special precautions required

ACR38394

Revision Date 04-Jun-2018

14.7. Transport in bulk according to Not applicable, packaged goods Annex II of MARPOL73/78 and the IBC Code

SECTION 15: REGULATORY INFORMATION

15.1. Safety, health and environmental regulations/legislation specific for the substance or mixture

X = listed.International Inventories

Component	EINECS	ELINCS	NLP	TSCA	DSL	NDSL	PICCS	ENCS	IECSC	AICS	KECL
Xylenes (o-, m-, p- isomers)	215-535-7	-		Х	Х	-	Χ	Χ	Χ	Χ	Х

National Regulations

Component	Germany - Water Classification (VwVwS)	Germany - TA-Luft Class
Xylenes (o-, m-, p- isomers)	WGK 2	

Component	France - INRS (Tables of occupational diseases)
Xylenes (o-, m-, p- isomers)	Tableaux des maladies professionnelles (TMP) - RG 4bis,RG 84

Take note of Control of Substances Hazardous to Health Regulations (COSHH) 2002 and 2005 Amendment.

15.2. Chemical safety assessment

A Chemical Safety Assessment/Report (CSA/CSR) has not been conducted

SECTION 16: OTHER INFORMATION

Full text of H-Statements referred to under sections 2 and 3

H304 - May be fatal if swallowed and enters airways

H312 - Harmful in contact with skin

H332 - Harmful if inhaled

H315 - Causes skin irritation

H319 - Causes serious eye irritation

H335 - May cause respiratory irritation

H373 - May cause damage to organs through prolonged or repeated exposure

H412 - Harmful to aquatic life with long lasting effects

H226 - Flammable liquid and vapor

Legend

CAS - Chemical Abstracts Service

TSCA - United States Toxic Substances Control Act Section 8(b) Inventory

EINECS/ELINCS - European Inventory of Existing Commercial Chemical DSL/NDSL - Canadian Domestic Substances List/Non-Domestic Substances/EU List of Notified Chemical Substances

PICCS - Philippines Inventory of Chemicals and Chemical Substances

IECSC - Chinese Inventory of Existing Chemical Substances **KECL** - Korean Existing and Evaluated Chemical Substances **ENCS** - Japanese Existing and New Chemical Substances AICS - Australian Inventory of Chemical Substances NZIoC - New Zealand Inventory of Chemicals

WEL - Workplace Exposure Limit

ACGIH - American Conference of Governmental Industrial Hygienists

DNEL - Derived No Effect Level

RPE - Respiratory Protective Equipment LC50 - Lethal Concentration 50% NOEC - No Observed Effect Concentration

PBT - Persistent, Bioaccumulative, Toxic

TWA - Time Weighted Average

IARC - International Agency for Research on Cancer

PNEC - Predicted No Effect Concentration

LD50 - Lethal Dose 50%

Substances List

EC50 - Effective Concentration 50% POW - Partition coefficient Octanol:Water vPvB - very Persistent, very Bioaccumulative

Xylenes, mixture of isomers

Revision Date 04-Jun-2018

ADR - European Agreement Concerning the International Carriage of

Dangerous Goods by Road

IMO/IMDG - International Maritime Organization/International Maritime

Dangerous Goods Code

OECD - Organisation for Economic Co-operation and Development

BCF - Bioconcentration factor

ICAO/IATA - International Civil Aviation Organization/International Air Transport Association

MARPOL - International Convention for the Prevention of Pollution from

Ships

ATE - Acute Toxicity Estimate VOC - Volatile Organic Compounds

Kev literature references and sources for data

Suppliers safety data sheet, Chemadvisor - LOLI, Merck index, RTECS

Training Advice

Chemical hazard awareness training, incorporating labelling, Safety Data Sheets (SDS), Personal Protective Equipment (PPE) and hygiene.

Use of personal protective equipment, covering appropriate selection, compatibility, breakthrough thresholds, care, maintenance, fit and standards.

First aid for chemical exposure, including the use of eye wash and safety showers.

Chemical incident response training.

Fire prevention and fighting, identifying hazards and risks, static electricity, explosive atmospheres posed by vapours and dusts.

Creation Date 31-May-2018 04-Jun-2018 **Revision Date**

Revision Summary SDS sections updated, 2, 3.

Disclaimer

The information provided in this Safety Data Sheet is correct to the best of our knowledge, information and belief at the date of its publication. The information given is designed only as a guidance for safe handling, use, processing, storage, transportation, disposal and release and is not to be considered a warranty or quality specification. The information relates only to the specific material designated and may not be valid for such material used in combination with any other materials or in any process, unless specified in the text

End of Safety Data Sheet

ACR38394



Creation Date 26-Sep-2009 Revision Date 23-Jan-2018 Revision Number 4

1. Identification

Product Name m-Xylene

Cat No.: AC610470000; AC610471000

CAS-No 108-38-3

Synonyms 1,3-Dimethylbenzene

Recommended Use Laboratory chemicals.

Uses advised against

Not for food, drug, pesticide or biocidal product use

Details of the supplier of the safety data sheet

Company

Fisher Scientific Acros Organics
One Reagent Lane
Fair Lawn, NJ 07410 Fair Lawn, NJ 07410

Tel: (201) 796-7100

Emergency Telephone Number

For information **US** call: 001-800-ACROS-01 / **Europe** call: +32 14 57 52 11 Emergency Number **US**:001-201-796-7100 / **Europe**: +32 14 57 52 99 **CHEMTREC** Tel. No.**US**:001-800-424-9300 / **Europe**:001-703-527-3887

2. Hazard(s) identification

Classification

This chemical is considered hazardous by the 2012 OSHA Hazard Communication Standard (29 CFR 1910.1200)

Flammable liquids

Acute dermal toxicity

Acute Inhalation Toxicity - Vapors

Skin Corrosion/irritation

Serious Eye Damage/Eye Irritation

Category 2

Category 2

Category 2

Label Elements

Signal Word

Warning

Hazard Statements

Flammable liquid and vapor Harmful in contact with skin Causes skin irritation Causes serious eye irritation Harmful if inhaled

m-Xylene Revision Date 23-Jan-2018



Precautionary Statements

Prevention

Wear protective gloves/protective clothing/eye protection/face protection

Avoid breathing dust/fume/gas/mist/vapors/spray

Use only outdoors or in a well-ventilated area

Wash face, hands and any exposed skin thoroughly after handling

Keep away from heat/sparks/open flames/hot surfaces. - No smoking

Keep container tightly closed

Ground/bond container and receiving equipment

Use explosion-proof electrical/ventilating/lighting/equipment

Use only non-sparking tools

Take precautionary measures against static discharge

Inhalation

IF INHALED: Remove victim to fresh air and keep at rest in a position comfortable for breathing

Call a POISON CENTER or doctor/physician if you feel unwell

Skin

Call a POISON CENTER or doctor/physician if you feel unwell

If skin irritation occurs: Get medical advice/attention

IF ON SKIN (or hair): Take off immediately all contaminated clothing. Rinse skin with water/shower

Wash contaminated clothing before reuse

Eves

IF IN EYES: Rinse cautiously with water for several minutes. Remove contact lenses, if present and easy to do. Continue rinsing If eye irritation persists: Get medical advice/attention

Fire

In case of fire: Use CO2, dry chemical, or foam for extinction

Storage

Store in a well-ventilated place. Keep cool

Disposal

Dispose of contents/container to an approved waste disposal plant

Hazards not otherwise classified (HNOC)

None identified

3. Composition/Information on Ingredients

Component	CAS-No	Weight %	
m-Xylene	108-38-3	>95	

4. First-aid measures

Eye Contact Rinse immediately with plenty of water, also under the eyelids, for at least 15 minutes.

Immediate medical attention is required.

Skin Contact Wash off immediately with plenty of water for at least 15 minutes. Immediate medical

attention is required.

Inhalation Move to fresh air. Do not use mouth-to-mouth method if victim ingested or inhaled the

substance; give artificial respiration with the aid of a pocket mask equipped with a one-way valve or other proper respiratory medical device. Immediate medical attention is required. If

not breathing, give artificial respiration.

Revision Date 23-Jan-2018 m-Xylene

Ingestion Do not induce vomiting. Call a physician or Poison Control Center immediately.

Most important symptoms and

effects **Notes to Physician** Breathing difficulties. Symptoms of overexposure may be headache, dizziness, tiredness, nausea and vomiting

Treat symptomatically

Fire-fighting measures

Use water spray, alcohol-resistant foam, dry chemical or carbon dioxide. Cool closed **Suitable Extinguishing Media**

containers exposed to fire with water spray.

Unsuitable Extinguishing Media No information available

25 °C / 77 °F **Flash Point**

Method -No information available

465 °C / 869 °F **Autoignition Temperature**

Explosion Limits

Upper 7.0% 1.1% Lower

Sensitivity to Mechanical Impact No information available Sensitivity to Static Discharge No information available

Specific Hazards Arising from the Chemical

Flammable. Containers may explode when heated. Vapors may form explosive mixtures with air. Vapors may travel to source of ignition and flash back.

Hazardous Combustion Products

Carbon monoxide (CO) Carbon dioxide (CO2)

Protective Equipment and Precautions for Firefighters

As in any fire, wear self-contained breathing apparatus pressure-demand, MSHA/NIOSH (approved or equivalent) and full protective gear. Thermal decomposition can lead to release of irritating gases and vapors.

NFPA

Health	Flammability	Instability	Physical hazards
2	3	0	N/A

Accidental release measures

Use personal protective equipment. Remove all sources of ignition. Take precautionary **Personal Precautions**

measures against static discharges.

Do not flush into surface water or sanitary sewer system. **Environmental Precautions**

Up

Methods for Containment and Clean Soak up with inert absorbent material. Keep in suitable, closed containers for disposal. Remove all sources of ignition. Use spark-proof tools and explosion-proof equipment. Take

precautionary measures against static discharges.

7. Handling and storage

Wear personal protective equipment. Do not get in eyes, on skin, or on clothing. Avoid Handling

ingestion and inhalation. Keep away from open flames, hot surfaces and sources of ignition. Use only non-sparking tools. Take precautionary measures against static discharges.

Keep containers tightly closed in a dry, cool and well-ventilated place. Flammables area. **Storage**

Keep away from heat and sources of ignition.

8. Exposure controls / personal protection

Exposure Guidelines

m-Xylene Revision Date 23-Jan-2018

Component	ACGIH TLV	OSHA PEL	NIOSH IDLH	Mexico OEL (TWA)
m-Xylene	TWA: 100 ppm		IDLH: 900 ppm	TWA: 100 ppm
	STEL: 150 ppm		TWA: 100 ppm	TWA: 435 mg/m ³
			TWA: 435 mg/m ³	STEL: 150 ppm
			STEL: 150 ppm	STEL: 655 mg/m ³
			STEL: 655 mg/m ³	_

Legend

ACGIH - American Conference of Governmental Industrial Hygienists

NIOSH IDLH: The National Institute for Occupational Safety and Health Immediately Dangerous to Life or Health

Engineering Measures Ensure that eyewash stations and safety showers are close to the workstation location.

Ensure adequate ventilation, especially in confined areas. Use explosion-proof

electrical/ventilating/lighting/equipment.

Personal Protective Equipment

Eye/face Protection Wear appropriate protective eyeglasses or chemical safety goggles as described by

OSHA's eye and face protection regulations in 29 CFR 1910.133 or European Standard

EN166.

Skin and body protectionWear appropriate protective gloves and clothing to prevent skin exposure.

Respiratory Protection Follow the OSHA respirator regulations found in 29 CFR 1910.134 or European Standard

EN 149. Use a NIOSH/MSHA or European Standard EN 149 approved respirator if exposure limits are exceeded or if irritation or other symptoms are experienced.

Hygiene Measures Handle in accordance with good industrial hygiene and safety practice.

9. Physical and chemical properties

Physical StateLiquidAppearanceColorlessOdoraromatic

Odor ThresholdNo information availablepHNo information available

Melting Point/Range -48 °C / -54.4 °F

Boiling Point/Range 139 - 139 °C / 282.2 - 282.2 °F

Flash Point 25 °C / 77 °F

Evaporation Rate 0.7

Flammability (solid,gas) Not applicable

Flammability or explosive limits

 Upper
 7.0%

 Lower
 1.1%

Vapor Pressure 8 mbar @ 20 °C

Vapor Density3.66Specific Gravity0.864

Solubilityslightly solublePartition coefficient; n-octanol/waterNo data availableAutoignition Temperature465 °C / 869 °FDecomposition TemperatureNo information available

Viscosity 0.62 mPa.s at 20 °C Molecular Formula C8 H10

Molecular Weight Control

10. Stability and reactivity

Reactive Hazard None known, based on information available

Revision Date 23-Jan-2018 m-Xylene

Stability Stable under normal conditions.

Conditions to Avoid Incompatible products. Excess heat. Keep away from open flames, hot surfaces and

sources of ignition.

Strong oxidizing agents, Strong acids **Incompatible Materials**

Hazardous Decomposition Products Carbon monoxide (CO), Carbon dioxide (CO2)

Hazardous Polymerization Hazardous polymerization does not occur.

Hazardous Reactions None under normal processing.

11. Toxicological information

Acute Toxicity

Product Information

Component Information

Component	LD50 Oral	LD50 Dermal	LC50 Inhalation
m-Xylene	LD50 = 5 g/kg (Rat)	LD50 = 12.18 g/kg(Rabbit) LD50 = 14100 μL/kg(Rabbit)	Not listed

Toxicologically Synergistic

Products

No information available

Delayed and immediate effects as well as chronic effects from short and long-term exposure

Irritation Irritating to eyes and skin

Sensitization No information available

Carcinogenicity The table below indicates whether each agency has listed any ingredient as a carcinogen.

Component	CAS-No	IARC	NTP	ACGIH	OSHA	Mexico
m-Xylene	108-38-3	Not listed				

Mutagenic Effects No information available

Reproductive Effects No information available.

No information available. **Developmental Effects**

Teratogenicity No information available.

STOT - single exposure None known STOT - repeated exposure None known

No information available **Aspiration hazard**

delayed

Endocrine Disruptor Information No information available

Other Adverse Effects The toxicological properties have not been fully investigated.

12. Ecological information

Symptoms / effects, both acute and Symptoms of overexposure may be headache, dizziness, tiredness, nausea and vomiting

Ecotoxicity

The product contains following substances which are hazardous for the environment. Contains a substance which is:. Toxic to aquatic organisms.

m-Xylene Revision Date 23-Jan-2018

ater Flea
1 - 5.0 mg/L, 48h aphnia magna)

Persistence and Degradability

Persistence is unlikely

Bioaccumulation/ Accumulation

No information available.

Mobility

Will likely be mobile in the environment due to its volatility. Is not likely mobile in the environment due its low water solubility.

Component	log Pow

13. Disposal considerations

Waste Disposal Methods

Chemical waste generators must determine whether a discarded chemical is classified as a hazardous waste. Chemical waste generators must also consult local, regional, and national hazardous waste regulations to ensure complete and accurate classification.

3.2

14. Transport information

DOT

UN-No UN1307
Proper Shipping Name XYLENES

m-Xylene

Hazard Class 3
Packing Group III

<u>TDG</u>

UN-No UN1307 Proper Shipping Name XYLENES

Hazard Class 3
Packing Group

IATA

UN-No UN1307 Proper Shipping Name XYLENES

Hazard Class 3
Packing Group III

IMDG/IMO

UN-No UN1307
Proper Shipping Name XYLENES
Hazard Class

Hazard Class 3
Packing Group III

15. Regulatory information

All of the components in the product are on the following Inventory lists: X = listed

International Inventories

Component	TSCA	DSL	NDSL	EINECS	ELINCS	NLP	PICCS	ENCS	AICS	IECSC	KECL
m-Xylene	Х	Х	-	203-576-3	-		Χ	Χ	Χ	Χ	Χ

Legend:

- X Listed
- E Indicates a substance that is the subject of a Section 5(e) Consent order under TSCA.
- F Indicates a substance that is the subject of a Section 5(f) Rule under TSCA.
- N Indicates a polymeric substance containing no free-radical initiator in its inventory name but is considered to cover the designated

m-Xylene Revision Date 23-Jan-2018

polymer made with any free-radical initiator regardless of the amount used.

- P Indicates a commenced PMN substance
- R Indicates a substance that is the subject of a Section 6 risk management rule under TSCA.
- S Indicates a substance that is identified in a proposed or final Significant New Use Rule
- T Indicates a substance that is the subject of a Section 4 test rule under TSCA.
- XU Indicates a substance exempt from reporting under the Inventory Update Rule, i.e. Partial Updating of the TSCA Inventory Data Base Production and Site Reports (40 CFR 710(B).
- Y1 Indicates an exempt polymer that has a number-average molecular weight of 1,000 or greater.
- Y2 Indicates an exempt polymer that is a polyester and is made only from reactants included in a specified list of low concern reactants that comprises one of the eligibility criteria for the exemption rule.

U.S. Federal Regulations

TSCA 12(b)

Not applicable

SARA 313

Component	CAS-No	Weight %	SARA 313 - Threshold Values %
m-Xylene	108-38-3	>95	1.0

SARA 311/312 Hazard Categories

See section 2 for more information

CWA (Clean Water Act)

	Component	CWA - Hazardous Substances		CWA - Reportable Quantities	CWA - Toxic Pollutants	CWA - Priority Pollutants
	m-Xylene		Χ	-	-	-

Clean Air Act

Component	HAPS Data	Class 1 Ozone Depletors	Class 2 Ozone Depletors
m-Xylene	X		-

OSHA Occupational Safety and Health Administration Not applicable

CERCLA

This material, as supplied, contains one or more substances regulated as a hazardous substance under the Comprehensive Environmental Response Compensation and Liability Act (CERCLA) (40 CFR 302)

Component	Hazardous Substances RQs	CERCLA EHS RQs	
m-Xylene	1000 lb	-	

California Proposition 65

This product does not contain any Proposition 65 chemicals

U.S. State Right-to-Know

Regulations

Component	Massachusetts	New Jersey	Pennsylvania	Illinois	Rhode Island
m-Xylene	X	X	X	Χ	-

U.S. Department of Transportation

Reportable Quantity (RQ): N
DOT Marine Pollutant N
DOT Severe Marine Pollutant N

U.S. Department of Homeland Security

This product does not contain any DHS chemicals.

Other International Regulations

Mexico - Grade No information available

16. Other information

m-Xylene Revision Date 23-Jan-2018

Prepared By Regulatory Affairs

Thermo Fisher Scientific

Email: EMSDS.RA@thermofisher.com

 Creation Date
 26-Sep-2009

 Revision Date
 23-Jan-2018

 Print Date
 23-Jan-2018

Revision Summary

This document has been updated to comply with the US OSHA HazCom 2012 Standard

replacing the current legislation under 29 CFR 1910.1200 to align with the Globally

Harmonized System of Classification and Labeling of Chemicals (GHS).

Disclaimer

The information provided in this Safety Data Sheet is correct to the best of our knowledge, information and belief at the date of its publication. The information given is designed only as a guidance for safe handling, use, processing, storage, transportation, disposal and release and is not to be considered a warranty or quality specification. The information relates only to the specific material designated and may not be valid for such material used in combination with any other materials or in any process, unless specified in the text

End of SDS



SAFETY DATA SHEET

Creation Date 26-Sep-2009 Revision Date 26-Jan-2018 **Revision Number** 6

1. Identification

Product Name Mesitylene

Cat No.: AC125580000; AC125580010; AC125580025; AC125580050;

AC125582500

CAS-No 108-67-8

1,3,5-Trimethylbenzene **Synonyms**

Recommended Use Laboratory chemicals.

Not for food, drug, pesticide or biocidal product use Uses advised against

Details of the supplier of the safety data sheet

Company

Acros Organics Fisher Scientific One Reagent Lane One Reagent Lane Fair Lawn, NJ 07410 Fair Lawn, NJ 07410

Tel: (201) 796-7100

Emergency Telephone Number

For information US call: 001-800-ACROS-01 / Europe call: +32 14 57 52 11 Emergency Number US:001-201-796-7100 / Europe: +32 14 57 52 99 CHEMTREC Tel. No.US:001-800-424-9300 / Europe:001-703-527-3887

2. Hazard(s) identification

Classification

This chemical is considered hazardous by the 2012 OSHA Hazard Communication Standard (29 CFR 1910.1200)

Flammable liquids Category 3 Skin Corrosion/irritation Category 2 Serious Eye Damage/Eye Irritation Category 2 Specific target organ toxicity (single exposure) Category 3 Target Organs - Respiratory system, Central nervous system (CNS).

Aspiration Toxicity Category 1

Label Elements

Signal Word

Danger

Hazard Statements

Flammable liquid and vapor May be fatal if swallowed and enters airways Causes skin irritation Causes serious eye irritation May cause respiratory irritation May cause drowsiness or dizziness



Precautionary Statements

Prevention

Wash face, hands and any exposed skin thoroughly after handling

Wear protective gloves/protective clothing/eye protection/face protection

Do not breathe dust/fume/gas/mist/vapors/spray

Use only outdoors or in a well-ventilated area

Keep away from heat/sparks/open flames/hot surfaces. - No smoking

Keep container tightly closed

Ground/bond container and receiving equipment

Use explosion-proof electrical/ventilating/lighting/equipment

Use only non-sparking tools

Take precautionary measures against static discharge

Keep cool

Response

Get medical attention/advice if you feel unwell

Inhalation

IF INHALED: Remove victim to fresh air and keep at rest in a position comfortable for breathing

Call a POISON CENTER or doctor/physician if you feel unwell

Skin

If skin irritation occurs: Get medical advice/attention

IF ON SKIN (or hair): Take off immediately all contaminated clothing. Rinse skin with water/shower

Wash contaminated clothing before reuse

Eves

IF IN EYES: Rinse cautiously with water for several minutes. Remove contact lenses, if present and easy to do. Continue rinsing If eye irritation persists: Get medical advice/attention

Ingestion

IF SWALLOWED: Immediately call a POISON CENTER or doctor/physician

Do NOT induce vomiting

Fire

In case of fire: Use CO2, dry chemical, or foam for extinction

Storage

Store locked up

Store in a well-ventilated place. Keep container tightly closed

Disposal

Dispose of contents/container to an approved waste disposal plant

Hazards not otherwise classified (HNOC)

Toxic to aquatic life with long lasting effects

3. Composition/Information on Ingredients

Component	CAS-No	Weight %
1,3,5-Trimethylbenzene	108-67-8	97-99

4. First-aid measures

General Advice If symptoms persist, call a physician.

Eye Contact Rinse immediately with plenty of water, also under the eyelids, for at least 15 minutes. Get

Revision Date 26-Jan-2018 Mesitylene

medical attention.

Skin Contact Wash off immediately with soap and plenty of water while removing all contaminated

clothes and shoes. Obtain medical attention.

Inhalation Move to fresh air. If breathing is difficult, give oxygen. Obtain medical attention. Risk of

serious damage to the lungs.

Clean mouth with water and drink afterwards plenty of water. Do not induce vomiting. Call a Ingestion

physician or Poison Control Center immediately. If vomiting occurs naturally, have victim

lean forward.

Most important symptoms and

effects

. Breathing difficulties. Vapors may cause drowsiness and dizziness: Symptoms may be delayed: Symptoms of overexposure may be headache, dizziness, tiredness, nausea and

vomiting

Treat symptomatically **Notes to Physician**

Fire-fighting measures

Use water spray, alcohol-resistant foam, dry chemical or carbon dioxide. Cool closed Suitable Extinguishing Media

containers exposed to fire with water spray.

Unsuitable Extinguishing Media No information available

44 °C / 111.2 °F **Flash Point**

Method -No information available

Autoignition Temperature 550 °C / 1022 °F

Explosion Limits

Upper 6.00% Lower 1.00%

Sensitivity to Mechanical Impact No information available Sensitivity to Static Discharge No information available

Specific Hazards Arising from the Chemical

Flammable. Containers may explode when heated. Vapors may form explosive mixtures with air. Vapors may travel to source of ignition and flash back.

Hazardous Combustion Products

Carbon monoxide (CO) Carbon dioxide (CO2)

Protective Equipment and Precautions for Firefighters

As in any fire, wear self-contained breathing apparatus pressure-demand, MSHA/NIOSH (approved or equivalent) and full protective gear.

NFPA

Health **Flammability** Instability Physical hazards 3 2 N/A

6. Accidental release measures

Ensure adequate ventilation. Use personal protective equipment. Remove all sources of **Personal Precautions**

ignition. Take precautionary measures against static discharges.

Environmental Precautions Do not flush into surface water or sanitary sewer system. See Section 12 for additional

ecological information. Avoid release to the environment. Collect spillage.

Up

Methods for Containment and Clean Soak up with inert absorbent material. Keep in suitable, closed containers for disposal. Remove all sources of ignition. Use spark-proof tools and explosion-proof equipment. Take

precautionary measures against static discharges.

7. Handling and storage

Handling Wear personal protective equipment. Ensure adequate ventilation. Do not get in eyes, on

skin, or on clothing. Avoid ingestion and inhalation. Keep away from open flames, hot surfaces and sources of ignition. Use only non-sparking tools. Take precautionary

measures against static discharges. Use explosion-proof equipment.

Storage Keep containers tightly closed in a dry, cool and well-ventilated place. Keep away from heat

and sources of ignition. Flammables area.

8. Exposure controls / personal protection

Exposure Guidelines

Component	ACGIH TLV	OSHA PEL	NIOSH IDLH	Mexico OEL (TWA)
1,3,5-Trimethylbenzene			TWA: 25 ppm	
			TWA: 125 mg/m ³	

Legend

NIOSH IDLH: The National Institute for Occupational Safety and Health Immediately Dangerous to Life or Health

Engineering Measures Ensure adequate ventilation, especially in confined areas. Ensure that eyewash stations

and safety showers are close to the workstation location. Use explosion-proof

electrical/ventilating/lighting/equipment.

Personal Protective Equipment

Eye/face Protection Tightly fitting safety goggles. Face-shield.

Skin and body protection Long sleeved clothing.

Respiratory Protection Follow the OSHA respirator regulations found in 29 CFR 1910.134 or European Standard

EN 149. Use a NIOSH/MSHA or European Standard EN 149 approved respirator if exposure limits are exceeded or if irritation or other symptoms are experienced.

Hygiene Measures Handle in accordance with good industrial hygiene and safety practice.

9. Physical and chemical properties

Physical StateLiquidAppearanceColorlessOdoraromatic

Odor Threshold
pHNo information available
No information available

Melting Point/Range -45 °C / -49 °F

Boiling Point/Range 163 - 166 °C / 325.4 - 330.8 °F @ 760 mmHq

Flash Point 44 °C / 111.2 °F Evaporation Rate No information available

Flammability (solid,gas)
Not applicable
Flammability or explosive limits

Upper 6.00% Lower 1.00%

 Vapor Pressure
 2.5 mbar @ 20 °C

 Vapor Density
 4.1 (Air = 1.0)

 Specific Gravity
 0.868

Solubility slightly soluble
Partition coefficient; n-octanol/water No data available

Autoignition Temperature

Autoignition Temperature

No data available

550 °C / 1022 °F

No information available

Revision Date 26-Jan-2018 Mesitylene

Viscosity No information available

Molecular Formula C9 H12 **Molecular Weight** 120.19

10. Stability and reactivity

Reactive Hazard None known, based on information available

Stability Stable under normal conditions.

Conditions to Avoid Incompatible products. Excess heat. Keep away from open flames, hot surfaces and

sources of ignition.

Strong oxidizing agents, Nitric acid **Incompatible Materials**

Hazardous Decomposition Products Carbon monoxide (CO), Carbon dioxide (CO2)

Hazardous Polymerization Hazardous polymerization does not occur.

Hazardous Reactions None under normal processing.

11. Toxicological information

Acute Toxicity

Product Information No acute toxicity information is available for this product

Component Information

	Component	LD50 Oral	LD50 Dermal	LC50 Inhalation
1,3,	5-Trimethylbenzene	LD50 = 5000 mg/kg (Rat)	Not listed	LC50 = 24 g/m ³ (Rat) 4 h
1				

No information available **Toxicologically Synergistic**

Products

Delayed and immediate effects as well as chronic effects from short and long-term exposure

Irritating to eyes, respiratory system and skin Irritation

Sensitization No information available

Carcinogenicity The table below indicates whether each agency has listed any ingredient as a carcinogen.

Component	CAS-No	IARC	NTP	ACGIH	OSHA	Mexico
1,3,5-Trimethylbenzen	108-67-8	Not listed				
e						

Mutagenic Effects Not mutagenic in AMES Test

Reproductive Effects No information available. No information available. **Developmental Effects**

Teratogenicity No information available.

Respiratory system Central nervous system (CNS) STOT - single exposure

STOT - repeated exposure None known

Aspiration hazard Category 1

Symptoms / effects,both acute and Vapors may cause drowsiness and dizziness: Symptoms may be delayed: Symptoms of

delayed

overexposure may be headache, dizziness, tiredness, nausea and vomiting

Endocrine Disruptor Information No information available

Other Adverse Effects

The toxicological properties have not been fully investigated.

12. Ecological information

Ecotoxicity

Toxic to aquatic organisms, may cause long-term adverse effects in the aquatic environment. The product contains following substances which are hazardous for the environment.

Component	Freshwater Algae	Freshwater Fish	Microtox	Water Flea
1,3,5-Trimethylbenzene	Not listed	LC50: = 3.48 mg/L, 96h (Pimephales promelas)	Not listed	EC50: = 50 mg/L, 24h (Daphnia magna)

Persistence and Degradability Soluble in water Persistence is unlikely based on information available.

Bioaccumulation/ AccumulationNo information available.

Mobility Will likely be mobile in the environment due to its water solubility.

13. Disposal considerations

Waste Disposal Methods

Chemical waste generators must determine whether a discarded chemical is classified as a hazardous waste. Chemical waste generators must also consult local, regional, and national hazardous waste regulations to ensure complete and accurate classification.

14. Transport information

DOT

UN-No UN2325

Proper Shipping Name 1,3,5-TRIMETHYLBENZENE

Hazard Class 3
Packing Group III

TDG

UN-No UN2325

Proper Shipping Name 1,3,5-TRIMETHYLBENZENE

Hazard Class 3
Packing Group III

IATA

UN-No UN2325

Proper Shipping Name 1,3,5-TRIMETHYLBENZENE

Hazard Class 3
Packing Group

IMDG/IMO

UN-No UN2325

Proper Shipping Name 1,3,5-TRIMETHYLBENZENE

Hazard Class 3 Packing Group III

15. Regulatory information

All of the components in the product are on the following Inventory lists: Australia Complete Regulatory Information contained in following SDS's X = listed China Canada The product is classified and labeled according to EC directives or corresponding national laws The product is classified and labeled in accordance with Directive 1999/45/EC Europe TSCA Korea Philippines Japan U.S.A. (TSCA) Canada (DSL/NDSL) Europe (EINECS/ELINCS/NLP) Australia (AICS) Korea (ECL) China (IECSC) Japan (ENCS) Philippines (PICCS)

International Inventories

Component	TSCA	DSL	NDSL	EINECS	ELINCS	NLP	PICCS	ENCS	AICS	IECSC	KECL
1,3,5-Trimethylbenzene	Х	Χ	-	203-604-4	-		Χ	Χ	Х	Х	Х

Legend:

X - Listed

E - Indicates a substance that is the subject of a Section 5(e) Consent order under TSCA.

- F Indicates a substance that is the subject of a Section 5(f) Rule under TSCA.
- N Indicates a polymeric substance containing no free-radical initiator in its inventory name but is considered to cover the designated polymer made with any free-radical initiator regardless of the amount used.
- P Indicates a commenced PMN substance
- R Indicates a substance that is the subject of a Section 6 risk management rule under TSCA.
- S Indicates a substance that is identified in a proposed or final Significant New Use Rule
- T Indicates a substance that is the subject of a Section 4 test rule under TSCA.
- XU Indicates a substance exempt from reporting under the Inventory Update Rule, i.e. Partial Updating of the TSCA Inventory Data Base Production and Site Reports (40 CFR 710(B).
- Y1 Indicates an exempt polymer that has a number-average molecular weight of 1,000 or greater.
- Y2 Indicates an exempt polymer that is a polyester and is made only from reactants included in a specified list of low concern reactants that comprises one of the eligibility criteria for the exemption rule.

U.S. Federal Regulations

TSCA 12(b) Not applicable

SARA 313 Not applicable

SARA 311/312 Hazard Categories See section 2 for more information

CWA (Clean Water Act) Not applicable

Clean Air Act Not applicable

OSHA Occupational Safety and Health Administration

Not applicable

CERCLA Not applicable

California Proposition 65 This product does not contain any Proposition 65 chemicals

U.S. State Right-to-Know

Regulations

Component	Massachusetts	New Jersey	Pennsylvania	Illinois	Rhode Island
1,3,5-Trimethylbenzene	X	-	-	-	-

U.S. Department of Transportation

Reportable Quantity (RQ): N
DOT Marine Pollutant N
DOT Severe Marine Pollutant N

U.S. Department of Homeland Security

This product does not contain any DHS chemicals.

Other International Regulations

Mexico - Grade Moderate risk, Grade 2

Prepared By Regulatory Affairs

Thermo Fisher Scientific

Email: EMSDS.RA@thermofisher.com

 Creation Date
 26-Sep-2009

 Revision Date
 26-Jan-2018

 Print Date
 26-Jan-2018

Revision Summary This document has been updated to comply with the US OSHA HazCom 2012 Standard

replacing the current legislation under 29 CFR 1910.1200 to align with the Globally

Harmonized System of Classification and Labeling of Chemicals (GHS).

Disclaimer

The information provided in this Safety Data Sheet is correct to the best of our knowledge, information and belief at the date of its publication. The information given is designed only as a guidance for safe handling, use, processing, storage, transportation, disposal and release and is not to be considered a warranty or quality specification. The information relates only to the specific material designated and may not be valid for such material used in combination with any other materials or in any process, unless specified in the text

End of SDS

Prepared in accordance with Commission Regulation (EU) 2015/830



Stock Number: 31275 **Revision Date: 24-04-2018** This document replaces SDS dated: 06-01-2017

2 Letter ISO country code/language code: UK/EN

Chrysene Standard

SECTION 1: Identification of the substance/mixture and of the company/undertaking

1.1 Product identifier: **Chrysene Standard**

Stock Number: 31275

Other means of identification:

None Known Synonyms: **REACH Registration No.:** None Known

1.2 Relevant identified uses of the substance or mixture and uses advised against:

Relevant identified uses: For Laboratory use only

Uses other than recommended use. Uses advised against:

1.3 Details of the Supplier of the Safety

Data Sheet:

Manufacturer **Supplier**

Restek Corporation Thames Restek UK LTD Units 8-16, Ministry Wharf 110 Benner Circle Wycombe Road, Saunderton Bellefonte, Pa. 16823

USA Buckinghamshire

00 1 814-353-1300 United Kingdom HP14 4HW

00 1 814-353-1309 01494 563377

sales@thamesrestek.co.uk sds@restek.com

00 1 800-424-9300 0870-8200418 1.4 Emergency telephone number:

> (CHEMTREC within the US) (CHEMTREC within the UK)

00 1 703-741-5970 +1 703-741-5970

(Outside USA) (CHEMTREC International)

Poison Centre contact information: National Poisons Information Service (NPIS)

director.birmingham.unit@npis.org

Website: http://www.npis.org/

SECTION 2: Hazards identification

2.1 Classification of the substance or mixture:

Classification according to Regulation (EC)

No 1272/2008 [CLP]:

Carcinogenicity Category 1B Flammable Liquid Category 2

Serious Eye Damage/Eye Irritation Category 2

Prepared in accordance with Commission Regulation (EU) 2015/830



Stock Number: 31275 **Revision Date:** 24-04-2018

This document replaces SDS dated: 06-01-2017

2 Letter ISO country code/language code: UK/EN

Chrysene Standard

Specific Target Organ Systemic Toxicity (STOT) - Single Exposure Category 3

2.2 Label elements:

Labelling according to Regulation (EC) No 1272/2008 [CLP]:

Hazard pictograms:





Signal Word: Danger

Hazard Statements: H225 - Highly flammable liquid and vapour

H319 - Causes serious eye irritation

H336 - May cause drowsiness or dizziness

H350 - May cause cancer.

Precautionary Statements: P201 - Obtain special instructions before use.

P210 - Keep away from heat, hot surfaces, sparks, open flames and other

ignition sources. No smoking.

P280 - Wear protective gloves/protective clothing/eye protection/face

protection.

P303+P361+P353 - IF ON SKIN (or hair): Take off immediately all

contaminated clothing. Rinse skin with water/shower.

P304+P340 - IF INHALED: Remove person to fresh air and keep comfortable

for breathing.

P305+P351+P338 - IF IN EYES: Rinse cautiously with water for several

minutes. Remove contact lenses, if present and easy to do. Continue rinsing.

Supplemental Hazard information (EU): None Known

2.3 Other hazards: This substance does not meet the PBT or vPvB criteria of REACH, Annex XIII

SECTION 3: Composition/information on ingredients

3.1 Substances:

Not applicable

3.2 Mixtures:

Prepared in accordance with Commission Regulation (EU) 2015/830



Stock Number: 31275
Revision Date: 24-04-2018
This document replaces SDS dated: 06-01-2017

2 Letter ISO country code/language code: UK/EN

Chrysene Standard

Chemical Name	%	CAS#	EC No. REACH Registration No.	Classification (EC) No 1272/2008	M Factor	SCL	Acute Toxicity Estimates
chrysene	0.1	218-01-9	205-923-4 None Known	Aquatic Acute 1; H400 Aquatic Chronic 1; H410 Carc. 1B; H350 Muta. 2; H341	No data available	No data available	Not determined
Acetone	99.9	67-64-1	200-662-2 None Known	Eye Irrit. 2; H319 Flam. Liq. 2; H225 STOT SE 3; H336 EUH066	No data available	No data available	Not determined

For full text of H-statements see Section 16.

SECTION 4: First aid measures

4.1 Description of first aid mea	L		D	e	S	cr	ir	ot	ic	or	ì	a	f	f	ir	st	а	iic	ł	measures:
----------------------------------	---	--	---	---	---	----	----	----	----	----	---	---	---	---	----	----	---	-----	---	-----------

Inhalation: Remove to fresh air. If breathing is difficult, have a trained individual

administer oxygen. If not breathing, give artificial respiration and have a trained individual administer oxygen. Get medical attention immediately

Eye contact: Flush eyes with plenty of water for at least 20 minutes retracting eyelids

often. Tilt the head to prevent chemical from transferring to the

uncontaminated eye. Get immediate medical attention.

Skin Contact: Wash with soap and water. Remove contaminated clothing and launder. Get

medical attention if irritation develops or persists.

Ingestion: Do not induce vomiting and seek medical attention immediately. Drink two

glasses of water or milk to dilute. Provide medical care provider with this

SDS.

Self protection of the first aider:No data available

4.2 Most important symptoms and effects, both acute and delayed:

Causes serious eye irritation May cause drowsiness or dizziness

4.3 Indication of any immediate medical attention and special treatment needed:

No additional first aid information available

Prepared in accordance with Commission Regulation (EU) 2015/830



Stock Number: 31275
Revision Date: 24-04-2018

This document replaces SDS dated: 06-01-2017

2 Letter ISO country code/language code: UK/EN

Chrysene Standard

SECTION 5: Firefighting measures

5.1 Extinguishing media:

Suitable extinguishing media: Use alcohol resistant foam, carbon dioxide, or dry chemical extinguishing

agents. Water spray or fog may also be effective for extinguishing if swept across the base of the fire. Water can also be used to absorb heat and keep

exposed material from being damaged by fire.

Flammable component(s) of this material may be lighter than water and

burn while floating on the surface.

Unsuitable extinguishing media: None Known

5.2 Special hazards arising from the

substance or mixture:

Vapors may be ignited by heat, sparks, flames or other sources of ignition at or above the low flash point giving rise to a Class B fire. Vapors are heavier

than air and may travel to a source of ignition and flash back

Hazardous Combustion Products:

Carbon dioxide, Carbon monoxide

5.3 Advice for firefighters:

Do not enter fire area without proper protection including self-contained toxic breathing apparatus and full protective equipment. Fight fire from a safe distance and a protected location due to the potential of hazardous vapors and decomposition products. Flammable component(s) of this material may be lighter than water and burn while floating on the surface. Use water spray/fog for cooling. Flammable component(s) of this material

may be lighter than water and burn while floating on the surface.

SECTION 6: Accidental release measures

6.1 Personal precautions, protective equipment and emergency procedures:

Non-emergency personnel: Non-emergency personnel should be kept clear of the area

Emergency responders: Exposure to the spilled material may be irritating or harmful. Follow personal

protective equipment recommendations found in Section 8 of this SDS. Additional precautions may be necessary based on special circumstances created by the spill including; the material spilled, the quantity of the spill,

the area in which the spill occurred. Also consider the expertise of

employees in the area responding to the spill.

6.2 Environmental precautions:No data available

6.3 Methods and material for containment and cleaning up:

Small spills: Refer to information provided for large spills

Large spills: Prevent the spread of any spill to minimize harm to human health and the environment if safe to do so. Wear complete and proper personal protective

equipment following the recommendation of Section 8 at a minimum. Dike

Prepared in accordance with Commission Regulation (EU) 2015/830



Stock Number: 31275 Revision Date: 24-04-2018

This document replaces SDS dated: 06-01-2017

2 Letter ISO country code/language code: UK/EN

Chrysene Standard

with suitable absorbent material like granulated clay. Gather and store in a

sealed container pending a waste disposal evaluation.

6.4 Reference to other sections: Refer to section 13 for disposal information

SECTION 7: Handling and storage

7.1 Precautions for safe handling: Harmful or irritating material. Avoid contacting and avoid breathing the

material. Use only in a well ventilated area. Use spark-proof tools and

explosion-proof equipment

7.2 Conditions for safe storage, including

any incompatibilities:

Conditions for safe storage: Store in a cool dry ventilated location. Isolate from incompatible materials

and conditions. Keep container(s) closed. Keep away from sources of ignition

Materials to Avoid/Chemical

Incompatibility:

Strong oxidizing agents, Strong acids

7.3 Specific end use(s): For Laboratory use only

SECTION 8: Exposure controls/personal protection

8.1 Control parameters:

Occupational Exposure limit values:

	United Kingdom -	United Kingdom -	United Kingdom -
Chemical Name	Workplace Exposure	Workplace Exposure	Biological Monitoring
	Limits (WELs) - TWAs	Limits (WELs) - STELs	Guidance Values
Acetone	500 ppm TWA; 1210	1500 ppm STEL; 3620	No data available
	mg/m3 TWA	mg/m3 STEL	

DNEL: None Known **PNEC:** None Known

8.2 Exposure controls:

Appropriate engineering controls: Local exhaust ventilation is recommended when generating excessive levels

of vapours from handling or thermal processing.

Individual protection measures, such as personal protective equipment:

Eye and face protection: Wear chemically resistant safety glasses with side shields when handling this

product. Do not wear contact lenses.

Skin Protection:

Hand protection: Nitrile Neoprene

Other skin protection: Wear protective gloves. Inspect gloves for chemical break-through and

Prepared in accordance with Commission Regulation (EU) 2015/830



Stock Number: 31275 **Revision Date:** 24-04-2018

This document replaces SDS dated: 06-01-2017

2 Letter ISO country code/language code: UK/EN

Chrysene Standard

replace at regular intervals. Clean protective equipment regularly. Wash

hands and other exposed areas with mild soap and water before eating,

drinking, and when leaving work

Respiratory Protection: No respiratory protection required under normal conditions of use. Provide

general room exhaust ventilation if symptoms of overexposure occur as

explained Section 3. A respirator is not normally required.

Respirator Type(s): Not normally required.

Thermal Hazards: Not applicable

Environmental exposure controls:No data available

SECTION 9: Physical and chemical properties

9.1 Information on basic physical and chemical properties:

Appearance: No data available

Colour: Depends upon product selection

Odour: Strong
Odour threshold: ND

pH: Not applicable

Melting Point/Freezing Point (°C):

Melting point (°C): -95

Freezing point (°C): No data available

Initial boiling point and boiling range (°C): 56
Flash point (°C): -20

Evaporation Rate (water = 1): No data available Flammability (solid, gas): No data available

Upper/lower flammability or explosive

limits:

Upper flammable or explosive limit, % No data available

in air:

Lower flammable or explosive limit, % No data available

in air:

Vapour pressure: No data available

Vapor Density (Air=1): 2
Relative density (water = 1): 0.791

Solubility(ies): Complete; 100%

Prepared in accordance with Commission Regulation (EU) 2015/830



Stock Number: 31275 **Revision Date:** 24-04-2018

This document replaces SDS dated: 06-01-2017

2 Letter ISO country code/language code: UK/EN

Chrysene Standard

Partition coefficient: n-octanol/water: No data available

Auto-ignition temperature (°C): 465

Decomposition temperature (°C):No data availableViscosity:No data availableExplosive properties:No data availableOxidizing properties:No data available

9.2 Other information:

Volatile Organic Chemicals: 0 **Bulk density:** 6.601

SECTION 10: Stability and reactivity

10.1 Reactivity: Not expected to be reactive

10.2 Chemical stability: Stable under normal conditions.

10.3 Possibility of hazardous reactions: None expected under standard conditions of storage

10.4 Conditions to avoid: No data available

10.5 Incompatible materials: Strong oxidizing agents, Strong acids
 10.6 Hazardous decomposition products: Carbon dioxide, Carbon monoxide

SECTION 11: Toxicological information

11.1 Information on toxicological effects:

Acute toxicity:

Chemical Name	ORAL LD50 (rat)	DERMAL LD50 (rabbit)	INHALATION LC50 (rat)
Acatona	ORAL LD50 Rat 5800	DERMAL LD50 Rabbit >	INHALATION LC50-8H
Acetone	mg/kg	15700 mg/kg	Rat 50100 MG/M3

Based on available data, the classification criteria are not met.

Skin corrosion/irritation:

Based on available data, the classification criteria are not met.

Serious eve damage/irritation:

	0 :	
рН		Not applicable

Prepared in accordance with Commission Regulation (EU) 2015/830



Stock Number: 31275 Revision Date: 24-04-2018

This document replaces SDS dated: 06-01-2017

2 Letter ISO country code/language code: UK/EN

Chrysene Standard

Classification is based on pH and the components listed in Section 3.

Respiratory or skin sensitisation:

Based on available data, the classification criteria are not met.

Germ cell mutagenicity:

Based on available data, the classification criteria are not met.

Carcinogenicity:

Classification has been based on toxicological information of the components in Section 3.

Reproductive toxicity:

Based on available data, the classification criteria are not met.

STOT-single exposure:

Classification has been based on toxicological information of the components in Section 3.

STOT-repeated exposure:

Based on available data, the classification criteria are not met.

Aspiration hazard:

Based on available data, the classification criteria are not met.

SECTION 12: Ecological information

12.1 Toxicity: This material is not expected to be harmful to the ecology.

Ecological Toxicity Data:

Chemical Name	CAS#	Aquatic EC50 Crustacea	Aquatic ERC50 Algae	Aquatic LC50 Fish
No data available				

12.2 Persistence and degradability: No data

No data

12.3 Bioaccumulative potential: No data **12.4 Mobility in soil:** No data

12.5 Results of PBT and vPvB assessment:No data available12.6 Other adverse effects:None Known

12.7 Additional information: No data available

Prepared in accordance with Commission Regulation (EU) 2015/830



Stock Number: 31275 Revision Date: 24-04-2018

This document replaces SDS dated: 06-01-2017

2 Letter ISO country code/language code: UK/EN

Chrysene Standard

SECTION 13: Disposal considerations

13.1 Waste treatment methods:

Disposal methods: Spent or discarded material is a hazardous waste.

Dispose of by incineration following Federal, State, Local, or Provincial

regulations.

Waste codes / waste designations

according to LoW:

No data available

SECTION 14: Transport information

International carriage of dangerous goods by road (ADR), rail or inland waterways:

14.1 UN number: UN1090

14.2 UN proper shipping name: Acetone

14.3 Transport hazard class(es): 3

14.4 Packing group:

International carriage of dangerous goods by air (IATA):

14.1 UN number: UN1090

14.2 UN proper shipping name: Acetone

14.3 Transport hazard class(es): 3 **14.4** Packing group: ||

14.5 Environmental hazards: No

14.6 Special precautions for user: No data available14.7 Transport in bulk according to Annex No data available

II of MARPOL and the IBC Code:

SECTION 15: Regulatory information

15.1 Safety, health and environmental regulations/legislation specific for the substance or mixture:

Chemical Name	EINECS	SVHC
Acetone	Yes	No
chrysene	Yes	No

15.2 Chemical Safety AssessmentNo Chemical Safety Assessment has been carried out for this

Prepared in accordance with Commission Regulation (EU) 2015/830



Stock Number: 31275 Revision Date: 24-04-2018

This document replaces SDS dated: 06-01-2017

2 Letter ISO country code/language code: UK/EN

Chrysene Standard

substance/mixture by the supplier.

SECTION 16: Other information

Revision Date: 24-04-2018

Indication of changes: Any changes to the SDS compared to previous versions are marked by a

vertical line in front of the concerned paragraph.

Abbreviations and acronyms: CAS = Chemical Abstract Service

DNEL= Derivative No Effect Level

EC= European Community

EINECS = European Inventory of Existing Chemical Substances

MSHA = Mine Safety Health Administration

NIOSH = National Institute of Occupational Safety & Health

OEL = Occupational Exposure Limit
PBT= Persistent, Bioaccumulative, Toxic
PNEC= Predicted No Effect Concentration

SCOEL= Scientific Committee on Occupational Exposure Limits

TLV = Threshold Limit Value TWA= Time Weighted Average

vPvB= Very Persistent, Very Bioaccumulative

Wt.% = Weight Percent

Key literature references and sources for

data:

No data available

Hazard phrase(s) referenced in section 3 H341 - Suspected of causing genetic defects.

H350 - May cause cancer.

H225 - Highly flammable liquid and vapour

H319 - Causes serious eye irritation

H336 - May cause drowsiness or dizziness

H410 - Very toxic to aquatic life with long lasting effects

Precautionary Statements:

Prevention: P201 - Obtain special instructions before use.

P202 - Do not handle until all safety precautions have been read and

understood.

P210 - Keep away from heat, hot surfaces, sparks, open flames and other

ignition sources. No smoking.

Prepared in accordance with Commission Regulation (EU) 2015/830



Stock Number: 31275 Revision Date: 24-04-2018

This document replaces SDS dated: 06-01-2017

2 Letter ISO country code/language code: UK/EN

Chrysene Standard

P240 - Ground/bond container and receiving equipment.

P241 - Use explosion-proof electrical/ventilating/lighting equipment.

P242 - Use only non-sparking tools.

P243 - Take precautionary measures against static discharge.

P261 - Avoid breathing dust/fume/gas/mist/vapours/spray.

P264 - Wash thoroughly after handling.

P271 - Use only outdoors or in a well-ventilated area.

P280 - Wear protective gloves/protective clothing/eye protection/face

protection.

Response: P303+P361+P353 - IF ON SKIN (or hair): Take off immediately all

contaminated clothing. Rinse skin with water/shower.

P304+P340 - IF INHALED: Remove person to fresh air and keep comfortable

for breathing.

P305+P351+P338 - IF IN EYES: Rinse cautiously with water for several

minutes. Remove contact lenses, if present and easy to do. Continue rinsing.

P308+P313 - IF exposed or concerned: Get medical advice/ attention.

P312 - Call a POISON CENTER/doctor if you feel unwell.

P337+P313 - If eye irritation persists: Get medical advice/attention.

P370+P378 - In case of fire: Use an appropriate extinguisher (see section 5)

to extinguish.

P403+P233 - Store in a well-ventilated place. Keep container tightly closed.

P403+P235 - Store in a well-ventilated place. Keep cool.

P405 - Store locked up.

Disposal: P501 - Dispose of contents/container to a suitable disposal site in

accordance with local/national/international regulations.

Disclaimer of Liability:

Storage:

Restek Corporation provides the descriptions, data and information contained herein in good faith but makes no representation as to its comprehensiveness or accuracy. It is provided for your guidance only. Because many factors may affect processing or application/use, Restek Corporation recommends you perform an assessment to determine the suitability of a product for your particular purpose prior to use. No warranties of any kind, either expressed or implied, including fitness for a particular purpose, are made regarding products described, data or information set forth. In no case shall the descriptions, information, or data provided be considered a part of our terms and conditions of sale. Further, the descriptions, data and information furnished hereunder are given gratis. No obligation or liability for the description, data and information given are

Prepared in accordance with Commission Regulation (EU) 2015/830



Stock Number: 31275 Revision Date: 24-04-2018

This document replaces SDS dated: 06-01-2017 **2 Letter ISO country code/language code:** UK/EN

Chrysene Standard

assumed. All such being given and accepted at your risk.



Safety Data Sheet Revision Date: 08/13/18

www.restek.com

2 Letter ISO country code/language code: US/EN

1. IDENTIFICATION

Catalog Number / Product Name: 31272 / Benzo(b)fluoranthene Standard

Company:

Address:

Restek Corporation
110 Benner Circle
Bellefonte, Pa. 16823
Phone#:
814-353-1300

 Phone#:
 814-353-1300

 Fax#:
 814-353-1309

Emergency#: 800-424-9300 (CHEMTREC) 703-527-3887 (Outside the US)

Email: www.restek.com

Revision Number: 10

Intended use: For Laboratory use only

2. HAZARD(S)IDENTIFICATION

Emergency Overview:







GHS Hazard Symbols:

GHS Carcinogenicity Category 1B Classification: Flammable Liquid Category 2

Serious Eye Damage/Eye Irritation Category 2

Specific Target Organ Systemic Toxicity (STOT) - Single Exposure Category 3

GHS Signal

Word:

GHS Hazard:

Danger

: Highly flammable liquid and vapour.

Causes serious eye irritation. May cause drowsiness or dizziness.

May cause cancer.

GHS

Precautions:

Safety Obtain special instructions before use.

Precautions: Do not handle until all safety precautions have been read and understood.

Keep away from heat/sparks/open flames/hot surfaces. - No smoking.

Ground/bond container and receiving equipment.

Use explosion-proof electrical/ventilation and lighting equipment.

Use only non-sparking tools.

Take precautionary measures against static discharge. Avoid breathing dust/fume/gas/mist/vapours/spray. Wash hands and skin thoroughly after handling. Use only outdoors or in a well-ventilated area.

Wear protective gloves/protective clothing/eye protection/face protection.

First Aid Measures:

IF ON SKIN (or hair): Remove/Take off immediately all contaminated clothing. Rinse skin with water/shower.

IF INHALED: Remove victim to fresh air and keep at rest in a position comfortable for breathing.

IF IN EYES: Rinse cautiously with water for several minutes. Remove contact lenses, if present and easy to do.

Continue rinsing.

IF exposed or concerned: Get medical advice/attention.

Call a POISON CENTER or doctor/physician if you feel unwell.

If eye irritation persists: Get medical advice/attention.

In case of fire: Use extinguishing media in section 5 for extinction.

Storage: Store in a well-ventilated place. Keep container tightly closed.

Store in a well-ventilated place. Keep cool.

Store locked up.

Disposal: Dispose of contents/container according to section 13 of the SDS.

Single Exposure Specific target organ toxicity - Single exposure - STOT SE 3: H336 May cause drowsiness or dizziness.

Exposure Target Organs:

Repeated No data available

Exposure Target Organs:

3. COMPOSITION / INFORMATION ON INGREDIENT

Chemical Name	CAS#	EINEC #	% Composition
Acetone	67-64-1	200-662-2	99.9
benzo (b) fluoranthene	205-99-2	205-911-9	0.1

4. FIRST-AID MEASURES

Inhalation: Remove to fresh air. If breathing is difficult, have a trained individual administer oxygen. If not

breathing, give artificial respiration and have a trained individual administer oxygen. Get

medical attention immediately

Eyes: Flush eyes with plenty of water for at least 20 minutes retracting eyelids often. Tilt the head to

prevent chemical from transferring to the uncontaminated eye. Get immediate medical

attention.

Skin Contact: Wash with soap and water. Remove contaminated clothing and launder. Get medical

attention if irritation develops or persists.

Ingestion: Do not induce vomiting and seek medical attention immediately. Drink two glasses of water

or milk to dilute. Provide medical care provider with this SDS.

5. FIRE- FIGHTING MEASURES

Extinguishing Media: Use alcohol resistant foam, carbon dioxide, or dry chemical extinguishing

agents. Water spray or fog may also be effective for extinguishing if swept across the base of the fire. Water can also be used to absorb heat and keep exposed material from being damaged by fire. Flammable component(s) of this material may be lighter than water and burn while

floating on the surface.

Fire and/or Explosion Hazards: Vapors may be ignited by heat, sparks, flames or other sources of

ignition at or above the low flash point giving rise to a Class B fire. Vapors are heavier than air and may travel to a source of ignition and

flash back

Fire Fighting Methods and Protection: Do not enter fire area without proper protection including self-contained

toxic breathing apparatus and full protective equipment. Fight fire from a safe distance and a protected location due to the potential of hazardous vapors and decomposition products. Flammable component(s) of this material may be lighter than water and burn while floating on the surface. Use water spray/fog for cooling. Flammable component(s) of this

material may be lighter than water and burn while floating on the surface.

Hazardous Combustion Products: Carbon dioxide, Carbon monoxide

6. ACCIDENTAL RELEASE MEASURES

Personal Precautions and Equipment: Exposure to the spilled material may be irritating or harmful. Follow

personal protective equipment recommendations found in Section 8 of this SDS. Additional precautions may be necessary based on special circumstances created by the spill including; the material spilled, the quantity of the spill, the area in which the spill occurred. Also consider the

expertise of employees in the area responding to the spill.

Methods for Clean-up: Prevent the spread of any spill to minimize harm to human health and the

environment if safe to do so. Wear complete and proper personal protective equipment following the recommendation of Section 8 at a minimum. Dike with suitable absorbent material like granulated clay. Gather and store in a sealed container pending a waste disposal

7. HANDLING AND STORAGE

Handling Technical Measures and Precautions: Harmful or irritating material. Avoid contacting and avoid

breathing the material. Use only in a well ventilated area. Use

spark-proof tools and explosion-proof equipment

Storage Technical Measures and Conditions: Store in a cool dry ventilated location. Isolate from

incompatible materials and conditions. Keep container(s)

closed. Keep away from sources of ignition

8. EXPOSURE CONTROLS / PERSONAL PROTECTION

United States: Chemical Name	CAS No.	IDLH	ACGIH STEL	ACGIH TLV-TWA	OSHA Exposure Limit
Acetone	67-64-1	2500 ppm IDLH (10% LEL)	750 ppm STEL; 1782 mg/m3 STEL	500 ppm TWA; 1188 mg/m3 TWA	1000 ppm TWA; 2400 mg/m3 TWA
benzo (b) fluoranthene	205-99-2	Not established	None Known	Not established	No data available

Personal Protection:

Engineering Measures: Local exhaust ventilation is recommended when generating excessive levels of

vapours from handling or thermal processing.

Respiratory Protection: No respiratory protection required under normal conditions of use. Provide

general room exhaust ventilation if symptoms of overexposure occur as explained

Section 3. A respirator is not normally required.

Eye Protection: Wear chemically resistant safety glasses with side shields when handling this

product. Do not wear contact lenses.

Skin Protection: Wear protective gloves. Inspect gloves for chemical break-through and replace at

regular intervals. Clean protective equipment regularly. Wash hands and other exposed areas with mild soap and water before eating, drinking, and when

leaving work

Medical Conditions Aggravated By Exposure: Respiratory disease including asthma and bronchitis

9. PHYSICAL AND CHEMICAL PROPERTIES

Appearance, color: Depends upon product selection

Odor: Strong

Physical State:No data availablepH:Not applicableVapor Pressure:No data availableVapor Density:2.0 (air = 1)

Boiling Point (°C): 56.05 °C at 1013.25 hPa **Melting Point (°C):** -95.4 °C Melting Point

Flash Point (°F):

Flammability: Highly Flammable
Upper Flammable/Explosive Limit, % in air: No data available
Lower Flammable/Explosive Limit, % in air: No data available
Autoignition Temperature (°C): 465 deg C
Decomposition Temperature (°C): No data available
Specific Gravity: 0.7845 g/cm3 at 25 °C
Evaporation Rate: No data available

Odor Threshold: ND

Solubility: Complete; 100% Partition Coefficient: n-octanol in water: No data available

VOC % by weight: 0
Molecular Weight: 58.08

10. STABILITY AND REACTIVITY

Stability: Stable under normal conditions.

Conditions to Avoid: None known.

Materials to Avoid / Chemical Incompatiability:Strong oxidizing agents Strong acidsHazardous Decomposition Products:Carbon dioxide Carbon monoxide

11. TOXICOLOGICAL INFORMATION

Routes of Entry: Inhalation, Skin Contact, Eye Contact, Ingestion

Target Organs Potentially Affected By Exposure: Eyes, Central nervous system stimulation,

Respiratory Tract, Skin

Chemical Interactions That Change Toxicity: None Known

Immediate (Acute) Health Effects by Route of Exposure:

Inhalation Irritation: Can cause minor respiratory irritation, dizziness, weakness, fatigue, nausea,

and headache.

Skin Contact: Can cause minor skin irritation, defatting, and dermatitis. **Eye Contact:** Can cause minor irritation, tearing and reddening.

Ingestion Irritation: May be harmful if swallowed.

Ingestion Toxicity: Harmful if swallowed. May cause systemic poisoning.

Long-Term (Chronic) Health Effects:

Carcinogenicity: Contains a probable or known human carcinogen.

Reproductive and Developmental Toxicity:No data available to indicate product or any components present at greater than 0.1% may cause birth defects.

Upon prolonged and/or repeated exposure, can cause minor respiratory irritation, dizziness, weakness, fatigue,

nausea, and headache.

Skin Contact: Upon prolonged or repeated contact, can cause minor

skin irritation, defatting, and dermatitis.

Component Toxicological Data:

NIOSH:

Inhalation:

Chemical Name CAS No. LD50/LC50

Acetone 67-64-1 Dermal LD50 Rabbit >15700 mg/kg; Inhalation

LC50 Rat 50100 mg/m3 8 h; Oral LD50 Rat

5800 mg/kg

Component Carcinogenic Data:

OSHA:

Chemical Name CAS No.

Benzo(b)fluoranthene 205-99-2 Present

ACGIH:

Chemical Name CAS No.

Benzo[b]fluoranthene 205-99-2 A2 - Suspected Human Carcinogen

Acetone 67-64-1 A4 - Not Classifiable as a Human Carcinogen

NIOSH:

Chemical Name CAS No.

No data available

NTP:

Chemical Name CAS No.

No data available

IARC:

 Chemical Name
 CAS No.
 Group No.

 Monograph 92 [2010]:
 205-99-2
 Group 2B

Supplement 7 [1987]; Monograph

32 [1983]

12. ECOLOGICAL INFORMATION

Overview: This material is not expected to be harmful to the ecology.

Mobility:No dataPersistence:No dataBioaccumulation:No dataDegradability:No data

Ecological Toxicity Data: No data available

13. DISPOSAL CONSIDERATIONS

Waste Description of Spent Product: Spent or discarded material is a hazardous waste. Mixing

spent or discarded material with other materials may render the mixture hazardous. Perform a hazardous

waste determination on mixtures.

Disposal Methods: Dispose of by incineration following Federal, State, Local,

or Provincial regulations.

Waste Disposal of Packaging: Comply with all Local, State, Federal, and Provincial

Environmental Regulations.

14. TRANSPORTATION INFORMATION

United States:

DOT Proper Shipping Name:
UN Number:
UN1090
Hazard Class:
Packing Group:

Acetone
UN1090
II

International:

IATA Proper Shipping Name:
UN Number:
UN1090
Hazard Class:
Packing Group:

II

Marine Pollutant: No

Chemical Name	CAS#	Marine Pollutant	Severe Marine Pollutant
No data available			_

15. REGULATORY INFORMATION

United States: Chemical Name	CAS#	CERCLA	SARA 313	SARA EHS 313	TSCA
Acetone	67-64-1	Χ	-	-	Χ
benzo (b) fluoranthene	205-99-2	Χ	Χ	-	-

The following chemicals are listed on CA Prop 65:

Chemical Name	CAS#	Regulation
Benzo[b]fluoranthene	205-99-2	Prop 65 Cancer

State Right To Know Listing:

<u> </u>					
Chemical Name	CAS#	New Jersey	Massachusetts	Pennsylvania	California
Acetone	67-64-1	X	Χ	Χ	Χ
benzo (b) fluoranthene	205-99-2	X	X	Χ	Χ

16. OTHER INFORMATION

Prior Version Date: 12/08/16

Other Information: Any changes to the SDS compared to previous versions are marked by a vertical

line in front of the concerned paragraph.

References: No data available

Disclaimer: Restek Corporation provides the descriptions, data and information contained

herein in good faith but makes no representation as to its comprehensiveness or accuracy. It is provided for your guidance only. Because many factors may affect processing or application/use, Restek Corporation recommends you perform an assessment to determine the suitability of a product for your particular purpose prior to use. No warranties of any kind, either expressed or implied, including fitness for a particular purpose, are made regarding products described, data or information set forth. In no case shall the descriptions, information, or data provided be considered a part of our terms and conditions of sale. Further, the descriptions, data and information furnished hereunder are given gratis. No obligation or liability for the description, data and information given are assumed. All such being given

and accepted at your risk.

Page 1 of 9

SAFETY DATA SHEET

Version 4.7 Revision Date 12/28/2015 Print Date 05/01/2016

1. PRODUCT AND COMPANY IDENTIFICATION

1.1 Product identifiers

Product name : Lead

Product Number : 695912 Brand : Aldrich

CAS-No. : 7439-92-1

1.2 Relevant identified uses of the substance or mixture and uses advised against

Identified uses : Laboratory chemicals, Synthesis of substances

1.3 Details of the supplier of the safety data sheet

Company : Sigma-Aldrich

3050 Spruce Street SAINT LOUIS MO 63103

USA

Telephone : +1 800-325-5832 Fax : +1 800-325-5052

1.4 Emergency telephone number

Emergency Phone # : (314) 776-6555

2. HAZARDS IDENTIFICATION

2.1 Classification of the substance or mixture

GHS Classification in accordance with 29 CFR 1910 (OSHA HCS)

Acute toxicity, Oral (Category 4), H302 Carcinogenicity (Category 2), H351 Reproductive toxicity (Category 2), H361

Specific target organ toxicity - repeated exposure (Category 2), H373

Acute aquatic toxicity (Category 1), H400 Chronic aquatic toxicity (Category 1), H410

For the full text of the H-Statements mentioned in this Section, see Section 16.

2.2 GHS Label elements, including precautionary statements

Pictogram



Signal word Warning

Hazard statement(s)

H302 Harmful if swallowed.

H351 Suspected of causing cancer.

H361 Suspected of damaging fertility or the unborn child.

H373 May cause damage to organs through prolonged or repeated exposure.

H410 Very toxic to aquatic life with long lasting effects.

Precautionary statement(s)

P201 Obtain special instructions before use.

P202 Do not handle until all safety precautions have been read and

Aldrich - 695912

understood.

P260 Do not breathe dust/ fume/ gas/ mist/ vapours/ spray.

P264 Wash skin thoroughly after handling.

P270 Do not eat, drink or smoke when using this product.

P273 Avoid release to the environment.

P280 Wear protective gloves/ protective clothing/ eye protection/ face

protection.

P301 + P312 + P330 IF SWALLOWED: Call a POISON CENTER or doctor/ physician if you

feel unwell. Rinse mouth.

P308 + P313 IF exposed or concerned: Get medical advice/ attention.

P391 Collect spillage. P405 Store locked up.

P501 Dispose of contents/ container to an approved waste disposal plant.

2.3 Hazards not otherwise classified (HNOC) or not covered by GHS - none

3. COMPOSITION/INFORMATION ON INGREDIENTS

3.1 Substances

Formula : Pb

 Molecular weight
 : 207.20 g/mol

 CAS-No.
 : 7439-92-1

 EC-No.
 : 231-100-4

Hazardous components

Component	Classification	Concentration
Lead		
	Acute Tox. 4; Carc. 2; Repr. 2; STOT RE 2; Aquatic Acute 1;	<= 100 %
	Aquatic Chronic 1; H302, H351, H361, H373, H410	

For the full text of the H-Statements mentioned in this Section, see Section 16.

4. FIRST AID MEASURES

4.1 Description of first aid measures

General advice

Consult a physician. Show this safety data sheet to the doctor in attendance. Move out of dangerous area.

If inhaled

If breathed in, move person into fresh air. If not breathing, give artificial respiration. Consult a physician.

In case of skin contact

Wash off with soap and plenty of water. Consult a physician.

In case of eye contact

Flush eyes with water as a precaution.

If swallowed

Never give anything by mouth to an unconscious person. Rinse mouth with water. Consult a physician.

4.2 Most important symptoms and effects, both acute and delayed

The most important known symptoms and effects are described in the labelling (see section 2.2) and/or in section 11

4.3 Indication of any immediate medical attention and special treatment needed

No data available

5. FIREFIGHTING MEASURES

5.1 Extinguishing media

Suitable extinguishing media

Use water spray, alcohol-resistant foam, dry chemical or carbon dioxide.

Aldrich - 695912 Page 2 of 9

5.2 Special hazards arising from the substance or mixture

Lead oxides

5.3 Advice for firefighters

Wear self-contained breathing apparatus for firefighting if necessary.

5.4 Further information

No data available

6. ACCIDENTAL RELEASE MEASURES

6.1 Personal precautions, protective equipment and emergency procedures

Use personal protective equipment. Avoid dust formation. Avoid breathing vapours, mist or gas. Ensure adequate ventilation. Evacuate personnel to safe areas. Avoid breathing dust. For personal protection see section 8.

6.2 Environmental precautions

Prevent further leakage or spillage if safe to do so. Do not let product enter drains. Discharge into the environment must be avoided.

6.3 Methods and materials for containment and cleaning up

Pick up and arrange disposal without creating dust. Sweep up and shovel. Keep in suitable, closed containers for disposal.

6.4 Reference to other sections

For disposal see section 13.

7. HANDLING AND STORAGE

7.1 Precautions for safe handling

Avoid contact with skin and eyes. Avoid formation of dust and aerosols. Further processing of solid materials may result in the formation of combustible dusts. The potential for combustible dust formation should be taken into consideration before additional processing occurs.

Provide appropriate exhaust ventilation at places where dust is formed.

For precautions see section 2.2.

7.2 Conditions for safe storage, including any incompatibilities

Keep container tightly closed in a dry and well-ventilated place.

Storage class (TRGS 510): Non-combustible, acute toxic Cat.3 / toxic hazardous materials or hazardous materials causing chronic effects

7.3 Specific end use(s)

Apart from the uses mentioned in section 1.2 no other specific uses are stipulated

8. EXPOSURE CONTROLS/PERSONAL PROTECTION

8.1 Control parameters

Components with workplace control parameters

Component	CAS-No.	Value	Control	Basis	
·			parameters		
	Remarks	See 1910.10	025		
Lead	7439-92-1	TWA	0.05 mg/m3	USA. ACGIH Threshold Limit Values (TLV)	
Confi		Confirmed a	Confirmed animal carcinogen with unknown relevance to humans		
		TWA	0.05 mg/m3	USA. ACGIH Threshold Limit Values (TLV)	
		Central Nervous System impairment Hematologic effects Peripheral Nervous System impairment Substances for which there is a Biological Exposure Index or Indice (see BEI® section) Confirmed animal carcinogen with unknown relevance to humans			

Aldrich - 695912 Page 3 of 9

TWA	0.05 mg/m3	USA. NIOSH Recommended Exposure Limits	
See Appe	See Appendix C		

Biological occupational exposure limits

Component	CAS-No.	Parameters	Value	Biological specimen	Basis
Lead	7439-92-1	Lead	30µg/ 100 ml	In blood	ACGIH - Biological Exposure Indices (BEI)
	Remarks	Not critical			
		Lead	30µg/ 100 ml	In blood	ACGIH - Biological Exposure Indices (BEI)
		Not critical			

8.2 Exposure controls

Appropriate engineering controls

Handle in accordance with good industrial hygiene and safety practice. Wash hands before breaks and at the end of workday.

Personal protective equipment

Eye/face protection

Safety glasses with side-shields conforming to EN166 Use equipment for eye protection tested and approved under appropriate government standards such as NIOSH (US) or EN 166(EU).

Skin protection

Handle with gloves. Gloves must be inspected prior to use. Use proper glove removal technique (without touching glove's outer surface) to avoid skin contact with this product. Dispose of contaminated gloves after use in accordance with applicable laws and good laboratory practices. Wash and dry hands.

Full contact

Material: Nitrile rubber

Minimum layer thickness: 0.11 mm Break through time: 480 min

Material tested: Dermatril® (KCL 740 / Aldrich Z677272, Size M)

Splash contact
Material: Nitrile rubber

Minimum layer thickness: 0.11 mm Break through time: 480 min

Material tested:Dermatril® (KCL 740 / Aldrich Z677272, Size M)

data source: KCL GmbH, D-36124 Eichenzell, phone +49 (0)6659 87300, e-mail sales@kcl.de, test method:

EN374

If used in solution, or mixed with other substances, and under conditions which differ from EN 374, contact the supplier of the CE approved gloves. This recommendation is advisory only and must be evaluated by an industrial hygienist and safety officer familiar with the specific situation of anticipated use by our customers. It should not be construed as offering an approval for any specific use scenario.

Body Protection

Complete suit protecting against chemicals, The type of protective equipment must be selected according to the concentration and amount of the dangerous substance at the specific workplace.

Respiratory protection

Where risk assessment shows air-purifying respirators are appropriate use a full-face particle respirator type N100 (US) or type P3 (EN 143) respirator cartridges as a backup to engineering controls. If the respirator is the sole means of protection, use a full-face supplied air respirator. Use respirators and components tested and approved under appropriate government standards such as NIOSH (US) or CEN (EU).

Control of environmental exposure

Prevent further leakage or spillage if safe to do so. Do not let product enter drains. Discharge into the environment must be avoided.

Aldrich - 695912 Page 4 of 9

9. PHYSICAL AND CHEMICAL PROPERTIES

9.1 Information on basic physical and chemical properties

a) Appearance Form: Shot

b) Odourc) Odour Thresholdd) pHNo data availableNo data available

e) Melting point/freezing

point

Melting point/range: 327.4 °C (621.3 °F) - lit.

f) Initial boiling point and

boiling range

1,740 °C (3,164 °F) - lit.

g) Flash point Not applicable
h) Evaporation rate No data available
i) Flammability (solid, gas) No data available

Upper/lower flammability or explosive limits No data available

k) Vapour pressure No data available
l) Vapour density No data available
m) Relative density No data available
n) Water solubility No data available
o) Partition coefficient: n- No data available

octanol/water

Auto-ignition

No data available

temperature
q) Decomposition

No data available

d) Decomposition temperature

r) Viscosity No data available

s) Explosive properties No data available
t) Oxidizing properties No data available

9.2 Other safety information

No data available

10. STABILITY AND REACTIVITY

10.1 Reactivity

No data available

10.2 Chemical stability

Stable under recommended storage conditions.

10.3 Possibility of hazardous reactions

No data available

10.4 Conditions to avoid

No data available

10.5 Incompatible materials

Strong acids

10.6 Hazardous decomposition products

Other decomposition products - No data available

In the event of fire: see section 5

Aldrich - 695912 Page 5 of 9

11. TOXICOLOGICAL INFORMATION

11.1 Information on toxicological effects

Acute toxicity

No data available

Inhalation: No data available

Dermal: No data available

No data available

Skin corrosion/irritation

No data available

Serious eye damage/eye irritation

No data available

Respiratory or skin sensitisation

No data available

Germ cell mutagenicity

Rat

Cytogenetic analysis

Carcinogenicity

Limited evidence of carcinogenicity in animal studies

IARC: 2B - Group 2B: Possibly carcinogenic to humans (Lead)

NTP: Reasonably anticipated to be a human carcinogen (Lead)

Reasonably anticipated to be a human carcinogenThe reference note has been added by TD

based on the background information of the NTP. (Lead)

OSHA: 1910.1025 (Lead)

OSHA specifically regulated carcinogen (Lead)

Reproductive toxicity

Suspected human reproductive toxicant

Reproductive toxicity - Rat - Inhalation

Effects on Newborn: Biochemical and metabolic.

Reproductive toxicity - Rat - Oral Effects on Newborn: Behavioral.

Reproductive toxicity - Mouse - Oral

Effects on Fertility: Female fertility index (e.g., # females pregnant per # sperm positive females; # females pregnant per # females mated). Effects on Fertility: Pre-implantation mortality (e.g., reduction in number of implants per female; total number of implants per corpora lutea).

Developmental Toxicity - Rat - Inhalation

Effects on Embryo or Fetus: Fetotoxicity (except death, e.g., stunted fetus). Specific Developmental Abnormalities: Blood and lymphatic system (including spleen and marrow).

Developmental Toxicity - Rat - Oral

Specific Developmental Abnormalities: Blood and lymphatic system (including spleen and marrow). Effects on Newborn: Growth statistics (e.g., reduced weight gain).

Developmental Toxicity - Rat - Oral

Effects on Embryo or Fetus: Fetotoxicity (except death, e.g., stunted fetus). Effects on Embryo or Fetus: Fetal death.

Developmental Toxicity - Mouse - Oral

Effects on Embryo or Fetus: Fetotoxicity (except death, e.g., stunted fetus). Effects on Embryo or Fetus: Fetal death.

Specific target organ toxicity - single exposure

No data available

Aldrich - 695912 Page 6 of 9

Specific target organ toxicity - repeated exposure

May cause damage to organs through prolonged or repeated exposure.

Aspiration hazard

No data available

Additional Information

RTECS: OF7525000

anemia

Stomach - Irregularities - Based on Human Evidence Stomach - Irregularities - Based on Human Evidence

12. ECOLOGICAL INFORMATION

12.1 Toxicity

Toxicity to fish mortality LOEC - Oncorhynchus mykiss (rainbow trout) - 1.19 mg/l - 96.0 h

LC50 - Micropterus dolomieui - 2.2 mg/l - 96.0 h

mortality NOEC - Salvelinus fontinalis - 1.7 mg/l - 10.0 d

Toxicity to daphnia and

other aquatic invertebrates

mortality LOEC - Daphnia (water flea) - 0.17 mg/l $\,$ - 24 h

mortality NOEC - Daphnia (water flea) - 0.099 mg/l - 24 h

Toxicity to algae mortality EC50 - Skeletonema costatum - 7.94 mg/l - 10 d

12.2 Persistence and degradability

No data available

12.3 Bioaccumulative potential

Bioaccumulation Oncorhynchus kisutch - 2 Weeks

- 150 µg/l

Bioconcentration factor (BCF): 12

12.4 Mobility in soil

No data available

12.5 Results of PBT and vPvB assessment

PBT/vPvB assessment not available as chemical safety assessment not required/not conducted

12.6 Other adverse effects

An environmental hazard cannot be excluded in the event of unprofessional handling or disposal. Very toxic to aquatic life with long lasting effects.

13. DISPOSAL CONSIDERATIONS

13.1 Waste treatment methods

Product

Offer surplus and non-recyclable solutions to a licensed disposal company. Contact a licensed professional waste disposal service to dispose of this material. Dissolve or mix the material with a combustible solvent and burn in a chemical incinerator equipped with an afterburner and scrubber.

Contaminated packaging

Dispose of as unused product.

14. TRANSPORT INFORMATION

DOT (US)

UN number: 3077 Class: 9 Packing group: III

Proper shipping name: Environmentally hazardous substances, solid, n.o.s. (Lead)

Reportable Quantity (RQ): 10 lbs

Aldrich - 695912 Page 7 of 9

Poison Inhalation Hazard: No

IMDG

UN number: 3077 Class: 9 Packing group: III EMS-No: F-A, S-F Proper shipping name: ENVIRONMENTALLY HAZARDOUS SUBSTANCE, SOLID, N.O.S. (Lead)

Marine pollutant:yes

IATA

UN number: 3077 Class: 9 Packing group: III

Proper shipping name: Environmentally hazardous substance, solid, n.o.s. (Lead)

Further information

EHS-Mark required (ADR 2.2.9.1.10, IMDG code 2.10.3) for single packagings and combination packagings containing inner packagings with Dangerous Goods > 5L for liquids or > 5kg for solids.

15. REGULATORY INFORMATION

SARA 302 Components

No chemicals in this material are subject to the reporting requirements of SARA Title III, Section 302.

SARA 313 Components

The following components are subject to reporting levels established by SARA Title III, Section 313:

CAS-No. Revision Date

Lead 7439-92-1 1994-04-01

SARA 311/312 Hazards

Acute Health Hazard, Chronic Health Hazard

Massachusetts Right To Know Components

CAS-No. Revision Date
Lead 7439-92-1 1994-04-01

Pennsylvania Right To Know Components

CAS-No. Revision Date
Lead 7439-92-1 1994-04-01

New Jersey Right To Know Components

Lead CAS-No. Revision Date 7439-92-1 1994-04-01

California Prop. 65 Components

WARNING! This product contains a chemical known to the State of California to cause cancer. CAS-No. Revision Date 1989-07-10

Lead

WARNING: This product contains a chemical known to the CAS-No. Revision Date State of California to cause birth defects or other reproductive 7439-92-1 1989-07-10

harm. Lead

16. OTHER INFORMATION

Full text of H-Statements referred to under sections 2 and 3.

Acute Tox. Acute toxicity

Aquatic Acute Acute aquatic toxicity
Aquatic Chronic Chronic aquatic toxicity

Carc. Carcinogenicity H302 Harmful if swallowed.

H351 Suspected of causing cancer.

H361 Suspected of damaging fertility or the unborn child.

H373 May cause damage to organs through prolonged or repeated exposure.

Aldrich - 695912 Page 8 of 9

H400 Very toxic to aquatic life.

H410 Very toxic to aquatic life with long lasting effects.

HMIS Rating

Health hazard: 1
Chronic Health Hazard: *
Flammability: 0
Physical Hazard 0

NFPA Rating

Health hazard: 1
Fire Hazard: 0
Reactivity Hazard: 0

Further information

Copyright 2015 Sigma-Aldrich Co. LLC. License granted to make unlimited paper copies for internal use only. The above information is believed to be correct but does not purport to be all inclusive and shall be used only as a guide. The information in this document is based on the present state of our knowledge and is applicable to the product with regard to appropriate safety precautions. It does not represent any guarantee of the properties of the product. Sigma-Aldrich Corporation and its Affiliates shall not be held liable for any damage resulting from handling or from contact with the above product. See www.sigma-aldrich.com and/or the reverse side of invoice or packing slip for additional terms and conditions of sale.

Preparation Information

Sigma-Aldrich Corporation Product Safety – Americas Region 1-800-521-8956

Version: 4.7 Revision Date: 12/28/2015 Print Date: 05/01/2016

Aldrich - 695912 Page 9 of 9

SAFETY DATA SHEET

Version 3.12 Revision Date 12/02/2015 Print Date 05/01/2016

1. PRODUCT AND COMPANY IDENTIFICATION

1.1 Product identifiers

Product name : Mercury

Product Number : 215457

Brand : Sigma-Aldrich Index-No. : 080-001-00-0

CAS-No. : 7439-97-6

1.2 Relevant identified uses of the substance or mixture and uses advised against

Identified uses : Laboratory chemicals, Synthesis of substances

1.3 Details of the supplier of the safety data sheet

Company : Sigma-Aldrich

3050 Spruce Street SAINT LOUIS MO 63103

USA

Telephone : +1 800-325-5832 Fax : +1 800-325-5052

1.4 Emergency telephone number

Emergency Phone # : (314) 776-6555

2. HAZARDS IDENTIFICATION

2.1 Classification of the substance or mixture

GHS Classification in accordance with 29 CFR 1910 (OSHA HCS)

Acute toxicity, Inhalation (Category 2), H330 Reproductive toxicity (Category 1B), H360

Specific target organ toxicity - repeated exposure (Category 1), H372

Acute aquatic toxicity (Category 1), H400 Chronic aquatic toxicity (Category 1), H410

For the full text of the H-Statements mentioned in this Section, see Section 16.

2.2 GHS Label elements, including precautionary statements

Pictogram



Signal word Danger

Hazard statement(s)

H330 Fatal if inhaled.

H360 May damage fertility or the unborn child.

H372 Causes damage to organs through prolonged or repeated exposure.

H410 Very toxic to aquatic life with long lasting effects.

Precautionary statement(s)

P201 Obtain special instructions before use.

P202 Do not handle until all safety precautions have been read and

understood.

Sigma-Aldrich - 215457 Page 1 of 9

P260 Do not breathe dust/ fume/ gas/ mist/ vapours/ spray.

P264 Wash skin thoroughly after handling.

P270 Do not eat, drink or smoke when using this product.
P271 Use only outdoors or in a well-ventilated area.

P273 Avoid release to the environment.

P280 Wear protective gloves/ protective clothing/ eye protection/ face

protection.

P284 Wear respiratory protection.

P304 + P340 + P310 IF INHALED: Remove person to fresh air and keep comfortable for

breathing. Immediately call a POISON CENTER or doctor/physician.

P308 + P313 IF exposed or concerned: Get medical advice/ attention.

P391 Collect spillage.

P403 + P233 Store in a well-ventilated place. Keep container tightly closed.

P405 Store locked up.

P501 Dispose of contents/ container to an approved waste disposal plant.

2.3 Hazards not otherwise classified (HNOC) or not covered by GHS - none

3. COMPOSITION/INFORMATION ON INGREDIENTS

3.1 Substances

Formula : Hg

 Molecular weight
 : 200.59 g/mol

 CAS-No.
 : 7439-97-6

 EC-No.
 : 231-106-7

 Index-No.
 : 080-001-00-0

Hazardous components

Component	Classification	Concentration
Mercury		
	Acute Tox. 2; Repr. 1B; STOT RE 1; Aquatic Acute 1; Aquatic Chronic 1; H330, H360, H372,	
	H410	

For the full text of the H-Statements mentioned in this Section, see Section 16.

4. FIRST AID MEASURES

4.1 Description of first aid measures

General advice

Consult a physician. Show this safety data sheet to the doctor in attendance. Move out of dangerous area.

If inhaled

If breathed in, move person into fresh air. If not breathing, give artificial respiration. Consult a physician.

In case of skin contact

Wash off with soap and plenty of water. Take victim immediately to hospital. Consult a physician.

In case of eye contact

Flush eyes with water as a precaution.

If swallowed

Never give anything by mouth to an unconscious person. Rinse mouth with water. Consult a physician.

4.2 Most important symptoms and effects, both acute and delayed

The most important known symptoms and effects are described in the labelling (see section 2.2) and/or in section 11

4.3 Indication of any immediate medical attention and special treatment needed

No data available

Sigma-Aldrich - 215457 Page 2 of 9

5. FIREFIGHTING MEASURES

5.1 Extinguishing media

Suitable extinguishing media

Use water spray, alcohol-resistant foam, dry chemical or carbon dioxide.

5.2 Special hazards arising from the substance or mixture

Mercury/mercury oxides.

5.3 Advice for firefighters

Wear self-contained breathing apparatus for firefighting if necessary.

5.4 Further information

No data available

6. ACCIDENTAL RELEASE MEASURES

6.1 Personal precautions, protective equipment and emergency procedures

Wear respiratory protection. Avoid breathing vapours, mist or gas. Ensure adequate ventilation. Evacuate personnel to safe areas.

For personal protection see section 8.

6.2 Environmental precautions

Prevent further leakage or spillage if safe to do so. Do not let product enter drains. Discharge into the environment must be avoided.

6.3 Methods and materials for containment and cleaning up

Soak up with inert absorbent material and dispose of as hazardous waste. Keep in suitable, closed containers for disposal. In some instances, a mercury spill kit may be used. Please consult with your site EHS representative to determine the most appropriate clean up method. Soak up with inert absorbent material and dispose of as hazardous waste. Keep in suitable, closed containers for disposal.

6.4 Reference to other sections

For disposal see section 13.

7. HANDLING AND STORAGE

7.1 Precautions for safe handling

Avoid contact with skin and eyes. Avoid inhalation of vapour or mist.

For precautions see section 2.2.

7.2 Conditions for safe storage, including any incompatibilities

Keep container tightly closed in a dry and well-ventilated place. Containers which are opened must be carefully resealed and kept upright to prevent leakage.

Store under inert gas.

Storage class (TRGS 510): Non-combustible, acute toxic Cat. 1 and 2 / very toxic hazardous materials

7.3 Specific end use(s)

Apart from the uses mentioned in section 1.2 no other specific uses are stipulated

8. EXPOSURE CONTROLS/PERSONAL PROTECTION

8.1 Control parameters

Components with workplace control parameters

Component	CAS-No.	Value	Control parameters	Basis
			parameters	
Mercury	7439-97-6	С	0.1 mg/m3	USA. NIOSH Recommended
			_	Exposure Limits
	Remarks	Potential for dermal absorption		

Sigma-Aldrich - 215457 Page 3 of 9

CEIL	1.0mg/10m3	USA. Occupational Exposure Limits (OSHA) - Table Z-2	
TWA	0.05 mg/m3	USA. OSHA - TABLE Z-1 Limits for Air Contaminants - 1910.1000	
Skin notation	า		
TWA	0.025 mg/m3	USA. ACGIH Threshold Limit Values (TLV)	
Kidney dama Substances (see BEI® s Not classifia	for which there is	a Biological Exposure Index or Indices	
TWA	0.05 mg/m3	USA. NIOSH Recommended Exposure Limits	
Potential for dermal absorption			

Biological occupational exposure limits

Component	CAS-No.	Parameters	Value	Biological specimen	Basis		
Mercury	7439-97-6	Mercury	0.0400 mg/g	In urine	ACGIH - Biological Exposure Indices (BEI)		
	Remarks	Prior to shift	Prior to shift (16 hours after exposure ceases)				
		Mercury	15.0000 μg/l	In blood	ACGIH - Biological Exposure Indices (BEI)		
		End of shift	End of shift at end of workweek				

8.2 Exposure controls

Appropriate engineering controls

Avoid contact with skin, eyes and clothing. Wash hands before breaks and immediately after handling the product.

Personal protective equipment

Eye/face protection

Face shield and safety glasses Use equipment for eye protection tested and approved under appropriate government standards such as NIOSH (US) or EN 166(EU).

Skin protection

Handle with gloves. Gloves must be inspected prior to use. Use proper glove removal technique (without touching glove's outer surface) to avoid skin contact with this product. Dispose of contaminated gloves after use in accordance with applicable laws and good laboratory practices. Wash and dry hands.

Full contact

Material: Nitrile rubber

Minimum layer thickness: 0.11 mm Break through time: 480 min

Material tested: Dermatril® (KCL 740 / Aldrich Z677272, Size M)

Splash contact

Material: Nitrile rubber

Minimum layer thickness: 0.11 mm Break through time: 480 min

Material tested:Dermatril® (KCL 740 / Aldrich Z677272, Size M)

data source: KCL GmbH, D-36124 Eichenzell, phone +49 (0)6659 87300, e-mail sales@kcl.de, test method: EN374

If used in solution, or mixed with other substances, and under conditions which differ from EN 374, contact the supplier of the CE approved gloves. This recommendation is advisory only and must be evaluated by an industrial hygienist and safety officer familiar with the specific situation of anticipated use by our customers. It should not be construed as offering an approval for any specific use scenario.

Sigma-Aldrich - 215457 Page 4 of 9

Body Protection

Complete suit protecting against chemicals, The type of protective equipment must be selected according to the concentration and amount of the dangerous substance at the specific workplace.

Respiratory protection

Where risk assessment shows air-purifying respirators are appropriate use a full-face respirator with multipurpose combination (US) or type ABEK (EN 14387) respirator cartridges as a backup to engineering controls. If the respirator is the sole means of protection, use a full-face supplied air respirator. Use respirators and components tested and approved under appropriate government standards such as NIOSH (US) or CEN (EU).

Control of environmental exposure

Prevent further leakage or spillage if safe to do so. Do not let product enter drains. Discharge into the environment must be avoided.

9. PHYSICAL AND CHEMICAL PROPERTIES

9.1 Information on basic physical and chemical properties

Appearance Form: liquid a)

Colour: silver, white

Odour odourless b)

Odour Threshold No data available c) d) pΗ No data available

Melting point/freezing

point

Melting point/range: -38.87 °C (-37.97 °F) - lit.

Initial boiling point and

boiling range

356.6 °C (673.9 °F) - lit.

Flash point Not applicable Evaporation rate No data available Flammability (solid, gas) No data available

Upper/lower flammability or explosive limits No data available

< 0.01 hPa (< 0.01 mmHg) at 20 °C (68 °F) Vapour pressure 1 hPa (1 mmHg) at 126 °C (259 °F)

Vapour density 6.93 - (Air = 1.0)

m) Relative density 13.55 g/cm3 at 25 °C (77 °F) 0.00006 g/l at 25 °C (77 °F) n) Water solubility

Partition coefficient: n-

octanol/water

No data available

p) Auto-ignition No data available temperature

Decomposition

No data available

temperature

No data available

Viscosity r) s) Explosive properties No data available Oxidizing properties No data available

9.2 Other safety information

> Relative vapour density 6.93 - (Air = 1.0)

Sigma-Aldrich - 215457 Page 5 of 9

10. STABILITY AND REACTIVITY

10.1 Reactivity

No data available

10.2 Chemical stability

Stable under recommended storage conditions.

10.3 Possibility of hazardous reactions

No data available

10.4 Conditions to avoid

No data available

10.5 Incompatible materials

Strong oxidizing agents, Ammonia, Azides, Nitrates, Chlorates, Copper

10.6 Hazardous decomposition products

Other decomposition products - No data available

In the event of fire: see section 5

11. TOXICOLOGICAL INFORMATION

11.1 Information on toxicological effects

Acute toxicity

No data available

LC50 Inhalation - Rat - male - 2 h - < 27 mg/m3

Dermal: No data available

No data available

Skin corrosion/irritation

No data available

Serious eye damage/eye irritation

No data available

Respiratory or skin sensitisation

No data available

Germ cell mutagenicity

No data available

Carcinogenicity

This product is or contains a component that is not classifiable as to its carcinogenicity based on its IARC, ACGIH, NTP, or EPA classification.

IARC: 3 - Group 3: Not classifiable as to its carcinogenicity to humans (Mercury)

NTP: No component of this product present at levels greater than or equal to 0.1% is identified as a

known or anticipated carcinogen by NTP.

OSHA: No component of this product present at levels greater than or equal to 0.1% is identified as a

carcinogen or potential carcinogen by OSHA.

Reproductive toxicity

Presumed human reproductive toxicant

Specific target organ toxicity - single exposure

No data available

Specific target organ toxicity - repeated exposure

Causes damage to organs through prolonged or repeated exposure.

Aspiration hazard

No data available

Sigma-Aldrich - 215457 Page 6 of 9

Additional Information

RTECS: OV4550000

Mercury accumulates in almost all tissues, especially in the:, Kidney, Effects due to ingestion may include:, Nausea, Vomiting, Diarrhoea, intestinal bleeding

Stomach - Irregularities - Based on Human Evidence Stomach - Irregularities - Based on Human Evidence

12. ECOLOGICAL INFORMATION

12.1 Toxicity

Toxicity to fish mortality LC50 - Cyprinus carpio (Carp) - 0.160 mg/l - 96 h

12.2 Persistence and degradability

No data available

12.3 Bioaccumulative potential

Bioaccumulation Carassius auratus (goldfish) - 1,789 d

- 0.25 µg/l

Bioconcentration factor (BCF): 155,986

12.4 Mobility in soil

No data available

12.5 Results of PBT and vPvB assessment

PBT/vPvB assessment not available as chemical safety assessment not required/not conducted

12.6 Other adverse effects

An environmental hazard cannot be excluded in the event of unprofessional handling or disposal.

Very toxic to aquatic life with long lasting effects.

No data available

13. DISPOSAL CONSIDERATIONS

13.1 Waste treatment methods

Product

Offer surplus and non-recyclable solutions to a licensed disposal company. Contact a licensed professional waste disposal service to dispose of this material.

Contaminated packaging

Dispose of as unused product.

14. TRANSPORT INFORMATION

DOT (US)

UN number: 2809 Class: 8 (6.1) Packing group: III

Proper shipping name: A,W Mercury Reportable Quantity (RQ): 1 lbs

Poison Inhalation Hazard: No

IMDG

UN number: 2809 Class: 8 (6.1) Packing group: III EMS-No: F-A, S-B

Proper shipping name: MERCURY

Marine pollutant:yes

IATA

UN number: 2809 Class: 8 (6.1) Packing group: III

Proper shipping name: Mercury

15. REGULATORY INFORMATION

SARA 302 Components

No chemicals in this material are subject to the reporting requirements of SARA Title III, Section 302.

Sigma-Aldrich - 215457 Page 7 of 9

SARA 313 Components

This material does not contain any chemical components with known CAS numbers that exceed the threshold (De Minimis) reporting levels established by SARA Title III, Section 313.

SARA 311/312 Hazards

Acute Health Hazard, Chronic Health Hazard

Massachusetts Right To Know Components

CAS-No. Revision Date Mercury 7439-97-6 2007-07-01

Pennsylvania Right To Know Components

CAS-No. Revision Date Mercury 7439-97-6 2007-07-01

New Jersey Right To Know Components

 Mercury
 CAS-No.
 Revision Date

 2007-07-01
 2007-07-01

California Prop. 65 Components

WARNING: This product contains a chemical known to the CAS-No. Revision Date State of California to cause birth defects or other reproductive 7439-97-6 2013-12-20

harm. Mercury

16. OTHER INFORMATION

Full text of H-Statements referred to under sections 2 and 3.

Acute Tox. Acute toxicity

Aquatic Acute Acute aquatic toxicity
Aquatic Chronic Chronic aquatic toxicity

H330 Fatal if inhaled.

H360 May damage fertility or the unborn child.

H372 Causes damage to organs through prolonged or repeated exposure.

H400 Very toxic to aquatic life.

H410 Very toxic to aquatic life with long lasting effects.

Repr. Reproductive toxicity

HMIS Rating

Health hazard: 2
Chronic Health Hazard: *
Flammability: 0
Physical Hazard 0

NFPA Rating

Health hazard: 2
Fire Hazard: 0
Reactivity Hazard: 0

Further information

Copyright 2015 Sigma-Aldrich Co. LLC. License granted to make unlimited paper copies for internal use only. The above information is believed to be correct but does not purport to be all inclusive and shall be used only as a guide. The information in this document is based on the present state of our knowledge and is applicable to the product with regard to appropriate safety precautions. It does not represent any guarantee of the properties of the product. Sigma-Aldrich Corporation and its Affiliates shall not be held liable for any damage resulting from handling or from contact with the above product. See www.sigma-aldrich.com and/or the reverse side of invoice or packing slip for additional terms and conditions of sale.

Sigma-Aldrich - 215457 Page 8 of 9

Preparation Information Sigma-Aldrich Corporation Product Safety – Americas Region 1-800-521-8956

Revision Date: 12/02/2015 Print Date: 05/01/2016 Version: 3.12

Sigma-Aldrich - 215457 Page 9 of 9

SAFETY DATA SHEET

Version 4.7 Revision Date 05/23/2016 Print Date 06/23/2016

1. PRODUCT AND COMPANY IDENTIFICATION

1.1 Product identifiers

Product name : Arsenic

Product Number : 202657 Brand : Aldrich

Index-No. : 033-001-00-X

CAS-No. : 7440-38-2

1.2 Relevant identified uses of the substance or mixture and uses advised against

Identified uses : Laboratory chemicals, Synthesis of substances

1.3 Details of the supplier of the safety data sheet

Company : Sigma-Aldrich

3050 Spruce Street SAINT LOUIS MO 63103

USA

Telephone : +1 800-325-5832 Fax : +1 800-325-5052

1.4 Emergency telephone number

Emergency Phone # : (314) 776-6555

2. HAZARDS IDENTIFICATION

2.1 Classification of the substance or mixture

GHS Classification in accordance with 29 CFR 1910 (OSHA HCS)

Acute toxicity, Oral (Category 4), H302 Acute toxicity, Inhalation (Category 3), H331 Acute aquatic toxicity (Category 1), H400 Chronic aquatic toxicity (Category 1), H410

For the full text of the H-Statements mentioned in this Section, see Section 16.

2.2 GHS Label elements, including precautionary statements

Pictogram



Signal word Danger

Hazard statement(s)

H302 Harmful if swallowed. H331 Toxic if inhaled.

H410 Very toxic to aquatic life with long lasting effects.

Precautionary statement(s)

P261 Avoid breathing dust/ fume/ gas/ mist/ vapours/ spray.

P264 Wash skin thoroughly after handling.

P270 Do not eat, drink or smoke when using this product. P271 Use only outdoors or in a well-ventilated area.

P273 Avoid release to the environment.

P301 + P312 + P330 IF SWALLOWED: Call a POISON CENTER/doctor if you feel unwell.

Rinse mouth.

P304 + P340 + P311 IF INHALED: Remove person to fresh air and keep comfortable for

breathing, Call a POISON CENTER/doctor.

P391 Collect spillage.

P403 + P233 Store in a well-ventilated place. Keep container tightly closed.

P405 Store locked up.

P501 Dispose of contents/ container to an approved waste disposal plant.

2.3 Hazards not otherwise classified (HNOC) or not covered by GHS - none

3. COMPOSITION/INFORMATION ON INGREDIENTS

3.1 Substances

Formula : As

 Molecular weight
 : 74.92 g/mol

 CAS-No.
 : 7440-38-2

 EC-No.
 : 231-148-6

 Index-No.
 : 033-001-00-X

Hazardous components

Component	Classification	Concentration
Arsenic		
	Acute Tox. 4; Acute Tox. 3; Aquatic Acute 1; Aquatic Chronic 1; H302, H331, H410	<= 100 %

For the full text of the H-Statements mentioned in this Section, see Section 16.

4. FIRST AID MEASURES

4.1 Description of first aid measures

General advice

Consult a physician. Show this safety data sheet to the doctor in attendance. Move out of dangerous area.

If inhaled

If breathed in, move person into fresh air. If not breathing, give artificial respiration. Consult a physician.

In case of skin contact

Wash off with soap and plenty of water. Take victim immediately to hospital. Consult a physician.

In case of eye contact

Flush eyes with water as a precaution.

If swallowed

Never give anything by mouth to an unconscious person. Rinse mouth with water. Consult a physician.

4.2 Most important symptoms and effects, both acute and delayed

The most important known symptoms and effects are described in the labelling (see section 2.2) and/or in section 11

4.3 Indication of any immediate medical attention and special treatment needed

No data available

5. FIREFIGHTING MEASURES

5.1 Extinguishing media

Suitable extinguishing media

Use water spray, alcohol-resistant foam, dry chemical or carbon dioxide.

5.2 Special hazards arising from the substance or mixture

No data available

5.3 Advice for firefighters

Wear self-contained breathing apparatus for firefighting if necessary.

Aldrich - 202657 Page 2 of 8

5.4 Further information

No data available

6. ACCIDENTAL RELEASE MEASURES

6.1 Personal precautions, protective equipment and emergency procedures

Wear respiratory protection. Avoid dust formation. Avoid breathing vapours, mist or gas. Ensure adequate ventilation. Evacuate personnel to safe areas. Avoid breathing dust.

For personal protection see section 8.

6.2 Environmental precautions

Prevent further leakage or spillage if safe to do so. Do not let product enter drains. Discharge into the environment must be avoided.

6.3 Methods and materials for containment and cleaning up

Pick up and arrange disposal without creating dust. Sweep up and shovel. Keep in suitable, closed containers for disposal.

6.4 Reference to other sections

For disposal see section 13.

7. HANDLING AND STORAGE

7.1 Precautions for safe handling

Avoid contact with skin and eyes. Avoid formation of dust and aerosols. Further processing of solid materials may result in the formation of combustible dusts. The potential for combustible dust formation should be taken into consideration before additional processing occurs.

Provide appropriate exhaust ventilation at places where dust is formed.

For precautions see section 2.2.

7.2 Conditions for safe storage, including any incompatibilities

Keep container tightly closed in a dry and well-ventilated place.

Storage class (TRGS 510): Non-combustible, acute toxic Cat. 1 and 2 / very toxic hazardous materials

7.3 Specific end use(s)

Apart from the uses mentioned in section 1.2 no other specific uses are stipulated

8. EXPOSURE CONTROLS/PERSONAL PROTECTION

8.1 Control parameters

Components with workplace control parameters

Component	CAS-No.	Value	Control parameters	Basis	
Arsenic	7440-38-2	TWA	0.01 mg/m3	USA. ACGIH Threshold Limit Values (TLV)	
	Remarks	Lung cancer Substances for which there is a Biological Exposure Index or Indices (see BEI® section) Confirmed human carcinogen			
		С	0.0020 mg/m3	USA. NIOSH Recommended Exposure Limits	
		Potential Oc See Append 15 minute co		ogen	

Biological occupational exposure limits

Component	CAS-No.	Parameters	Value	Biological specimen	Basis	
Arsenic	7440-38-2	inorganic arsenic plus methylated metabolites	35µg As/l	In urine	ACGIH - Biological Exposure Indices (BEI)	
	Remarks	End of the workweek (After four or five consecutive working days				

Aldrich - 202657 Page 3 of 8

with exposure)			
inorganic arsenic plus methylated metabolites	35µg As/l	Urine	ACGIH - Biological Exposure Indices (BEI)
End of the wor with exposure)	`	four or five consecu	tive working days

8.2 Exposure controls

Appropriate engineering controls

Avoid contact with skin, eyes and clothing. Wash hands before breaks and immediately after handling the product.

Personal protective equipment

Eye/face protection

Face shield and safety glasses Use equipment for eye protection tested and approved under appropriate government standards such as NIOSH (US) or EN 166(EU).

Skin protection

Handle with gloves. Gloves must be inspected prior to use. Use proper glove removal technique (without touching glove's outer surface) to avoid skin contact with this product. Dispose of contaminated gloves after use in accordance with applicable laws and good laboratory practices. Wash and dry hands.

Full contact

Material: Nitrile rubber

Minimum layer thickness: 0.11 mm Break through time: 480 min

Material tested: Dermatril® (KCL 740 / Aldrich Z677272, Size M)

Splash contact

Material: Nitrile rubber

Minimum layer thickness: 0.11 mm Break through time: 480 min

Material tested: Dermatril® (KCL 740 / Aldrich Z677272, Size M)

data source: KCL GmbH, D-36124 Eichenzell, phone +49 (0)6659 87300, e-mail sales@kcl.de, test method: EN374

If used in solution, or mixed with other substances, and under conditions which differ from EN 374, contact the supplier of the CE approved gloves. This recommendation is advisory only and must be evaluated by an industrial hygienist and safety officer familiar with the specific situation of anticipated use by our customers. It should not be construed as offering an approval for any specific use scenario.

Body Protection

Complete suit protecting against chemicals, The type of protective equipment must be selected according to the concentration and amount of the dangerous substance at the specific workplace.

Respiratory protection

Where risk assessment shows air-purifying respirators are appropriate use a full-face particle respirator type N99 (US) or type P2 (EN 143) respirator cartridges as a backup to engineering controls. If the respirator is the sole means of protection, use a full-face supplied air respirator. Use respirators and components tested and approved under appropriate government standards such as NIOSH (US) or CEN (EU).

Control of environmental exposure

Prevent further leakage or spillage if safe to do so. Do not let product enter drains. Discharge into the environment must be avoided.

9. PHYSICAL AND CHEMICAL PROPERTIES

9.1 Information on basic physical and chemical properties

a) Appearance Form: Pieces Colour: grey

b) Odour No data available
c) Odour Threshold No data available

Aldrich - 202657 Page 4 of 8

d) pH No data available

e) Melting point/freezing Melting point/range: 817 °C (1,503 °F) - lit.

point

f) Initial boiling point and 613 °C (1,135 °F) - lit.

boiling range

g) Flash point Not applicable
h) Evaporation rate No data available

i) Flammability (solid, gas) No data available

j) Upper/lower No data available flammability or explosive limits

k) Vapour pressure No data availablel) Vapour density No data available

m) Relative density 5.727 g/mL at 25 °C (77 °F)

n) Water solubility No data available
 o) Partition coefficient: n- No data available octanol/water

o) Auto-ignition

No data available

q) Decomposition temperature

temperature

No data available

r) Viscosity No data availables) Explosive properties No data availablet) Oxidizing properties No data available

9.2 Other safety information

No data available

10. STABILITY AND REACTIVITY

10.1 Reactivity

No data available

10.2 Chemical stability

Stable under recommended storage conditions.

10.3 Possibility of hazardous reactions

No data available

10.4 Conditions to avoid

Heat Exposure to air may affect product quality.

10.5 Incompatible materials

Oxidizing agents, Halogens, Palladium undergoes a violent reaction with arsenic, Zinc, Platinum oxide, Nitrogen trichloride, Bromine azide

10.6 Hazardous decomposition products

Hazardous decomposition products formed under fire conditions. - Arsenic oxides

Other decomposition products - No data available

In the event of fire: see section 5

Aldrich - 202657 Page 5 of 8

11. TOXICOLOGICAL INFORMATION

11.1 Information on toxicological effects

Acute toxicity

LD50 Oral - Rat - 763 mg/kg

Remarks: Behavioral: Ataxia. Diarrhoea

LD50 Oral - Mouse - 145 mg/kg

Remarks: Behavioral: Ataxia. Diarrhoea

Inhalation: No data available Dermal: No data available

No data available

Skin corrosion/irritation

No data available

Serious eye damage/eye irritation

No data available

Respiratory or skin sensitisation

No data available

Germ cell mutagenicity

No data available

Carcinogenicity

This is or contains a component that has been reported to be carcinogenic based on its IARC, OSHA, ACGIH, NTP, or EPA classification.

IARC: 1 - Group 1: Carcinogenic to humans (Arsenic)

NTP: Known to be human carcinogen (Arsenic)

Known to be human carcinogen (Arsenic)

OSHA: OSHA specifically regulated carcinogen (Arsenic)

Reproductive toxicity

No data available

No data available

Specific target organ toxicity - single exposure

No data available

Specific target organ toxicity - repeated exposure

No data available

Aspiration hazard

No data available

Additional Information

RTECS: CG0525000

Absorption into the body leads to the formation of methemoglobin which in sufficient concentration causes cyanosis. Onset may be delayed 2 to 4 hours or longer.

Stomach - Irregularities - Based on Human Evidence Stomach - Irregularities - Based on Human Evidence

12. ECOLOGICAL INFORMATION

12.1 Toxicity

Aldrich - 202657 Page 6 of 8

Toxicity to fish LC50 - Pimephales promelas (fathead minnow) - 9.9 mg/l - 96.0 h

Toxicity to daphnia and

EC50 - Daphnia magna (Water flea) - 3.8 mg/l - 48 h

other aquatic invertebrates

12.2 Persistence and degradability

No data available

12.3 Bioaccumulative potential

No data available

12.4 Mobility in soil

No data available

12.5 Results of PBT and vPvB assessment

PBT/vPvB assessment not available as chemical safety assessment not required/not conducted

12.6 Other adverse effects

An environmental hazard cannot be excluded in the event of unprofessional handling or disposal. Very toxic to aquatic life with long lasting effects.

13. DISPOSAL CONSIDERATIONS

13.1 Waste treatment methods

Product

Offer surplus and non-recyclable solutions to a licensed disposal company. Contact a licensed professional waste disposal service to dispose of this material. Dissolve or mix the material with a combustible solvent and burn in a chemical incinerator equipped with an afterburner and scrubber.

Contaminated packaging

Dispose of as unused product.

14. TRANSPORT INFORMATION

DOT (US)

UN number: 1558 Class: 6.1 Packing group: II

Proper shipping name: Arsenic Reportable Quantity (RQ): 1 lbs

Poison Inhalation Hazard: No

IMDG

UN number: 1558 Class: 6.1 Packing group: II EMS-No: F-A, S-A

Proper shipping name: ARSENIC

Marine pollutant:yes

IATA

UN number: 1558 Class: 6.1 Packing group: II

Proper shipping name: Arsenic

15. REGULATORY INFORMATION

SARA 302 Components

No chemicals in this material are subject to the reporting requirements of SARA Title III, Section 302.

SARA 313 Components

The following components are subject to reporting levels established by SARA Title III, Section 313:

CAS-No. Revision Date 7440-38-2 2007-07-01

SARA 311/312 Hazards

Acute Health Hazard. Chronic Health Hazard

Massachusetts Right To Know Components

CAS-No. Revision Date 7440-38-2 2007-07-01

Aldrich - 202657 Page 7 of 8

Pennsylvania Right To Know Components

CAS-No. Revision Date Arsenic 7440-38-2 2007-07-01

New Jersey Right To Know Components

CAS-No. Revision Date 7440-38-2 2007-07-01

California Prop. 65 Components

WARNING! This product contains a chemical known to the State of California to cause cancer. CAS-No. Revision Date 2008-10-10

Arsenic

16. OTHER INFORMATION

Full text of H-Statements referred to under sections 2 and 3.

Acute Tox. Acute toxicity

Aquatic Acute Acute aquatic toxicity
Aquatic Chronic Chronic aquatic toxicity
H302 Harmful if swallowed.
Toxic if inhaled.

H400 Very toxic to aquatic life.

H410 Very toxic to aquatic life with long lasting effects.

HMIS Rating

Health hazard: 2
Chronic Health Hazard: *
Flammability: 0
Physical Hazard 0

NFPA Rating

Health hazard: 2
Fire Hazard: 0
Reactivity Hazard: 0

Further information

Copyright 2016 Sigma-Aldrich Co. LLC. License granted to make unlimited paper copies for internal use only. The above information is believed to be correct but does not purport to be all inclusive and shall be used only as a guide. The information in this document is based on the present state of our knowledge and is applicable to the product with regard to appropriate safety precautions. It does not represent any guarantee of the properties of the product. Sigma-Aldrich Corporation and its Affiliates shall not be held liable for any damage resulting from handling or from contact with the above product. See www.sigma-aldrich.com and/or the reverse side of invoice or packing slip for additional terms and conditions of sale.

Preparation Information

Sigma-Aldrich Corporation Product Safety – Americas Region 1-800-521-8956

Version: 4.7 Revision Date: 05/23/2016 Print Date: 06/23/2016

Aldrich - 202657 Page 8 of 8

SAFETY DATA SHEET

Version 4.7 Revision Date 12/28/2015 Print Date 05/01/2016

1. PRODUCT AND COMPANY IDENTIFICATION

1.1 Product identifiers

Product name : Nickel

Product Number : 268259
Brand : Aldrich
Index-No. : 028-002-00-7

CAS-No. : 7440-02-0

1.2 Relevant identified uses of the substance or mixture and uses advised against

Identified uses : Laboratory chemicals, Synthesis of substances

1.3 Details of the supplier of the safety data sheet

Company : Sigma-Aldrich

3050 Spruce Street SAINT LOUIS MO 63103

USA

Telephone : +1 800-325-5832 Fax : +1 800-325-5052

1.4 Emergency telephone number

Emergency Phone # : (314) 776-6555

2. HAZARDS IDENTIFICATION

2.1 Classification of the substance or mixture

GHS Classification in accordance with 29 CFR 1910 (OSHA HCS)

Skin sensitisation (Category 1), H317 Carcinogenicity (Category 2), H351

Specific target organ toxicity - repeated exposure, Inhalation (Category 1), H372

Acute aquatic toxicity (Category 3), H402 Chronic aquatic toxicity (Category 3), H412

For the full text of the H-Statements mentioned in this Section, see Section 16.

2.2 GHS Label elements, including precautionary statements

Pictogram

Signal word Danger

Hazard statement(s)

H317 May cause an allergic skin reaction. H351 Suspected of causing cancer.

H372 Causes damage to organs through prolonged or repeated exposure if

inhaled.

H412 Harmful to aquatic life with long lasting effects.

Precautionary statement(s)

P201 Obtain special instructions before use.

P202 Do not handle until all safety precautions have been read and

Aldrich - 268259 Page 1 of 8

understood.

P260 Do not breathe dust/ fume/ gas/ mist/ vapours/ spray.

P264 Wash skin thoroughly after handling.

P270 Do not eat, drink or smoke when using this product.

P272 Contaminated work clothing should not be allowed out of the workplace.

P273 Avoid release to the environment.

P280 Wear protective gloves/ protective clothing/ eye protection/ face

protection.

P302 + P352 IF ON SKIN: Wash with plenty of soap and water.
P308 + P313 IF exposed or concerned: Get medical advice/ attention.
P333 + P313 If skin irritation or rash occurs: Get medical advice/ attention.

P363 Wash contaminated clothing before reuse.

P405 Store locked up.

P501 Dispose of contents/ container to an approved waste disposal plant.

2.3 Hazards not otherwise classified (HNOC) or not covered by GHS - none

3. COMPOSITION/INFORMATION ON INGREDIENTS

3.1 Substances

Formula : Ni

 Molecular weight
 : 58.69 g/mol

 CAS-No.
 : 7440-02-0

 EC-No.
 : 231-111-4

 Index-No.
 : 028-002-00-7

Hazardous components

Component	Classification	Concentration
Nickel		
	Skin Sens. 1; Carc. 2; STOT	<= 100 %
	RE 1; Aquatic Acute 3; Aquatic	
	Chronic 3; H317, H351, H372,	
	H412	

For the full text of the H-Statements mentioned in this Section, see Section 16.

4. FIRST AID MEASURES

4.1 Description of first aid measures

General advice

Consult a physician. Show this safety data sheet to the doctor in attendance. Move out of dangerous area.

If inhaled

If breathed in, move person into fresh air. If not breathing, give artificial respiration. Consult a physician.

In case of skin contact

Wash off with soap and plenty of water. Take victim immediately to hospital. Consult a physician.

In case of eye contact

Flush eyes with water as a precaution.

If swallowed

Never give anything by mouth to an unconscious person. Rinse mouth with water. Consult a physician.

4.2 Most important symptoms and effects, both acute and delayed

The most important known symptoms and effects are described in the labelling (see section 2.2) and/or in section 11

4.3 Indication of any immediate medical attention and special treatment needed

No data available

5. FIREFIGHTING MEASURES

5.1 Extinguishing media

Suitable extinguishing media

Use water spray, alcohol-resistant foam, dry chemical or carbon dioxide.

Aldrich - 268259 Page 2 of 8

5.2 Special hazards arising from the substance or mixture

Nickel/nickel oxides

5.3 Advice for firefighters

Wear self-contained breathing apparatus for firefighting if necessary.

5.4 Further information

No data available

6. ACCIDENTAL RELEASE MEASURES

6.1 Personal precautions, protective equipment and emergency procedures

Use personal protective equipment. Avoid dust formation. Avoid breathing vapours, mist or gas. Ensure adequate ventilation. Evacuate personnel to safe areas. Avoid breathing dust.

For personal protection see section 8.

6.2 Environmental precautions

Prevent further leakage or spillage if safe to do so. Do not let product enter drains. Discharge into the environment must be avoided.

6.3 Methods and materials for containment and cleaning up

Pick up and arrange disposal without creating dust. Sweep up and shovel. Keep in suitable, closed containers for disposal.

6.4 Reference to other sections

For disposal see section 13.

7. HANDLING AND STORAGE

7.1 Precautions for safe handling

Further processing of solid materials may result in the formation of combustible dusts. The potential for combustible dust formation should be taken into consideration before additional processing occurs. Avoid contact with skin and eyes. Avoid formation of dust and aerosols.

Provide appropriate exhaust ventilation at places where dust is formed.

For precautions see section 2.2.

7.2 Conditions for safe storage, including any incompatibilities

Keep container tightly closed in a dry and well-ventilated place.

Storage class (TRGS 510): Non-combustible, acute toxic Cat.3 / toxic hazardous materials or hazardous materials causing chronic effects

7.3 Specific end use(s)

Apart from the uses mentioned in section 1.2 no other specific uses are stipulated

8. EXPOSURE CONTROLS/PERSONAL PROTECTION

8.1 Control parameters

Components with workplace control parameters

Components with	· ····································	pa. a		
Component	CAS-No.	Value	Control parameters	Basis
Nickel	7440-02-0	TWA	1.500000 mg/m3	USA. ACGIH Threshold Limit Values (TLV)
	Remarks	Dermatitis		
		Pneumoco	niosis	
		Not suspe	cted as a human o	carcinogen
		TWA	1.000000 mg/m3	USA. Occupational Exposure Limits (OSHA) - Table Z-1 Limits for Air Contaminants
		TWA	0.015000 mg/m3	USA. NIOSH Recommended Exposure Limits
		Potential C	Occupational Carc	inogen
		See Apper	ndix A	

Aldrich - 268259 Page 3 of 8

TWA	1.000000 mg/m3	USA. Occupational Exposure Limits (OSHA) - Table Z-1 Limits for Air Contaminants	
TWA	0.015000 mg/m3	USA. NIOSH Recommended Exposure Limits	
Potential Oc	cupational Carcin	ogen	
See Append	A xib		
TWA	1.5 mg/m3	USA. ACGIH Threshold Limit Values (TLV)	
Dermatitis			
Pneumocon	iosis		
Not suspect	ed as a human ca	ırcinogen	
TWA	1 mg/m3	USA. Occupational Exposure Limits (OSHA) - Table Z-1 Limits for Air Contaminants	
TWA	0.015 mg/m3	USA. NIOSH Recommended Exposure Limits	
Potential Oc	cupational Carcin	ogen	
See Appendix A			

8.2 Exposure controls

Appropriate engineering controls

Handle in accordance with good industrial hygiene and safety practice. Wash hands before breaks and at the end of workday.

Personal protective equipment

Eye/face protection

Face shield and safety glasses Use equipment for eye protection tested and approved under appropriate government standards such as NIOSH (US) or EN 166(EU).

Skin protection

Handle with gloves. Gloves must be inspected prior to use. Use proper glove removal technique (without touching glove's outer surface) to avoid skin contact with this product. Dispose of contaminated gloves after use in accordance with applicable laws and good laboratory practices. Wash and dry hands.

Full contact

Material: Nitrile rubber

Minimum layer thickness: 0.11 mm Break through time: 480 min

Material tested: Dermatril® (KCL 740 / Aldrich Z677272, Size M)

Splash contact

Material: Nitrile rubber

Minimum layer thickness: 0.11 mm Break through time: 480 min

Material tested: Dermatril® (KCL 740 / Aldrich Z677272, Size M)

data source: KCL GmbH, D-36124 Eichenzell, phone +49 (0)6659 87300, e-mail sales@kcl.de, test method:

EN374

If used in solution, or mixed with other substances, and under conditions which differ from EN 374, contact the supplier of the CE approved gloves. This recommendation is advisory only and must be evaluated by an industrial hygienist and safety officer familiar with the specific situation of anticipated use by our customers. It should not be construed as offering an approval for any specific use scenario.

Body Protection

Complete suit protecting against chemicals, The type of protective equipment must be selected according to the concentration and amount of the dangerous substance at the specific workplace.

Respiratory protection

Where risk assessment shows air-purifying respirators are appropriate use a full-face particle respirator type N100 (US) or type P3 (EN 143) respirator cartridges as a backup to engineering controls. If the respirator is the sole means of protection, use a full-face supplied air respirator. Use respirators and components tested and approved under appropriate government standards such as NIOSH (US) or CEN (EU).

Aldrich - 268259 Page 4 of 8

Control of environmental exposure

Prevent further leakage or spillage if safe to do so. Do not let product enter drains. Discharge into the environment must be avoided.

9. PHYSICAL AND CHEMICAL PROPERTIES

9.1 Information on basic physical and chemical properties

Appearance Form: Foil

Colour: white, silver, metallic

No data available b) Odour Odour Threshold No data available No data available d) рΗ

Melting point/freezing e)

point

Melting point/range: 1,453 °C (2,647 °F) - lit.

Initial boiling point and f)

boiling range

2,732 °C (4,950 °F) - lit.

g) Flash point Not applicable No data available h) Evaporation rate Flammability (solid, gas) No data available

Upper/lower flammability or explosive limits No data available

Vapour pressure 1 hPa (1 mmHg) at 1,810 °C (3,290 °F)

Vapour density No data available

m) Relative density 8.9 g/mL at 25 °C (77 °F)

n) Water solubility insoluble

Partition coefficient: n-

octanol/water

No data available

No data available Auto-ignition

temperature

No data available Decomposition

temperature

r) Viscosity No data available

Explosive properties No data available Oxidizing properties No data available

9.2 Other safety information

No data available

10. STABILITY AND REACTIVITY

10.1 Reactivity

No data available

10.2 Chemical stability

Stable under recommended storage conditions.

Possibility of hazardous reactions 10.3

No data available

10.4 Conditions to avoid

No data available

Aldrich - 268259 Page 5 of 8

10.5 Incompatible materials

acids, Oxidizing agents, Sulphur compounds, Hydrogen gas, Oxygen, Methanol, organic solvents, Aluminium, Fluorine, Ammonia

10.6 Hazardous decomposition products

Other decomposition products - No data available

In the event of fire: see section 5

11. TOXICOLOGICAL INFORMATION

11.1 Information on toxicological effects

Acute toxicity

No data available

Inhalation: No data available

Dermal: No data available

No data available

Skin corrosion/irritation

No data available

Serious eye damage/eye irritation

No data available

Respiratory or skin sensitisation

May cause sensitisation by skin contact.

Germ cell mutagenicity

No data available

Carcinogenicity

Limited evidence of carcinogenicity in animal studies

IARC: 2B - Group 2B: Possibly carcinogenic to humans (Nickel)

1 - Group 1: Carcinogenic to humans (Nickel)

2B - Group 2B: Possibly carcinogenic to humans (Nickel)

IARC: 2B - Group 2B: Possibly carcinogenic to humans (Nickel)

1 - Group 1: Carcinogenic to humans (Nickel)

2B - Group 2B: Possibly carcinogenic to humans (Nickel)

NTP: Reasonably anticipated to be a human carcinogen (Nickel)

Reasonably anticipated to be a human carcinogen (Nickel)

OSHA: No component of this product present at levels greater than or equal to 0.1% is identified as a

carcinogen or potential carcinogen by OSHA.

Reproductive toxicity

No data available

No data available

Specific target organ toxicity - single exposure

No data available

Specific target organ toxicity - repeated exposure

Inhalation - Causes damage to organs through prolonged or repeated exposure.

Aspiration hazard

No data available

Aldrich - 268259 Page 6 of 8

Additional Information

RTECS: QR5950000

Stomach - Irregularities - Based on Human Evidence Stomach - Irregularities - Based on Human Evidence

12. ECOLOGICAL INFORMATION

12.1 Toxicity

Toxicity to fish LC50 - Cyprinus carpio (Carp) - 1.3 mg/l - 96 h

Toxicity to daphnia and

EC50 - Daphnia magna (Water flea) - 1 mg/l - 48 h

other aquatic invertebrates

12.2 Persistence and degradability

Not applicable

12.3 Bioaccumulative potential

No data available

12.4 Mobility in soil

No data available

12.5 Results of PBT and vPvB assessment

PBT/vPvB assessment not available as chemical safety assessment not required/not conducted

12.6 Other adverse effects

An environmental hazard cannot be excluded in the event of unprofessional handling or disposal. Harmful to aquatic life with long lasting effects.

13. DISPOSAL CONSIDERATIONS

13.1 Waste treatment methods

Product

Offer surplus and non-recyclable solutions to a licensed disposal company. Contact a licensed professional waste disposal service to dispose of this material. Dissolve or mix the material with a combustible solvent and burn in a chemical incinerator equipped with an afterburner and scrubber.

Contaminated packaging

Dispose of as unused product.

14. TRANSPORT INFORMATION

DOT (US)

Not dangerous goods

IMDG

Not dangerous goods

IATA

Not dangerous goods

15. REGULATORY INFORMATION

SARA 302 Components

No chemicals in this material are subject to the reporting requirements of SARA Title III, Section 302.

SARA 313 Components

The following components are subject to reporting levels established by SARA Title III, Section 313:

CAS-No. Revision Date 7440-02-0 2007-07-01

SARA 311/312 Hazards

Acute Health Hazard, Chronic Health Hazard

Massachusetts Right To Know Components

Aldrich - 268259 Page 7 of 8

	CAS-No.	Revision Date
Nickel	7440-02-0	2007-07-01
Pennsylvania Right To Know Components		
	CAS-No.	Revision Date
Nickel	7440-02-0	2007-07-01
New Jersey Right To Know Components		
	CAS-No.	Revision Date
Nickel	7440-02-0	2007-07-01
California Prop. 65 Components		
WARNING! This product contains a chemical known to the	CAS-No.	Revision Date
State of California to cause cancer.	7440-02-0	2007-09-28
Nickel		

16. OTHER INFORMATION

Full text of H-Statements referred to under sections 2 and 3.

Aquatic Acute Acute aquatic toxicity
Aquatic Chronic Chronic aquatic toxicity

Carc. Carcinogenicity

H317 May cause an allergic skin reaction. H351 Suspected of causing cancer.

H372 Causes damage to organs through prolonged or repeated exposure if inhaled.

H402 Harmful to aquatic life.

H412 Harmful to aquatic life with long lasting effects.

HMIS Rating

Health hazard: 2
Chronic Health Hazard: *
Flammability: 0
Physical Hazard 0

NFPA Rating

Health hazard: 2
Fire Hazard: 0
Reactivity Hazard: 0

Further information

Copyright 2015 Sigma-Aldrich Co. LLC. License granted to make unlimited paper copies for internal use only. The above information is believed to be correct but does not purport to be all inclusive and shall be used only as a guide. The information in this document is based on the present state of our knowledge and is applicable to the product with regard to appropriate safety precautions. It does not represent any guarantee of the properties of the product. Sigma-Aldrich Corporation and its Affiliates shall not be held liable for any damage resulting from handling or from contact with the above product. See www.sigma-aldrich.com and/or the reverse side of invoice or packing slip for additional terms and conditions of sale.

Preparation Information

Sigma-Aldrich Corporation Product Safety – Americas Region 1-800-521-8956

Version: 4.7 Revision Date: 12/28/2015 Print Date: 05/01/2016

Aldrich - 268259 Page 8 of 8



Page: 1 of 5

Revision: 04/16/2015 Supersedes Revision: 06/09/2011

according to Regulation (EC) No. 1907/2006 as amended by (EC) No. 1272/2008

Section 1. Identification of the Substance/Mixture and of the Company/Undertaking

1.1 Product Code: 700552

Product Name: Calcium Standard

1.2 Relevant identified uses of the substance or mixture and uses advised against:

Relevant identified uses: For research use only, not for human or veterinary use.

1.3 Details of the Supplier of the Safety Data Sheet:

Company Name: Cayman Chemical Company

1180 E. Ellsworth Rd.

Ann Arbor, MI 48108

Web site address: www.caymanchem.com

Information: Cayman Chemical Company +1 (734)971-3335

1.4 Emergency telephone number:

Emergency Contact: CHEMTREC Within USA and Canada: +1 (800)424-9300

CHEMTREC Outside USA and Canada: +1 (703)527-3887

Section 2. Hazards Identification

2.1 Classification of the Substance or Mixture:

2.1.1 Classification according to Regulation (EC) No 1272/2008 [CLP]:

Skin Corrosion/Irritation, Category 3

2.2 Label Elements:

2.2.1 Labeling according to Regulation (EC) No 1272/2008 [CLP]:

GHS Signal Word: Warning

GHS Hazard Phrases:

H316: Causes mild skin irritation.

GHS Precaution Phrases:

No phrases apply.

GHS Response Phrases:

P332+313: If skin irritation occurs, get medical advice/attention.

GHS Storage and Disposal Phrases:

Please refer to Section 7 for Storage and Section 13 for Disposal information.

2.3 Adverse Human Health Causes mild skin irritation.

Effects and Symptoms: Material may be irritating to the mucous membranes and upper respiratory tract.

May be harmful by inhalation, ingestion, or skin absorption.

May cause eye or respiratory system irritation.

To the best of our knowledge, the toxicological properties have not been thoroughly investigated.

Section 3. Composition/Information on Ingredients

CAS#/ RTECS#	Hazardous Components (Chemical Name)/ REACH Registration No.	Concentration	EC No./ EC Index No.	GHS Classification
471-34-1 FF9335000	Calcium carbonate	2.0 %	207-439-9 NA	No data available.
77-86-1 TY2900000	Trizma base	1.21 %	201-064-4 NA	Skin Corr. 2: H315 Eye Damage 2: H319 STOT (SE) 3: H335 H336
7732-18-5	Water	96.79 %	231-791-2	No data available.

Multi-region format

Cauman

SAFETY DATA SHEETCalcium Standard

Page: 2 of 5

Revision: 04/16/2015

Supersedes Revision: 06/09/2011

ZC0110000 NA

Section 4. First Aid Measures

4.1 Description of First Aid No data available.

Measures:

In Case of Inhalation: Remove to fresh air. If not breathing, give artificial respiration or give oxygen by trained personnel.

Get immediate medical attention.

In Case of Skin Contact: Immediately wash skin with soap and plenty of water for at least 15 minutes. Remove contaminated

clothing. Get medical attention if symptoms occur. Wash clothing before reuse.

In Case of Eye Contact: Hold eyelids apart and flush eyes with plenty of water for at least 15 minutes. Have eyes examined

and tested by medical personnel.

In Case of Ingestion: Wash out mouth with water provided person is conscious. Never give anything by mouth to an

unconscious person. Get medical attention. Do NOT induce vomiting unless directed to do so by

medical personnel.

Section 5. Fire Fighting Measures

5.1 Suitable Extinguishing Use alcohol-resistant foam, carbon dioxide, water, or dry chemical spray.

Media: Use water spray to cool fire-exposed containers.

Unsuitable Extinguishing A solid water stream may be inefficient.

Media:

5.2 Flammable Properties and No data available.

Hazards:

Flash Pt: No data.

Explosive Limits: LEL: No data. UEL: No data.

Autoignition Pt: No data.

5.3 Fire Fighting Instructions: As in any fire, wear self-contained breathing apparatus pressure-demand (NIOSH approved or

equivalent), and full protective gear to prevent contact with skin and eyes.

Section 6. Accidental Release Measures

6.1 Protective Precautions, Avoid breathing vapors and provide adequate ventilation.

Protective Equipment and As conditions warrant, wear a NIOSH approved self-contained breathing apparatus, or respirator,

Emergency Procedures: and appropriate personal protection (rubber boots, safety goggles, and heavy rubber gloves).

6.2 Environmental Take steps to avoid release into the environment, if safe to do so.

Precautions:

6.3 Methods and Material For Contain spill and collect, as appropriate.

Containment and Cleaning Transfer to a chemical waste container for disposal in accordance with local regulations.

Up:

Section 7. Handling and Storage

7.1 Precautions To Be Taken Avoid breathing dust/fume/gas/mist/vapours/spray.

in Handling: Avoid prolonged or repeated exposure.

7.2 Precautions To Be Taken Keep container tightly closed.

in Storing: Store in accordance with information listed on the product insert.



Revision: 04/16/2015 Supersedes Revision: 06/09/2011

Section 8. Exposure Controls/Personal Protection

8.1 Exposure Parameters:

CAS#	Partial Chemical Name	Britain EH40	France VL	Europe
471-34-1	Calcium carbonate	No data.	TWA: 10 mg/m3	No data.
77-86-1	Trizma base	No data.	No data.	No data.
7732-18-5	Water	No data.	No data.	No data.
CAS#	Partial Chemical Name	OSHA TWA	ACGIH TWA	Other Limits
471-34-1	Calcium carbonate	No data.	TLV: 10 mg/m3 (E)	No data.
77-86-1	Trizma base	No data.	No data.	No data.
7732-18-5	Water	No data.	No data.	No data.

8.2 Exposure Controls:

8.2.1 Engineering Controls Use process enclosures, local exhaust ventilation, or other engineering controls to control airborne

(Ventilation etc.): levels below recommended exposure limits.

8.2.2 Personal protection equipment:

Eye Protection: Safety glasses

Protective Gloves: Compatible chemical-resistant gloves

Other Protective Clothing: Lab coat

Respiratory Equipment NIOSH approved respirator, as conditions warrant.

(Specify Type):

Work/Hygienic/Maintenan Do not take internally.

ce Practices: Facilities storing or utilizing this material should be equipped with an eyewash facility and a safety

shower.

Wash thoroughly after handling.

No data available.

Section 9. Physical and Chemical Properties

).1	Information or	n Basic Ph	vsical and	Chemical	Properties
--	-----	----------------	------------	------------	----------	-------------------

Physical States: [] Gas [X] Liquid [] Solid

Appearance and Odor:

pH: 7.0

Melting Point: No data.

Boiling Point: No data.

Flash Pt: No data.

Evaporation Rate: No data.

Explosive Limits: LEL: No data. UEL: No data.

Vapor Pressure (vs. Air or mm No data.

Hg):

Vapor Density (vs. Air = 1):No data.Specific Gravity (Water = 1):No data.Solubility in Water:No data.Autoignition Pt:No data.



Page: 4 of 5

Revision: 04/16/2015 Supersedes Revision: 06/09/2011

9.2 Other Information

Percent Volatile: No data.

Section 10. Stability and Reactivity

10.1 Reactivity: No data available.

10.2 Stability: Unstable [] Stable [X]

10.3 Stability Note(s): Stable if stored in accordance with information listed on the product insert.

Polymerization: Will occur [] Will not occur [X]

10.4 Conditions To Avoid: No data available.10.5 Incompatibility - Materials No data available.

To Avoid:

10.6 Hazardous No data available.

Decomposition Or

Byproducts:

Section 11. Toxicological Information

11.1 Information on The toxicological effects of this product have not been thoroughly studied.

Toxicological Effects:

Carcinogenicity: NTP? No IARC Monographs? No OSHA Regulated? No

CAS#	Hazardous Components (Chemical Name)	NTP	IARC	ACGIH	OSHA
471-34-1	Calcium carbonate	n.a.	n.a.	n.a.	n.a.
77-86-1	Trizma base	n.a.	n.a.	n.a.	n.a.
7732-18-5	Water	n.a.	n.a.	n.a.	n.a.

Section 12. Ecological Information

12.1 Toxicity: Avoid release into the environment.

Runoff from fire control or dilution water may cause pollution.

12.2 Persistence and No data available.

Degradability:

12.3 Bioaccumulative No data available.

Potential:

12.4 Mobility in Soil: No data available.

12.5 Results of PBT and vPvB No data available.

assessment:

12.6 Other adverse effects: No data available.

Section 13. Disposal Considerations

13.1 Waste Disposal Method: Dispose in accordance with local, state, and federal regulations.



Page: 5 of 5

Revision: 04/16/2015 Supersedes Revision: 06/09/2011

Section 14. Transport Information

14.1 LAND TRANSPORT (US DOT):

DOT Proper Shipping Name: No

Not dangerous goods.

DOT Hazard Class: UN/NA Number:

14.1 LAND TRANSPORT (European ADR/RID):

ADR/RID Shipping Name:

Not dangerous goods.

UN Number: Hazard Class:

14.3 AIR TRANSPORT (ICAO/IATA):

ICAO/IATA Shipping Name: Not dangerous goods.

Additional Transport

Transport in accordance with local, state, and federal regulations.

Information:

Section 15. Regulatory Information

EPA SARA (Superfund Amendments and Reauthorization Act of 1986) Lists

CAS#	Hazardous Components (Chemical Name)	S. 302 (EHS)	S. 304 RQ	S. 313 (TRI)
471-34-1	Calcium carbonate	No	No	No
77-86-1	Trizma base	No	No	Yes-Cat. N106
7732-18-5	Water	No	No	No

CAS#	Hazardous Components (Chemical Name)	Other US EPA or State Lists
471-34-1	Calcium carbonate	CAA HAP,ODC: No; CWA NPDES: No; TSCA: Yes - Inventory; CA PROP.65: No
77-86-1	Trizma base	CAA HAP,ODC: HAP; CWA NPDES: No; TSCA: Yes - Inventory; CA PROP.65: No
7732-18-5	Water	CAA HAP,ODC: No; CWA NPDES: No; TSCA: Yes - Inventory; CA PROP.65: No

Regulatory Information This SDS was prepared in accordance with 29 CFR 1910.1200 and Regulation (EC)

Statement: No.1272/2008.

Section 16. Other Information

Revision Date: 04/16/2015

Additional Information About

No data available.

This Product:

Company Policy or Disclaimer: DISCLAIMER: This information is believed to be accurate and represents the best information

currently available to us. However, we make no warranty of merchantability or any other warranty, express or implied, with respect to such information, and we assume no liability resulting from its use. Users should make their own investigations to determine the suitability of the information for

their particular purposes.

SAFETY DATA SHEET

Version 4.10 Revision Date 12/29/2015 Print Date 05/01/2016

1. PRODUCT AND COMPANY IDENTIFICATION

1.1 Product identifiers

Product name : Cadmium

Product Number : 414891
Brand : Aldrich
Index-No. : 048-002-00-0

CAS-No. : 7440-43-9

1.2 Relevant identified uses of the substance or mixture and uses advised against

Identified uses : Laboratory chemicals, Synthesis of substances

1.3 Details of the supplier of the safety data sheet

Company : Sigma-Aldrich

3050 Spruce Street SAINT LOUIS MO 63103

USA

Telephone : +1 800-325-5832 Fax : +1 800-325-5052

1.4 Emergency telephone number

Emergency Phone # : (314) 776-6555

2. HAZARDS IDENTIFICATION

2.1 Classification of the substance or mixture

GHS Classification in accordance with 29 CFR 1910 (OSHA HCS)

Acute toxicity, Inhalation (Category 2), H330 Germ cell mutagenicity (Category 2), H341 Carcinogenicity (Category 1B), H350 Reproductive toxicity (Category 2), H361

Specific target organ toxicity - repeated exposure (Category 1), H372

Acute aquatic toxicity (Category 1), H400 Chronic aquatic toxicity (Category 1), H410

For the full text of the H-Statements mentioned in this Section, see Section 16.

2.2 GHS Label elements, including precautionary statements

· ·

Signal word Danger

Hazard statement(s)

Pictogram

H330 Fatal if inhaled.

H341 Suspected of causing genetic defects.

H350 May cause cancer.

H361 Suspected of damaging fertility or the unborn child.

H372 Causes damage to organs through prolonged or repeated exposure.

H410 Very toxic to aquatic life with long lasting effects.

Aldrich - 414891 Page 1 of 11

Precautionary statement(s)

P201 Obtain special instructions before use.

P202 Do not handle until all safety precautions have been read and

understood.

P260 Do not breathe dust/ fume/ gas/ mist/ vapours/ spray.

P264 Wash skin thoroughly after handling.

P270 Do not eat, drink or smoke when using this product.
P271 Use only outdoors or in a well-ventilated area.

P273 Avoid release to the environment.

P280 Wear protective gloves/ protective clothing/ eye protection/ face

protection.

P284 Wear respiratory protection.

P304 + P340 + P310 IF INHALED: Remove person to fresh air and keep comfortable for

breathing. Immediately call a POISON CENTER or doctor/physician.

P308 + P313 IF exposed or concerned: Get medical advice/ attention.

P391 Collect spillage.

P403 + P233 Store in a well-ventilated place. Keep container tightly closed.

P405 Store locked up.

P501 Dispose of contents/ container to an approved waste disposal plant.

2.3 Hazards not otherwise classified (HNOC) or not covered by GHS - none

3. COMPOSITION/INFORMATION ON INGREDIENTS

3.1 Substances

Formula : Cd

Molecular weight : 112.41 g/mol CAS-No. : 7440-43-9 EC-No. : 231-152-8 Index-No. : 048-002-00-0

Hazardous components

Component	ponent Classification C	
Cadmium Included in the Candidate List of Substances Regulation (EC) No. 1907/2006 (REACH)	of Very High Concern (SVHC) ad	ccording to
	Acute Tox. 2; Muta. 2; Carc. 1B; Repr. 2; STOT RE 1; Aquatic Acute 1; Aquatic Chronic 1; H330, H341, H350, H361, H372, H410	<= 100 %

For the full text of the H-Statements mentioned in this Section, see Section 16.

4. FIRST AID MEASURES

4.1 Description of first aid measures

General advice

Consult a physician. Show this safety data sheet to the doctor in attendance. Move out of dangerous area.

If inhaled

If breathed in, move person into fresh air. If not breathing, give artificial respiration. Consult a physician.

In case of skin contact

Wash off with soap and plenty of water. Take victim immediately to hospital. Consult a physician.

In case of eye contact

Flush eyes with water as a precaution.

If swallowed

Never give anything by mouth to an unconscious person. Rinse mouth with water. Consult a physician.

4.2 Most important symptoms and effects, both acute and delayed

The most important known symptoms and effects are described in the labelling (see section 2.2) and/or in section 11

Aldrich - 414891 Page 2 of 11

4.3 Indication of any immediate medical attention and special treatment needed

No data available

5. FIREFIGHTING MEASURES

5.1 Extinguishing media

Suitable extinguishing media

Use water spray, alcohol-resistant foam, dry chemical or carbon dioxide.

5.2 Special hazards arising from the substance or mixture

Cadmium/cadmium oxides

5.3 Advice for firefighters

Wear self-contained breathing apparatus for firefighting if necessary.

5.4 Further information

No data available

6. ACCIDENTAL RELEASE MEASURES

6.1 Personal precautions, protective equipment and emergency procedures

Wear respiratory protection. Avoid dust formation. Avoid breathing vapours, mist or gas. Ensure adequate ventilation. Evacuate personnel to safe areas. Avoid breathing dust.

For personal protection see section 8.

6.2 Environmental precautions

Prevent further leakage or spillage if safe to do so. Do not let product enter drains. Discharge into the environment must be avoided.

6.3 Methods and materials for containment and cleaning up

Pick up and arrange disposal without creating dust. Sweep up and shovel. Keep in suitable, closed containers for disposal.

6.4 Reference to other sections

For disposal see section 13.

7. HANDLING AND STORAGE

7.1 Precautions for safe handling

Avoid contact with skin and eyes. Avoid formation of dust and aerosols. Further processing of solid materials may result in the formation of combustible dusts. The potential for combustible dust formation should be taken into consideration before additional processing occurs.

Provide appropriate exhaust ventilation at places where dust is formed.

For precautions see section 2.2.

7.2 Conditions for safe storage, including any incompatibilities

Keep container tightly closed in a dry and well-ventilated place.

Air sensitive.

Storage class (TRGS 510): Non-combustible, acute toxic Cat. 1 and 2 / very toxic hazardous materials

7.3 Specific end use(s)

Apart from the uses mentioned in section 1.2 no other specific uses are stipulated

8. EXPOSURE CONTROLS/PERSONAL PROTECTION

8.1 Control parameters

Components with workplace control parameters

Component	CAS-No.	Value	Control	Basis	
			parameters		
Cadmium	7440-43-9	TWA	0.010000	USA. ACGIH Threshold Limit Values	
			mg/m3	(TLV)	
	Remarks	Kidney dama	age		
		Substances for which there is a Biological Exposure Index or Indices			
		(see BEI® se	ection)		

Aldrich - 414891 Page 3 of 11

	Suspected h	numan carcinogen		
	TWA	0.002000	USA. ACGIH Threshold Limit Values	
		mg/m3	(TLV)	
	Kidney dam		a Dialogical Exposure Index or Indiana	
	(see BEI® s		a Biological Exposure Index or Indices	
	`	numan carcinogen		
			ormation see OSHA document	
	1910.1027			
	TWA	0.100000 mg/m3	USA. Occupational Exposure Limits (OSHA) - Table Z-2	
	Z37.5-1970			
			perations or sectors for which the 7, is stayed or otherwise not in effect.	
	TWA	0.200000	USA. Occupational Exposure Limits	
	707.5.4070	mg/m3	(OSHA) - Table Z-2	
	Z37.5-1970	rd applies to any o	porations or sectors for which the	
		This standard applies to any operations or sectors for which the Cadmium standard, 1910.1027, is stayed or otherwise not in effe		
+	CEIL	0.300000	USA. Occupational Exposure Limits	
		mg/m3	(OSHA) - Table Z-2	
	Z37.5-1970	1 9		
		rd applies to any o	perations or sectors for which the	
			7, is stayed or otherwise not in effect.	
	CEIL	0.600000	USA. Occupational Exposure Limits	
		mg/m3	(OSHA) - Table Z-2	
	Z37.5-1970			
	This standard applies to any operations or sectors for which the			
	Cadmium standard, 1910.1027, is stayed or otherwise not in e			
	TWA	0.100000 mg/m3	USA. Occupational Exposure Limits (OSHA) - Table Z-2	
	Z37.5-1970			
			perations or sectors for which the	
			7, is stayed or otherwise not in effect.	
	CEIL	0.300000	USA. Occupational Exposure Limits	
	707.5.4070	mg/m3	(OSHA) - Table Z-2	
			perations or sectors for which the 7, is stayed or otherwise not in effect.	
		cupational Carcino	•	
	See Append	•	-3	
	TWA	0.200000	USA. Occupational Exposure Limits	
		mg/m3	(OSHA) - Table Z-2	
	Z37.5-1970			
			perations or sectors for which the	
			7, is stayed or otherwise not in effect.	
	CEIL	0.600000 mg/m3	USA. Occupational Exposure Limits (OSHA) - Table Z-2	
+	Z37.5-1970	1.119/1110	1(00111) 10010 2 2	
	This standar		perations or sectors for which the 7, is stayed or otherwise not in effect.	
	PEL PEL	0.005000	OSHA Specifically Regulated	
	'	mg/m3	Chemicals/Carcinogens	
	1910.1027	1119/1110	- Chemicalo, Gardinogens	
		rd applies to all oc	cupational exposures to cadmium and	
			rms, and in all industries covered by	
			lealth Act, except the construction-	
	related indus	stries, which are c	overed under 29 CFR 1926.63.	
	OSHA speci	ifically regulated ca	arcinogen	

Aldrich - 414891 Page 4 of 11

Potential Oc	cupational Carcino	gen	
See Append			
	cupational Carcino	gen	
See Append			
TWA	0.010000 mg/m3	USA. ACGIH Threshold Limit Values (TLV)	
Kidney dama			
		a Biological Exposure Index or Indices	
(see BEI® se			
varies	uman carcinogen		
TWA	0.002000 mg/m3	USA. ACGIH Threshold Limit Values (TLV)	
Kidney dama	age		
		a Biological Exposure Index or Indices	
(see BEI® section)			
Suspected human carcinogen			
varies	0.005000	OOLIA On asitinally Day 1545 I	
PEL	0.005000	OSHA Specifically Regulated	
1910.1027	mg/m3	Chemicals/Carcinogens	
	d applies to all occ	supational exposures to cadmium and	
		ms, and in all industries covered by	
the Occupational Safety and Health Act, except the construction			
	•	overed under 29 CFR 1926.63.	
OSHA specifically regulated carcinogen			
TWA	0.1 mg/m3	USA. Occupational Exposure Limits	
	J	(OSHA) - Table Z-2	
Z37.5-1970			
		perations or sectors for which the	
		, is stayed or otherwise not in effect.	
TWA	0.2 mg/m3	USA. Occupational Exposure Limits (OSHA) - Table Z-2	
Z37.5-1970			
Cadmium sta	andard, 1910.1027	perations or sectors for which the , is stayed or otherwise not in effect.	
CEIL	0.3 mg/m3	USA. Occupational Exposure Limits (OSHA) - Table Z-2	
Z37.5-1970			
This standar Cadmium sta	d applies to any op andard, 1910.1027	perations or sectors for which the ', is stayed or otherwise not in effect.	
CEIL	0.6 mg/m3	USA. Occupational Exposure Limits (OSHA) - Table Z-2	
Z37.5-1970	<u> </u>	7	
	d applies to any or	perations or sectors for which the	
		, is stayed or otherwise not in effect.	
Substance listed; for more information see OSHA document 1910.1027			
	cupational Carcino	gen	
TWA	0.01 mg/m3	USA. ACGIH Threshold Limit Values (TLV)	
Kidney dama	age	•	
Substances	for which there is a	a Biological Exposure Index or Indices	
(see BEI® se			
	uman carcinogen		
varies			

Aldrich - 414891 Page 5 of 11

TWA	0.002 mg/m3	USA. ACGIH Threshold Limit Values (TLV)	
(see BEI® se	stances for which there is a Biological Exposure Index or Indie BEI® section) pected human carcinogen		
PEL	0.005 mg/m3	OSHA Specifically Regulated Chemicals/Carcinogens	
1910.1027 This standard applies to all occupational exposures to cadmium and cadmium compounds, in all forms, and in all industries covered by the Occupational Safety and Health Act, except the construction-related industries, which are covered under 29 CFR 1926.63. OSHA specifically regulated carcinogen			

Biological occupational exposure limits

Component	CAS-No.	Parameters	Value	Biological specimen	Basis
Cadmium	7440-43-9	cadmium	0.0050 mg/g	Urine	ACGIH - Biological Exposure Indices (BEI)
	Remarks	Not critical			
		cadmium	5.0000 µg/l	In blood	ACGIH - Biological Exposure Indices (BEI)
		Not critical			. ,
		cadmium	5 μg/l	In blood	ACGIH - Biological Exposure Indices (BEI)
		Not critical			
		cadmium	5µg/g creatinine	Urine	ACGIH - Biological Exposure Indices (BEI)
		Not critical	•	•	

8.2 Exposure controls

Appropriate engineering controls

Avoid contact with skin, eyes and clothing. Wash hands before breaks and immediately after handling the product.

Personal protective equipment

Eye/face protection

Face shield and safety glasses Use equipment for eye protection tested and approved under appropriate government standards such as NIOSH (US) or EN 166(EU).

Skin protection

Handle with gloves. Gloves must be inspected prior to use. Use proper glove removal technique (without touching glove's outer surface) to avoid skin contact with this product. Dispose of contaminated gloves after use in accordance with applicable laws and good laboratory practices. Wash and dry hands.

Full contact

Material: Nitrile rubber

Minimum layer thickness: 0.11 mm

Break through time: 480 min

Material tested:Dermatril® (KCL 740 / Aldrich Z677272, Size M)

Splash contact

Material: Nitrile rubber

Minimum layer thickness: 0.11 mm Break through time: 480 min

Material tested:Dermatril® (KCL 740 / Aldrich Z677272, Size M)

Aldrich - 414891 Page 6 of 11

data source: KCL GmbH, D-36124 Eichenzell, phone +49 (0)6659 87300, e-mail sales@kcl.de, test method: EN374

If used in solution, or mixed with other substances, and under conditions which differ from EN 374, contact the supplier of the CE approved gloves. This recommendation is advisory only and must be evaluated by an industrial hygienist and safety officer familiar with the specific situation of anticipated use by our customers. It should not be construed as offering an approval for any specific use scenario.

Body Protection

Complete suit protecting against chemicals, The type of protective equipment must be selected according to the concentration and amount of the dangerous substance at the specific workplace.

Respiratory protection

Where risk assessment shows air-purifying respirators are appropriate use a full-face particle respirator type N100 (US) or type P3 (EN 143) respirator cartridges as a backup to engineering controls. If the respirator is the sole means of protection, use a full-face supplied air respirator. Use respirators and components tested and approved under appropriate government standards such as NIOSH (US) or CEN (EU).

Control of environmental exposure

Prevent further leakage or spillage if safe to do so. Do not let product enter drains. Discharge into the environment must be avoided.

9. PHYSICAL AND CHEMICAL PROPERTIES

9.1 Information on basic physical and chemical properties

a) Appearance Form: granular

Colour: light grey

o) Odour odourless

c) Odour Threshold No data availabled) pH No data available

e) Melting point/freezing

point

Melting point/range: 320.9 °C (609.6 °F) - lit.

f) Initial boiling point and

boiling range

765 °C (1,409 °F) - lit.

g) Flash point Not applicable
h) Evaporation rate No data available
i) Flammability (solid, gas) No data available

) Upper/lower flammability or explosive limits No data available

k) Vapour pressure No data availablel) Vapour density No data available

m) Relative density 8.65 g/cm3 at 25 °C (77 °F) n) Water solubility 0.0023 g/l at 20 °C (68 °F)

o) Partition coefficient: n-

octanol/water

No data available

p) Auto-ignition No data available temperature

q) Decomposition temperature No data available

r) Viscosity No data availables) Explosive properties No data available

t) Oxidizing properties No data available

Aldrich - 414891 Page 7 of 11

9.2 Other safety information

No data available

10. STABILITY AND REACTIVITY

10.1 Reactivity

No data available

10.2 Chemical stability

Stable under recommended storage conditions.

10.3 Possibility of hazardous reactions

No data available

10.4 Conditions to avoid

No data available

10.5 Incompatible materials

Oxidizing agents, acids

10.6 Hazardous decomposition products

Other decomposition products - No data available

In the event of fire: see section 5

11. TOXICOLOGICAL INFORMATION

11.1 Information on toxicological effects

Acute toxicity

LD50 Oral - Rat - 2,330 mg/kg

Inhalation: No data available

Dermal: No data available

No data available

Skin corrosion/irritation

No data available

Serious eye damage/eye irritation

No data available

Respiratory or skin sensitisation

No data available

Germ cell mutagenicity

No data available

Carcinogenicity

IARC: 1 - Group 1: Carcinogenic to humans (Cadmium)

NTP: Known to be human carcinogenThe reference note has been added by TD based on the

background information of the NTP. (Cadmium)

OSHA: OSHA specifically regulated carcinogen (Cadmium)

Reproductive toxicity

No data available

Specific target organ toxicity - single exposure

No data available

Specific target organ toxicity - repeated exposure

No data available

Aspiration hazard

No data available

Additional Information

RTECS: EU9800000

Aldrich - 414891 Page 8 of 11

Damage to the lungs., Kidney injury may occur., prolonged or repeated exposure can cause:, Vomiting, Diarrhoea, Lung irritation

Stomach - Irregularities - Based on Human Evidence Stomach - Irregularities - Based on Human Evidence

12. ECOLOGICAL INFORMATION

12.1 Toxicity

Toxicity to fish LC50 - Pimephales promelas (fathead minnow) - 0.001 mg/l - 96 h

Toxicity to daphnia and

other aquatic invertebrates

EC50 - Daphnia magna (Water flea) - 0.024 mg/l - 48 h

Toxicity to algae static test EC50 - Selenastrum capricornutum (green algae) - 0.023 mg/l - 72 h

(OECD Test Guideline 201)

12.2 Persistence and degradability

No data available

12.3 Bioaccumulative potential

Bioaccumulation Oncorhynchus mykiss (rainbow trout) - 72 d

- 1.27 µg/l

Bioconcentration factor (BCF): 55

12.4 Mobility in soil

No data available

12.5 Results of PBT and vPvB assessment

PBT/vPvB assessment not available as chemical safety assessment not required/not conducted

12.6 Other adverse effects

An environmental hazard cannot be excluded in the event of unprofessional handling or disposal.

Very toxic to aquatic life with long lasting effects.

No data available

13. DISPOSAL CONSIDERATIONS

13.1 Waste treatment methods

Product

Offer surplus and non-recyclable solutions to a licensed disposal company. Contact a licensed professional waste disposal service to dispose of this material. Dissolve or mix the material with a combustible solvent and burn in a chemical incinerator equipped with an afterburner and scrubber.

Contaminated packaging

Dispose of as unused product.

14. TRANSPORT INFORMATION

DOT (US)

UN number: 3288 Class: 6.1 Packing group: II Proper shipping name: Toxic solid, inorganic, n.o.s. (Cadmium)

Reportable Quantity (RQ): 10 lbs

Poison Inhalation Hazard: No

IMDG

UN number: 3288 Class: 6.1 Packing group: II EMS-No: F-A, S-A

Proper shipping name: TOXIC SOLID, INORGANIC, N.O.S. (Cadmium)

Marine pollutant:yes

IATA

UN number: 3288 Class: 6.1 Packing group: II

Aldrich - 414891 Page 9 of 11

15. REGULATORY INFORMATION

SARA 302 Components

No chemicals in this material are subject to the reporting requirements of SARA Title III, Section 302.

SARA 313 Components

The following components are subject to reporting levels established by SARA Title III, Section 313:

CAS-No. Revision Date

Cadmium 7440-43-9 2007-07-01

SARA 311/312 Hazards

Acute Health Hazard, Chronic Health Hazard

Massachusetts Right To Know Components

CAS-No. Revision Date 7440-43-9 2007-07-01

Pennsylvania Right To Know Components

CAS-No. Revision Date 7440-43-9 2007-07-01

New Jersey Right To Know Components

CAS-No. Revision Date Cadmium 7440-43-9 2007-07-01

California Prop. 65 Components

WARNING! This product contains a chemical known to the State of California to cause cancer. CAS-No. Revision Date 2009-02-01

Cadmium

WARNING: This product contains a chemical known to the CAS-No. Revision Date State of California to cause birth defects or other reproductive 7440-43-9 2009-02-01

harm.

16. OTHER INFORMATION

Full text of H-Statements referred to under sections 2 and 3.

Acute Tox. Acute toxicity

Aquatic Acute Acute aquatic toxicity
Aquatic Chronic Chronic aquatic toxicity

Carc. Carcinogenicity H330 Fatal if inhaled.

H341 Suspected of causing genetic defects.

H350 May cause cancer.

H361 Suspected of damaging fertility or the unborn child.

H372 Causes damage to organs through prolonged or repeated exposure.

H400 Very toxic to aquatic life.

H410 Very toxic to aquatic life with long lasting effects.

HMIS Rating

Health hazard: 4
Chronic Health Hazard: *
Flammability: 0
Physical Hazard 0

NFPA Rating

Health hazard: 4
Fire Hazard: 0

Aldrich - 414891 Page 10 of 11

Reactivity Hazard: 0

Further information

Copyright 2015 Sigma-Aldrich Co. LLC. License granted to make unlimited paper copies for internal use only. The above information is believed to be correct but does not purport to be all inclusive and shall be used only as a guide. The information in this document is based on the present state of our knowledge and is applicable to the product with regard to appropriate safety precautions. It does not represent any guarantee of the properties of the product. Sigma-Aldrich Corporation and its Affiliates shall not be held liable for any damage resulting from handling or from contact with the above product. See www.sigma-aldrich.com and/or the reverse side of invoice or packing slip for additional terms and conditions of sale.

Preparation Information

Sigma-Aldrich Corporation Product Safety – Americas Region 1-800-521-8956

Version: 4.10 Revision Date: 12/29/2015 Print Date: 05/01/2016

Aldrich - 414891 Page 11 of 11

SAFETY DATA SHEET

Version 4.7 Revision Date 02/27/2015 Print Date 05/24/2016

1. PRODUCT AND COMPANY IDENTIFICATION

1.1 Product identifiers

Product name : Copper

Product Number : 12816 Brand : Aldrich

CAS-No. : 7440-50-8

1.2 Relevant identified uses of the substance or mixture and uses advised against

Identified uses : Laboratory chemicals, Manufacture of substances

1.3 Details of the supplier of the safety data sheet

Company : Sigma-Aldrich

3050 Spruce Street

SAINT LOUIS MO 63103

USA

Telephone : +1 800-325-5832 Fax : +1 800-325-5052

1.4 Emergency telephone number

Emergency Phone # : (314) 776-6555

2. HAZARDS IDENTIFICATION

2.1 Classification of the substance or mixture

Not a hazardous substance or mixture.

2.2 GHS Label elements, including precautionary statements

2.3 Hazards not otherwise classified (HNOC) or not covered by GHS - none

3. COMPOSITION/INFORMATION ON INGREDIENTS

3.1 Substances

Formula : Cu

Molecular weight : 63.55 g/mol CAS-No. : 7440-50-8 EC-No. : 231-159-6

Hazardous components

Component	Classification	Concentration
Copper		
		<= 100 %

4. FIRST AID MEASURES

4.1 Description of first aid measures

If inhaled

If breathed in, move person into fresh air. If not breathing, give artificial respiration.

In case of skin contact

Wash off with soap and plenty of water.

Aldrich - 12816 Page 1 of 7

In case of eye contact

Flush eyes with water as a precaution.

If swallowed

Never give anything by mouth to an unconscious person. Rinse mouth with water.

4.2 Most important symptoms and effects, both acute and delayed

The most important known symptoms and effects are described in the labelling (see section 2.2) and/or in section 11

4.3 Indication of any immediate medical attention and special treatment needed

No data available

5. FIREFIGHTING MEASURES

5.1 Extinguishing media

Suitable extinguishing media

Use water spray, alcohol-resistant foam, dry chemical or carbon dioxide.

5.2 Special hazards arising from the substance or mixture

Copper oxides

5.3 Advice for firefighters

Wear self-contained breathing apparatus for firefighting if necessary.

5.4 Further information

No data available

6. ACCIDENTAL RELEASE MEASURES

6.1 Personal precautions, protective equipment and emergency procedures

Avoid dust formation. Avoid breathing vapours, mist or gas.

For personal protection see section 8.

6.2 Environmental precautions

No special environmental precautions required.

6.3 Methods and materials for containment and cleaning up

Sweep up and shovel. Keep in suitable, closed containers for disposal.

6.4 Reference to other sections

For disposal see section 13.

7. HANDLING AND STORAGE

7.1 Precautions for safe handling

Further processing of solid materials may result in the formation of combustible dusts. The potential for combustible dust formation should be taken into consideration before additional processing occurs.

Provide appropriate exhaust ventilation at places where dust is formed.

For precautions see section 2.2.

7.2 Conditions for safe storage, including any incompatibilities

Keep container tightly closed in a dry and well-ventilated place.

Store under inert gas. Air sensitive.

Storage class (TRGS 510): Non Combustible Solids

7.3 Specific end use(s)

Apart from the uses mentioned in section 1.2 no other specific uses are stipulated

8. EXPOSURE CONTROLS/PERSONAL PROTECTION

8.1 Control parameters

Components with workplace control parameters

Aldrich - 12816 Page 2 of 7

Component	CAS-No.	Value	Control	Basis
			parameters	
Copper	7440-50-8	TWA	1.000000	USA. ACGIH Threshold Limit Values
			mg/m3	(TLV)
	Remarks	Irritation		
		Gastrointe	estinal	
		metal fum	e fever	
		TWA	0.200000	USA. ACGIH Threshold Limit Values
			mg/m3	(TLV)
		Irritation		
		Gastrointe	estinal	
		metal fum	e fever	
		TWA	1.000000	USA. NIOSH Recommended
			mg/m3	Exposure Limits
		TWA	1.000000	USA. NIOSH Recommended
			mg/m3	Exposure Limits
		TWA	1.000000	USA. NIOSH Recommended
			mg/m3	Exposure Limits
		TWA	1.000000	USA. Occupational Exposure Limits
			mg/m3	(OSHA) - Table Z-1 Limits for Air
				Contaminants
		TWA	0.100000	USA. Occupational Exposure Limits
			mg/m3	(OSHA) - Table Z-1 Limits for Air
				Contaminants

8.2 Exposure controls

Appropriate engineering controls

General industrial hygiene practice.

Personal protective equipment

Eye/face protection

Use equipment for eye protection tested and approved under appropriate government standards such as NIOSH (US) or EN 166(EU).

Skin protection

Handle with gloves. Gloves must be inspected prior to use. Use proper glove removal technique (without touching glove's outer surface) to avoid skin contact with this product. Dispose of contaminated gloves after use in accordance with applicable laws and good laboratory practices. Wash and dry hands.

Full contact

Material: Nitrile rubber

Minimum layer thickness: 0.11 mm Break through time: 480 min

Material tested:Dermatril® (KCL 740 / Aldrich Z677272, Size M)

Splash contact Material: Nitrile rubber

Minimum layer thickness: 0.11 mm Break through time: 480 min

Material tested: Dermatril® (KCL 740 / Aldrich Z677272, Size M)

data source: KCL GmbH, D-36124 Eichenzell, phone +49 (0)6659 87300, e-mail sales@kcl.de, test method:

EN374

If used in solution, or mixed with other substances, and under conditions which differ from EN 374, contact the supplier of the CE approved gloves. This recommendation is advisory only and must be evaluated by an industrial hygienist and safety officer familiar with the specific situation of anticipated use by our customers. It should not be construed as offering an approval for any specific use scenario.

Body Protection

Choose body protection in relation to its type, to the concentration and amount of dangerous substances, and to the specific work-place., The type of protective equipment must be selected according to the concentration and amount of the dangerous substance at the specific workplace.

Aldrich - 12816 Page 3 of 7

Respiratory protection

Respiratory protection is not required. Where protection from nuisance levels of dusts are desired, use type N95 (US) or type P1 (EN 143) dust masks. Use respirators and components tested and approved under appropriate government standards such as NIOSH (US) or CEN (EU).

Control of environmental exposure

No special environmental precautions required.

9. PHYSICAL AND CHEMICAL PROPERTIES

9.1 Information on basic physical and chemical properties

a) Appearance Form: Foil

Colour: light red

b) Odourc) Odour Thresholdd) pHNo data availableNo data available

e) Melting point/freezing

point

Melting point/range: 1,083.4 °C (1,982.1 °F)

f) Initial boiling point and

boiling range

2,567 °C (4,653 °F)

g) Flash point No data available
h) Evaporation rate No data available
i) Flammability (solid, gas) No data available

Upper/lower flammability or explosive limits No data available

k) Vapour pressure No data availablel) Vapour density No data available

m) Relative density 8.940 g/cm3

n) Water solubility No data available
o) Partition coefficient: n- No data available

octanol/water

No data avallable

p) Auto-ignition temperature

No data available

q) Decomposition temperature

No data available

r) Viscosity No data availables) Explosive properties No data availablet) Oxidizing properties No data available

Other safety information

No data available

10. STABILITY AND REACTIVITY

10.1 Reactivity

9.2

No data available

10.2 Chemical stability

Stable under recommended storage conditions.

10.3 Possibility of hazardous reactions

No data available

Aldrich - 12816 Page 4 of 7

10.4 Conditions to avoid

No data available

10.5 Incompatible materials

Strong acids, Strong oxidizing agents, Acid chlorides, Halogens

10.6 Hazardous decomposition products

Other decomposition products - No data available

In the event of fire: see section 5

11. TOXICOLOGICAL INFORMATION

11.1 Information on toxicological effects

Acute toxicity

No data available

Inhalation: No data available Dermal: No data available

LD50 Intraperitoneal - Mouse - 3.5 mg/kg

Skin corrosion/irritation

No data available

Serious eye damage/eye irritation

No data available

Respiratory or skin sensitisation

No data available

Germ cell mutagenicity

No data available

Carcinogenicity

IARC: No component of this product present at levels greater than or equal to 0.1% is identified as

probable, possible or confirmed human carcinogen by IARC.

ACGIH: No component of this product present at levels greater than or equal to 0.1% is identified as a

carcinogen or potential carcinogen by ACGIH.

NTP: No component of this product present at levels greater than or equal to 0.1% is identified as a

known or anticipated carcinogen by NTP.

OSHA: No component of this product present at levels greater than or equal to 0.1% is identified as a

carcinogen or potential carcinogen by OSHA.

Reproductive toxicity

No data available

No data available

Specific target organ toxicity - single exposure

No data available

Specific target organ toxicity - repeated exposure

No data available

Aspiration hazard

No data available

Additional Information

RTECS: GL5325000

Symptoms of systemic copper poisoning may include: capillary damage, headache, cold sweat, weak pulse, and kidney and liver damage, central nervous system excitation followed by depression, jaundice, convulsions, paralysis, and coma. Death may occur from shock or renal failure. Chronic copper poisoning is typified by hepatic cirrhosis, brain damage and demyelination, kidney defects, and copper deposition in the cornea as exemplified by humans with Wilson's disease. It has also been reported that copper poisoning has lead to hemolytic anemia and accelerates arteriosclerosis.

Aldrich - 12816 Page 5 of 7

12. ECOLOGICAL INFORMATION

12.1 Toxicity

No data available

12.2 Persistence and degradability

12.3 Bioaccumulative potential

No data available

12.4 Mobility in soil

No data available

12.5 Results of PBT and vPvB assessment

PBT/vPvB assessment not available as chemical safety assessment not required/not conducted

12.6 Other adverse effects

13. DISPOSAL CONSIDERATIONS

13.1 Waste treatment methods

Product

Offer surplus and non-recyclable solutions to a licensed disposal company.

Contaminated packaging

Dispose of as unused product.

14. TRANSPORT INFORMATION

DOT (US)

Not dangerous goods

IMDG

UN number: 3077 Class: 9 Packing group: III EMS-No: F-A, S-F Proper shipping name: ENVIRONMENTALLY HAZARDOUS SUBSTANCE, SOLID, N.O.S. (Copper)

Marine pollutant:yes

IATA

UN number: 3077 Class: 9 Packing group: III

Proper shipping name: Environmentally hazardous substance, solid, n.o.s. (Copper)

Further information

EHS-Mark required (ADR 2.2.9.1.10, IMDG code 2.10.3) for single packagings and combination packagings containing inner packagings with Dangerous Goods > 5L for liquids or > 5kg for solids.

15. REGULATORY INFORMATION

SARA 302 Components

No chemicals in this material are subject to the reporting requirements of SARA Title III, Section 302.

SARA 313 Components

This material does not contain any chemical components with known CAS numbers that exceed the threshold (De Minimis) reporting levels established by SARA Title III, Section 313.

Massachusetts Right To Know Components

No components are subject to the Massachusetts Right to Know Act.

Pennsylvania Right To Know Components

CAS-No. Revision Date Copper 7440-50-8 1989-08-11

New Jersey Right To Know Components

CAS-No. Revision Date

Copper 7440-50-8 1989-08-11

California Prop. 65 Components

Aldrich - 12816 Page 6 of 7

This product does not contain any chemicals known to State of California to cause cancer, birth defects, or any other reproductive harm.

16. OTHER INFORMATION

HMIS Rating

Health hazard: 0
Chronic Health Hazard:
Flammability: 0
Physical Hazard 0

NFPA Rating

Health hazard: 0
Fire Hazard: 0
Reactivity Hazard: 0

Further information

Copyright 2015 Sigma-Aldrich Co. LLC. License granted to make unlimited paper copies for internal use only. The above information is believed to be correct but does not purport to be all inclusive and shall be used only as a guide. The information in this document is based on the present state of our knowledge and is applicable to the product with regard to appropriate safety precautions. It does not represent any guarantee of the properties of the product. Sigma-Aldrich Corporation and its Affiliates shall not be held liable for any damage resulting from handling or from contact with the above product. See www.sigma-aldrich.com and/or the reverse side of invoice or packing slip for additional terms and conditions of sale.

Preparation Information

Sigma-Aldrich Corporation Product Safety – Americas Region 1-800-521-8956

Version: 4.7 Revision Date: 02/27/2015 Print Date: 05/24/2016

Aldrich - 12816 Page 7 of 7

SAFETY DATA SHEET

Version 5.8 Revision Date 10/12/2015 Print Date 05/01/2016

1. PRODUCT AND COMPANY IDENTIFICATION

1.1 Product identifiers

Product name : Zinc

Product Number : 96454

Brand : Sigma-Aldrich

CAS-No. : 7440-66-6

1.2 Relevant identified uses of the substance or mixture and uses advised against

Identified uses : Laboratory chemicals, Synthesis of substances

1.3 Details of the supplier of the safety data sheet

Company : Sigma-Aldrich

3050 Spruce Street SAINT LOUIS MO 63103

USA

Telephone : +1 800-325-5832 Fax : +1 800-325-5052

1.4 Emergency telephone number

Emergency Phone # : (314) 776-6555

2. HAZARDS IDENTIFICATION

2.1 Classification of the substance or mixture

GHS Classification in accordance with 29 CFR 1910 (OSHA HCS)

Combustible dust,

Acute aquatic toxicity (Category 1), H400 Chronic aquatic toxicity (Category 1), H410

For the full text of the H-Statements mentioned in this Section, see Section 16.

2.2 GHS Label elements, including precautionary statements

Pictogram

Signal word Warning

Hazard statement(s)

May form combustible dust concentrations in air

H410 Very toxic to aquatic life with long lasting effects.

Precautionary statement(s)

P273 Avoid release to the environment.

P391 Collect spillage.

P501 Dispose of contents/ container to an approved waste disposal plant.

2.3 Hazards not otherwise classified (HNOC) or not covered by GHS

Combustible dust

Sigma-Aldrich - 96454 Page 1 of 9

3. COMPOSITION/INFORMATION ON INGREDIENTS

3.2 Mixtures

Formula : Zn

Molecular weight : 65.39 g/mol

Hazardous components

Component		Classification	Concentration
Zinc powder (stabiliz	zed)		
CAS-No. EC-No. Index-No.	7440-66-6 231-175-3 030-001-01-9	Aquatic Acute 1; Aquatic Chronic 1; H410	<= 100 %
Zinc oxide		·	
CAS-No. EC-No. Index-No.	1314-13-2 215-222-5 030-013-00-7	Aquatic Acute 1; Aquatic Chronic 1; H410	>= 5 - < 10 %

For the full text of the H-Statements mentioned in this Section, see Section 16.

4. FIRST AID MEASURES

4.1 Description of first aid measures

General advice

Consult a physician. Show this safety data sheet to the doctor in attendance.

If inhaled

If breathed in, move person into fresh air. If not breathing, give artificial respiration. Consult a physician.

In case of skin contact

Wash off with soap and plenty of water. Consult a physician.

In case of eye contact

Flush eyes with water as a precaution.

If swallowed

Never give anything by mouth to an unconscious person. Rinse mouth with water. Consult a physician.

4.2 Most important symptoms and effects, both acute and delayed

The most important known symptoms and effects are described in the labelling (see section 2.2) and/or in section 11

4.3 Indication of any immediate medical attention and special treatment needed

No data available

5. FIREFIGHTING MEASURES

5.1 Extinguishing media

Suitable extinguishing media

Special powder against metal fire Dry sandUse water spray, alcohol-resistant foam, dry chemical or carbon dioxide.

Unsuitable extinguishing media

Water

5.2 Special hazards arising from the substance or mixture

Zinc/zinc oxides

5.3 Advice for firefighters

Wear self-contained breathing apparatus for firefighting if necessary.

5.4 Further information

No data available

Sigma-Aldrich - 96454 Page 2 of 9

6. ACCIDENTAL RELEASE MEASURES

6.1 Personal precautions, protective equipment and emergency procedures

Avoid dust formation. Avoid breathing vapours, mist or gas. Ensure adequate ventilation. For personal protection see section 8.

6.2 Environmental precautions

Prevent further leakage or spillage if safe to do so. Do not let product enter drains. Discharge into the environment must be avoided.

6.3 Methods and materials for containment and cleaning up

Pick up and arrange disposal without creating dust. Sweep up and shovel. Keep in suitable, closed containers for disposal.

6.4 Reference to other sections

For disposal see section 13.

7. HANDLING AND STORAGE

7.1 Precautions for safe handling

Further processing of solid materials may result in the formation of combustible dusts. The potential for combustible dust formation should be taken into consideration before additional processing occurs.

Provide appropriate exhaust ventilation at places where dust is formed.

For precautions see section 2.2.

7.2 Conditions for safe storage, including any incompatibilities

Keep container tightly closed in a dry and well-ventilated place.

Keep in a dry place.

Storage class (TRGS 510): Non Combustible Solids

7.3 Specific end use(s)

Apart from the uses mentioned in section 1.2 no other specific uses are stipulated

8. EXPOSURE CONTROLS/PERSONAL PROTECTION

8.1 Control parameters

Components with workplace control parameters

Components with workplace control parameters				
Component	CAS-No.	Value	Control	Basis
			parameters	
Zinc oxide	1314-13-2	TWA	2.000000	USA. ACGIH Threshold Limit Values
			mg/m3	(TLV)
	Remarks	metal fum	ne fever	
		STEL	10.000000	USA. ACGIH Threshold Limit Values
			mg/m3	(TLV)
		metal fum	ne fever	

Sigma-Aldrich - 96454 Page 3 of 9

TWA	5.000000 mg/m3	USA. NIOSH Recommended Exposure Limits
TWA	5.000000 mg/m3	USA. NIOSH Recommended Exposure Limits
ST	10.000000 mg/m3	USA. NIOSH Recommended Exposure Limits
С	15.000000 mg/m3	USA. NIOSH Recommended Exposure Limits
TWA	5.000000 mg/m3	USA. Occupational Exposure Limits (OSHA) - Table Z-1 Limits for Air Contaminants
TWA	15.000000 mg/m3	USA. Occupational Exposure Limits (OSHA) - Table Z-1 Limits for Air Contaminants
TWA	5.000000 mg/m3	USA. Occupational Exposure Limits (OSHA) - Table Z-1 Limits for Air Contaminants
TWA	5.000000 mg/m3	USA. Occupational Exposure Limits (OSHA) - Table Z-1 Limits for Air Contaminants

8.2 Exposure controls

Appropriate engineering controls

Handle in accordance with good industrial hygiene and safety practice. Wash hands before breaks and at the end of workday.

Personal protective equipment

Eye/face protection

Use equipment for eye protection tested and approved under appropriate government standards such as NIOSH (US) or EN 166(EU).

Skin protection

Handle with gloves. Gloves must be inspected prior to use. Use proper glove removal technique (without touching glove's outer surface) to avoid skin contact with this product. Dispose of contaminated gloves after use in accordance with applicable laws and good laboratory practices. Wash and dry hands.

Full contact

Material: Nitrile rubber

Minimum layer thickness: 0.11 mm Break through time: 480 min

Material tested:Dermatril® (KCL 740 / Aldrich Z677272, Size M)

Splash contact

Material: Nitrile rubber

Minimum layer thickness: 0.11 mm Break through time: 480 min

Material tested: Dermatril® (KCL 740 / Aldrich Z677272, Size M)

data source: KCL GmbH, D-36124 Eichenzell, phone +49 (0)6659 87300, e-mail sales@kcl.de, test method:

EN374

If used in solution, or mixed with other substances, and under conditions which differ from EN 374, contact the supplier of the CE approved gloves. This recommendation is advisory only and must be evaluated by an industrial hygienist and safety officer familiar with the specific situation of anticipated use by our customers. It should not be construed as offering an approval for any specific use scenario.

Body Protection

Choose body protection in relation to its type, to the concentration and amount of dangerous substances, and to the specific work-place., The type of protective equipment must be selected according to the concentration and amount of the dangerous substance at the specific workplace.

Sigma-Aldrich - 96454 Page 4 of 9

Respiratory protection

Respiratory protection is not required. Where protection from nuisance levels of dusts are desired, use type N95 (US) or type P1 (EN 143) dust masks. Use respirators and components tested and approved under appropriate government standards such as NIOSH (US) or CEN (EU).

Control of environmental exposure

Prevent further leakage or spillage if safe to do so. Do not let product enter drains. Discharge into the environment must be avoided.

9. PHYSICAL AND CHEMICAL PROPERTIES

9.1 Information on basic physical and chemical properties

a) Appearance Form: powder

Colour: grey

b) Odour odourless

c) Odour Threshold No data available

d) pH Not applicable

e) Melting point/freezing

point

Melting point/range: 420 °C (788 °F) - lit.

f) Initial boiling point and

boiling range

907 °C (1,665 °F) - lit.

g) Flash point Not applicable

h) Evaporation rate No data available

i) Flammability (solid, gas) May form combustible dust concentrations in air

j) Upper/lower No data available

flammability or explosive limits

k) Vapour pressure Not applicablel) Vapour density No data available

m) Relative density 7.133 g/mL at 25 °C (77 °F)

n) Water solubility insoluble

o) Partition coefficient: n-

octanol/water

Not applicable

p) Auto-ignition

temperature

does not ignite

q) Decomposition

No data available

temperature

Viscosity No data available

s) Explosive properties During processing, dust may form explosive mixture in air.

t) Oxidizing properties No data available

9.2 Other safety information

Bulk density 1.8 - 3.2 kg/m3

10. STABILITY AND REACTIVITY

10.1 Reactivity

r)

No data available

10.2 Chemical stability

Stable under recommended storage conditions.

10.3 Possibility of hazardous reactions

Dust may form explosive mixture in air.

Sigma-Aldrich - 96454 Page 5 of 9

10.4 Conditions to avoid

No data available

10.5 Incompatible materials

Strong oxidizing agents, Acids and bases

10.6 Hazardous decomposition products

Other decomposition products - No data available

In the event of fire: see section 5

11. TOXICOLOGICAL INFORMATION

11.1 Information on toxicological effects

Acute toxicity

No data available (Zinc powder (stabilized))

Inhalation: No data available (Zinc powder (stabilized))

Dermal: No data available (Zinc powder (stabilized))

No data available (Zinc powder (stabilized))

Skin corrosion/irritation

No data available (Zinc powder (stabilized))

Serious eye damage/eye irritation

No data available (Zinc powder (stabilized))

Respiratory or skin sensitisation

Did not cause sensitisation on laboratory animals. (Zinc powder (stabilized))

Germ cell mutagenicity

No data available (Zinc powder (stabilized))

Carcinogenicity

IARC: No component of this product present at levels greater than or equal to 0.1% is identified as

probable, possible or confirmed human carcinogen by IARC.

ACGIH: No component of this product present at levels greater than or equal to 0.1% is identified as a

carcinogen or potential carcinogen by ACGIH.

NTP: No component of this product present at levels greater than or equal to 0.1% is identified as a

known or anticipated carcinogen by NTP.

OSHA: No component of this product present at levels greater than or equal to 0.1% is identified as a

carcinogen or potential carcinogen by OSHA.

Reproductive toxicity

No data available (Zinc powder (stabilized))

No data available (Zinc powder (stabilized))

Specific target organ toxicity - single exposure

No data available (Zinc powder (stabilized))

Specific target organ toxicity - repeated exposure

No data available

Aspiration hazard

No data available (Zinc powder (stabilized))

Additional Information

RTECS: ZG8600000

To the best of our knowledge, the chemical, physical, and toxicological properties have not been thoroughly investigated.

Effects due to ingestion may include:, chills, dry throat, sweet taste, Fever, Cough, Nausea, Vomiting, Weakness, Contact with eyes or skin may cause:, Irritation (Zinc powder (stabilized))

Sigma-Aldrich - 96454 Page 6 of 9

12. ECOLOGICAL INFORMATION

12.1 Toxicity

Toxicity to fish LC50 - Cyprinus carpio (Carp) - 450 μg/l - 96 h (Zinc powder (stabilized))

Toxicity to daphnia and

other aquatic

LC50 - Daphnia magna (Water flea) - 0.068 mg/l - 48 h (Zinc powder

(stabilized))

invertebrates

mortality NOEC - Daphnia (water flea) - 0.101 - 0.14 mg/l - 7 d (Zinc powder

(stabilized)

12.2 Persistence and degradability

The methods for determining the biological degradability are not applicable to inorganic substances.

12.3 Bioaccumulative potential

Bioaccumulation Algae - 7 d

at 16 °C - 5 µg/I (Zinc powder (stabilized))

Bioconcentration factor (BCF): 466

12.4 Mobility in soil

No data available (Zinc powder (stabilized))

12.5 Results of PBT and vPvB assessment

PBT/vPvB assessment not available as chemical safety assessment not required/not conducted

12.6 Other adverse effects

An environmental hazard cannot be excluded in the event of unprofessional handling or disposal. Very toxic to aquatic life with long lasting effects.

No data available

13. DISPOSAL CONSIDERATIONS

13.1 Waste treatment methods

Product

Offer surplus and non-recyclable solutions to a licensed disposal company.

Contaminated packaging

Dispose of as unused product.

14. TRANSPORT INFORMATION

DOT (US)

UN number: 3077 Class: 9 Packing group: III

Proper shipping name: Environmentally hazardous substances, solid, n.o.s. (Zinc powder (stabilized))

Reportable Quantity (RQ): 1020 lbs

Poison Inhalation Hazard: No

IMDG

UN number: 3077 Class: 9 Packing group: III EMS-No: F-A, S-F

Proper shipping name: ENVIRONMENTALLY HAZARDOUS SUBSTANCE, SOLID, N.O.S. (Zinc powder (stabilized))

Marine pollutant:yes

IATA

UN number: 3077 Class: 9 Packing group: III

Proper shipping name: Environmentally hazardous substance, solid, n.o.s. (Zinc powder (stabilized))

Further information

EHS-Mark required (ADR 2.2.9.1.10, IMDG code 2.10.3) for single packagings and combination packagings containing inner packagings with Dangerous Goods > 5L for liquids or > 5kg for solids.

Sigma-Aldrich - 96454 Page 7 of 9

15. REGULATORY INFORMATION

SARA 302 Components

No chemicals in this material are subject to the reporting requirements of SARA Title III, Section 302.

SARA 313 Components

The following components are subject to reporting levels esta	ablished by SARA Title	III, Section 313:
	CAS-No.	Revision Date
Zinc oxide	1314-13-2	2007-03-01
Zinc powder (stabilized)	7440-66-6	1993-04-24

SARA 311/312 Hazards

No SARA Hazards

Massachusetts Right To Know Components

	CAS-No.	Revision Date
Zinc powder (stabilized)	7440-66-6	1993-04-24
Zinc oxide	1314-13-2	2007-03-01

Pennsylvania Right To Know Components

·	CAS-No.	Revision Date
Zinc powder (stabilized)	7440-66-6	1993-04-24
Zinc oxide	1314-13-2	2007-03-01

New Jersey Right To Know Components

	CAS-No.	Revision Date
Zinc powder (stabilized)	7440-66-6	1993-04-24
Zinc oxide	1314-13-2	2007-03-01

California Prop. 65 Components

This product does not contain any chemicals known to State of California to cause cancer, birth defects, or any other reproductive harm.

~ · ~ · ·

16. OTHER INFORMATION

Full text of H-Statements referred to under sections 2 and 3.

May form combustible dust concentrations in air

Acute aquatic toxicity Aquatic Acute **Aquatic Chronic** Chronic aquatic toxicity H400 Very toxic to aquatic life.

H410 Very toxic to aquatic life with long lasting effects.

HMIS Rating

Health hazard: 0 Chronic Health Hazard: 0 Flammability: Physical Hazard 0

NFPA Rating

Health hazard: 0 Fire Hazard: 0 Reactivity Hazard: 0

Further information

Copyright 2015 Sigma-Aldrich Co. LLC. License granted to make unlimited paper copies for internal use only. The above information is believed to be correct but does not purport to be all inclusive and shall be used only as a guide. The information in this document is based on the present state of our knowledge and is applicable to the product with regard to appropriate safety precautions. It does not represent any guarantee of the properties of the product. Sigma-Aldrich Corporation and its Affiliates shall not be held liable for any damage resulting from handling or from contact with the above product. See www.sigma-aldrich.com and/or the reverse side of invoice or packing slip for additional terms and conditions of sale.

Sigma-Aldrich - 96454 Page 8 of 9

Preparation Information Sigma-Aldrich Corporation Product Safety – Americas Region 1-800-521-8956

Version: 5.8 Revision Date: 10/12/2015 Print Date: 05/01/2016

Sigma-Aldrich - 96454 Page 9 of 9



Safety Data Sheet Revision Date: 08/13/18

www.restek.com

2 Letter ISO country code/language code: US/EN

1. IDENTIFICATION

Catalog Number / Product Name: 31272 / Benzo(b)fluoranthene Standard

Company:

Address:

Restek Corporation
110 Benner Circle
Bellefonte, Pa. 16823
Phone#:
814-353-1300

 Phone#:
 814-353-1300

 Fax#:
 814-353-1309

Emergency#: 800-424-9300 (CHEMTREC) 703-527-3887 (Outside the US)

Email: www.restek.com

Revision Number: 10

Intended use: For Laboratory use only

2. HAZARD(S)IDENTIFICATION

Emergency Overview:







GHS Hazard Symbols:

GHS Carcinogenicity Category 1B Classification: Flammable Liquid Category 2

Serious Eye Damage/Eye Irritation Category 2

Specific Target Organ Systemic Toxicity (STOT) - Single Exposure Category 3

GHS Signal

Word:

GHS Hazard:

Danger

: Highly flammable liquid and vapour.

Causes serious eye irritation. May cause drowsiness or dizziness.

May cause cancer.

GHS

Precautions:

Safety Obtain special instructions before use.

Precautions: Do not handle until all safety precautions have been read and understood.

Keep away from heat/sparks/open flames/hot surfaces. - No smoking.

Ground/bond container and receiving equipment.

Use explosion-proof electrical/ventilation and lighting equipment.

Use only non-sparking tools.

Take precautionary measures against static discharge. Avoid breathing dust/fume/gas/mist/vapours/spray. Wash hands and skin thoroughly after handling. Use only outdoors or in a well-ventilated area.

Wear protective gloves/protective clothing/eye protection/face protection.

First Aid Measures:

IF ON SKIN (or hair): Remove/Take off immediately all contaminated clothing. Rinse skin with water/shower.

IF INHALED: Remove victim to fresh air and keep at rest in a position comfortable for breathing.

IF IN EYES: Rinse cautiously with water for several minutes. Remove contact lenses, if present and easy to do.

Continue rinsing.

IF exposed or concerned: Get medical advice/attention.

Call a POISON CENTER or doctor/physician if you feel unwell.

If eye irritation persists: Get medical advice/attention.

In case of fire: Use extinguishing media in section 5 for extinction.

Storage: Store in a well-ventilated place. Keep container tightly closed.

Store in a well-ventilated place. Keep cool.

Store locked up.

Disposal: Dispose of contents/container according to section 13 of the SDS.

Single Exposure Specific target organ toxicity - Single exposure - STOT SE 3: H336 May cause drowsiness or dizziness.

Exposure Target Organs:

Repeated No data available

Exposure Target Organs:

3. COMPOSITION / INFORMATION ON INGREDIENT

Chemical Name	CAS#	EINEC #	% Composition
Acetone	67-64-1	200-662-2	99.9
benzo (b) fluoranthene	205-99-2	205-911-9	0.1

4. FIRST-AID MEASURES

Inhalation: Remove to fresh air. If breathing is difficult, have a trained individual administer oxygen. If not

breathing, give artificial respiration and have a trained individual administer oxygen. Get

medical attention immediately

Eyes: Flush eyes with plenty of water for at least 20 minutes retracting eyelids often. Tilt the head to

prevent chemical from transferring to the uncontaminated eye. Get immediate medical

attention.

Skin Contact: Wash with soap and water. Remove contaminated clothing and launder. Get medical

attention if irritation develops or persists.

Ingestion: Do not induce vomiting and seek medical attention immediately. Drink two glasses of water

or milk to dilute. Provide medical care provider with this SDS.

5. FIRE- FIGHTING MEASURES

Extinguishing Media: Use alcohol resistant foam, carbon dioxide, or dry chemical extinguishing

agents. Water spray or fog may also be effective for extinguishing if swept across the base of the fire. Water can also be used to absorb heat and keep exposed material from being damaged by fire. Flammable component(s) of this material may be lighter than water and burn while

floating on the surface.

Fire and/or Explosion Hazards: Vapors may be ignited by heat, sparks, flames or other sources of

ignition at or above the low flash point giving rise to a Class B fire. Vapors are heavier than air and may travel to a source of ignition and

flash back

Fire Fighting Methods and Protection: Do not enter fire area without proper protection including self-contained

toxic breathing apparatus and full protective equipment. Fight fire from a safe distance and a protected location due to the potential of hazardous vapors and decomposition products. Flammable component(s) of this material may be lighter than water and burn while floating on the surface. Use water spray/fog for cooling. Flammable component(s) of this

material may be lighter than water and burn while floating on the surface.

Hazardous Combustion Products: Carbon dioxide, Carbon monoxide

6. ACCIDENTAL RELEASE MEASURES

Personal Precautions and Equipment: Exposure to the spilled material may be irritating or harmful. Follow

personal protective equipment recommendations found in Section 8 of this SDS. Additional precautions may be necessary based on special circumstances created by the spill including; the material spilled, the quantity of the spill, the area in which the spill occurred. Also consider the

expertise of employees in the area responding to the spill.

Methods for Clean-up: Prevent the spread of any spill to minimize harm to human health and the

environment if safe to do so. Wear complete and proper personal protective equipment following the recommendation of Section 8 at a minimum. Dike with suitable absorbent material like granulated clay. Gather and store in a sealed container pending a waste disposal

7. HANDLING AND STORAGE

Handling Technical Measures and Precautions: Harmful or irritating material. Avoid contacting and avoid

breathing the material. Use only in a well ventilated area. Use

spark-proof tools and explosion-proof equipment

Storage Technical Measures and Conditions: Store in a cool dry ventilated location. Isolate from

incompatible materials and conditions. Keep container(s)

closed. Keep away from sources of ignition

8. EXPOSURE CONTROLS / PERSONAL PROTECTION

United States: Chemical Name	CAS No.	IDLH	ACGIH STEL	ACGIH TLV-TWA	OSHA Exposure Limit
Acetone	67-64-1	2500 ppm IDLH (10% LEL)	750 ppm STEL; 1782 mg/m3 STEL	500 ppm TWA; 1188 mg/m3 TWA	1000 ppm TWA; 2400 mg/m3 TWA
benzo (b) fluoranthene	205-99-2	Not established	None Known	Not established	No data available

Personal Protection:

Engineering Measures: Local exhaust ventilation is recommended when generating excessive levels of

vapours from handling or thermal processing.

Respiratory Protection: No respiratory protection required under normal conditions of use. Provide

general room exhaust ventilation if symptoms of overexposure occur as explained

Section 3. A respirator is not normally required.

Eye Protection: Wear chemically resistant safety glasses with side shields when handling this

product. Do not wear contact lenses.

Skin Protection: Wear protective gloves. Inspect gloves for chemical break-through and replace at

regular intervals. Clean protective equipment regularly. Wash hands and other exposed areas with mild soap and water before eating, drinking, and when

leaving work

Medical Conditions Aggravated By Exposure: Respiratory disease including asthma and bronchitis

9. PHYSICAL AND CHEMICAL PROPERTIES

Appearance, color: Depends upon product selection

Odor: Strong

Physical State:No data availablepH:Not applicableVapor Pressure:No data availableVapor Density:2.0 (air = 1)

Boiling Point (°C): 56.05 °C at 1013.25 hPa **Melting Point (°C):** -95.4 °C Melting Point

Flash Point (°F):

Flammability: Highly Flammable
Upper Flammable/Explosive Limit, % in air: No data available
Lower Flammable/Explosive Limit, % in air: No data available
Autoignition Temperature (°C): 465 deg C
Decomposition Temperature (°C): No data available
Specific Gravity: 0.7845 g/cm3 at 25 °C
Evaporation Rate: No data available

Odor Threshold: ND

Solubility: Complete; 100% Partition Coefficient: n-octanol in water: No data available

VOC % by weight: 0
Molecular Weight: 58.08

10. STABILITY AND REACTIVITY

Stability: Stable under normal conditions.

Conditions to Avoid: None known.

Materials to Avoid / Chemical Incompatiability:Strong oxidizing agents Strong acidsHazardous Decomposition Products:Carbon dioxide Carbon monoxide

11. TOXICOLOGICAL INFORMATION

Routes of Entry: Inhalation, Skin Contact, Eye Contact, Ingestion

Target Organs Potentially Affected By Exposure: Eyes, Central nervous system stimulation,

Respiratory Tract, Skin

Chemical Interactions That Change Toxicity: None Known

Immediate (Acute) Health Effects by Route of Exposure:

Inhalation Irritation: Can cause minor respiratory irritation, dizziness, weakness, fatigue, nausea,

and headache.

Skin Contact: Can cause minor skin irritation, defatting, and dermatitis. **Eye Contact:** Can cause minor irritation, tearing and reddening.

Ingestion Irritation: May be harmful if swallowed.

Ingestion Toxicity: Harmful if swallowed. May cause systemic poisoning.

Long-Term (Chronic) Health Effects:

Carcinogenicity: Contains a probable or known human carcinogen.

Reproductive and Developmental Toxicity:No data available to indicate product or any components present at greater than 0.1% may cause birth defects.

Upon prolonged and/or repeated exposure, can cause minor respiratory irritation, dizziness, weakness, fatigue,

nausea, and headache.

Skin Contact: Upon prolonged or repeated contact, can cause minor

skin irritation, defatting, and dermatitis.

Component Toxicological Data:

NIOSH:

Inhalation:

Chemical Name CAS No. LD50/LC50

Acetone 67-64-1 Dermal LD50 Rabbit >15700 mg/kg; Inhalation

LC50 Rat 50100 mg/m3 8 h; Oral LD50 Rat

5800 mg/kg

Component Carcinogenic Data:

OSHA:

Chemical Name CAS No.

Benzo(b)fluoranthene 205-99-2 Present

ACGIH:

Chemical Name CAS No.

Benzo[b]fluoranthene 205-99-2 A2 - Suspected Human Carcinogen

Acetone 67-64-1 A4 - Not Classifiable as a Human Carcinogen

NIOSH:

Chemical Name CAS No.

No data available

NTP:

Chemical Name CAS No.

No data available

IARC:

 Chemical Name
 CAS No.
 Group No.

 Monograph 92 [2010]:
 205-99-2
 Group 2B

Supplement 7 [1987]; Monograph

32 [1983]

12. ECOLOGICAL INFORMATION

Overview: This material is not expected to be harmful to the ecology.

Mobility:No dataPersistence:No dataBioaccumulation:No dataDegradability:No data

Ecological Toxicity Data: No data available

13. DISPOSAL CONSIDERATIONS

Waste Description of Spent Product: Spent or discarded material is a hazardous waste. Mixing

spent or discarded material with other materials may render the mixture hazardous. Perform a hazardous

waste determination on mixtures.

Disposal Methods: Dispose of by incineration following Federal, State, Local,

or Provincial regulations.

Waste Disposal of Packaging: Comply with all Local, State, Federal, and Provincial

Environmental Regulations.

14. TRANSPORTATION INFORMATION

United States:

DOT Proper Shipping Name:
UN Number:
UN1090
Hazard Class:
Packing Group:

Acetone
UN1090
II

International:

IATA Proper Shipping Name:
UN Number:
UN1090
Hazard Class:
Packing Group:

II

Marine Pollutant: No

Chemical Name	CAS#	Marine Pollutant	Severe Marine Pollutant
No data available			_

15. REGULATORY INFORMATION

United States: Chemical Name	CAS#	CERCLA	SARA 313	SARA EHS 313	TSCA
Acetone	67-64-1	Χ	-	-	Χ
benzo (b) fluoranthene	205-99-2	Χ	Χ	-	-

The following chemicals are listed on CA Prop 65:

Chemical Name	CAS#	Regulation
Benzo[b]fluoranthene	205-99-2	Prop 65 Cancer

State Right To Know Listing:

<u> </u>					
Chemical Name	CAS#	New Jersey	Massachusetts	Pennsylvania	California
Acetone	67-64-1	X	X	Χ	Χ
benzo (b) fluoranthene	205-99-2	X	X	Χ	Χ

16. OTHER INFORMATION

Prior Version Date: 12/08/16

Other Information: Any changes to the SDS compared to previous versions are marked by a vertical

line in front of the concerned paragraph.

References: No data available

Disclaimer: Restek Corporation provides the descriptions, data and information contained

herein in good faith but makes no representation as to its comprehensiveness or accuracy. It is provided for your guidance only. Because many factors may affect processing or application/use, Restek Corporation recommends you perform an assessment to determine the suitability of a product for your particular purpose prior to use. No warranties of any kind, either expressed or implied, including fitness for a particular purpose, are made regarding products described, data or information set forth. In no case shall the descriptions, information, or data provided be considered a part of our terms and conditions of sale. Further, the descriptions, data and information furnished hereunder are given gratis. No obligation or liability for the description, data and information given are assumed. All such being given

and accepted at your risk.



Safety Data Sheet Revision Date: 06/15/18

www.restek.com

2 Letter ISO country code/language code: US/EN

1. IDENTIFICATION

Catalog Number / Product Name: 31274 / Benzo(k)fluoranthene Standard

Company: Restek Corporation
Address: 110 Benner Circle
Bellefonte, Pa. 16823

 Phone#:
 814-353-1300

 Fax#:
 814-353-1309

Emergency#: 800-424-9300 (CHEMTREC) 703-527-3887 (Outside the US)

Email: www.restek.com

Revision Number: 11

Intended use: For Laboratory use only

2. HAZARD(S)IDENTIFICATION

Emergency Overview:







GHS Hazard Symbols:

GHS Carcinogenicity Category 1B Classification: Flammable Liquid Category 2

Danger

Serious Eye Damage/Eye Irritation Category 2

Specific Target Organ Systemic Toxicity (STOT) - Single Exposure Category 3

GHS Signal

Word:

GHS Hazard:

Highly flammable liquid and vapour.

Causes serious eye irritation.

May cause drowsiness or dizziness.

May cause cancer.

GHS

Precautions:

Safety Obtain special instructions before use.

Precautions: Do not handle until all safety precautions have been read and understood.

Keep away from heat/sparks/open flames/hot surfaces. - No smoking.

Ground/bond container and receiving equipment.

Use explosion-proof electrical/ventilation and lighting equipment.

Use only non-sparking tools.

Take precautionary measures against static discharge. Avoid breathing dust/fume/gas/mist/vapours/spray. Wash hands and skin thoroughly after handling. Use only outdoors or in a well-ventilated area.

Wear protective gloves/protective clothing/eye protection/face protection.

First Aid Measures:

IF ON SKIN (or hair): Remove/Take off immediately all contaminated clothing. Rinse skin with water/shower.

IF INHALED: Remove victim to fresh air and keep at rest in a position comfortable for breathing.

IF IN EYES: Rinse cautiously with water for several minutes. Remove contact lenses, if present and easy to do.

Continue rinsing.

IF exposed or concerned: Get medical advice/attention.

Call a POISON CENTER or doctor/physician if you feel unwell.

If eye irritation persists: Get medical advice/attention.

In case of fire: Use extinguishing media in section 5 for extinction.

Storage: Store in a well-ventilated place. Keep container tightly closed.

Store in a well-ventilated place. Keep cool.

Store locked up.

Disposal: Dispose of contents/container according to section 13 of the SDS.

Single Exposure Specific target organ toxicity - Single exposure - STOT SE 3: H336 May cause drowsiness or dizziness.

Exposure
Target Organs:

Repeated No data available

Exposure Target Organs:

3. COMPOSITION / INFORMATION ON INGREDIENT

Chemical Name	CAS#	EINEC #	% Composition
Acetone	67-64-1	200-662-2	99.9
benzo (k) fluoranthene	207-08-9	205-916-6	0.1

4. FIRST-AID MEASURES

Inhalation: Remove to fresh air. If breathing is difficult, have a trained individual administer oxygen. If not

breathing, give artificial respiration and have a trained individual administer oxygen. Get

medical attention immediately

Eyes: Flush eyes with plenty of water for at least 20 minutes retracting eyelids often. Tilt the head to

prevent chemical from transferring to the uncontaminated eye. Get immediate medical

attention.

Skin Contact: Wash with soap and water. Remove contaminated clothing and launder. Get medical

attention if irritation develops or persists.

Ingestion: Do not induce vomiting and seek medical attention immediately. Drink two glasses of water

or milk to dilute. Provide medical care provider with this SDS.

5. FIRE- FIGHTING MEASURES

Extinguishing Media: Use alcohol resistant foam, carbon dioxide, or dry chemical extinguishing

agents. Water spray or fog may also be effective for extinguishing if swept across the base of the fire. Water can also be used to absorb heat and keep exposed material from being damaged by fire. Flammable component(s) of this material may be lighter than water and burn while

floating on the surface.

Fire and/or Explosion Hazards: Vapors may be ignited by heat, sparks, flames or other sources of

ignition at or above the low flash point giving rise to a Class B fire. Vapors are heavier than air and may travel to a source of ignition and

flash back

Fire Fighting Methods and Protection: Do not enter fire area without proper protection including self-contained

toxic breathing apparatus and full protective equipment. Fight fire from a safe distance and a protected location due to the potential of hazardous vapors and decomposition products. Flammable component(s) of this material may be lighter than water and burn while floating on the surface. Use water spray/fog for cooling. Flammable component(s) of this

material may be lighter than water and burn while floating on the surface.

Hazardous Combustion Products: Carbon dioxide, Carbon monoxide

6. ACCIDENTAL RELEASE MEASURES

Personal Precautions and Equipment: Exposure to the spilled material may be irritating or harmful. Follow

personal protective equipment recommendations found in Section 8 of this SDS. Additional precautions may be necessary based on special circumstances created by the spill including; the material spilled, the quantity of the spill, the area in which the spill occurred. Also consider the

expertise of employees in the area responding to the spill.

Methods for Clean-up: Prevent the spread of any spill to minimize harm to human health and the

environment if safe to do so. Wear complete and proper personal protective equipment following the recommendation of Section 8 at a minimum. Dike with suitable absorbent material like granulated clay. Gather and store in a sealed container pending a waste disposal

7. HANDLING AND STORAGE

Handling Technical Measures and Precautions: Harmful or irritating material. Avoid contacting and avoid

breathing the material. Use only in a well ventilated area. Use

spark-proof tools and explosion-proof equipment

Storage Technical Measures and Conditions: Store in a cool dry ventilated location. Isolate from

incompatible materials and conditions. Keep container(s)

closed. Keep away from sources of ignition

8. EXPOSURE CONTROLS / PERSONAL PROTECTION

United States: Chemical Name	CAS No.	IDLH	ACGIH STEL	ACGIH TLV-TWA	OSHA Exposure Limit
Acetone	67-64-1	2500 ppm IDLH (10% LEL)	750 ppm STEL; 1782 mg/m3 STEL	500 ppm TWA; 1188 mg/m3 TWA	1000 ppm TWA; 2400 mg/m3 TWA
benzo (k) fluoranthene	207-08-9	Not established	None Known	Not established	No data available

Personal Protection:

Engineering Measures: Local exhaust ventilation is recommended when generating excessive levels of

vapours from handling or thermal processing.

Respiratory Protection: No respiratory protection required under normal conditions of use. Provide

general room exhaust ventilation if symptoms of overexposure occur as explained

Section 3. A respirator is not normally required.

Eye Protection: Wear chemically resistant safety glasses with side shields when handling this

product. Do not wear contact lenses.

Skin Protection: Wear protective gloves. Inspect gloves for chemical break-through and replace at

regular intervals. Clean protective equipment regularly. Wash hands and other exposed areas with mild soap and water before eating, drinking, and when

leaving work

Medical Conditions Aggravated By Exposure: Respiratory disease including asthma and bronchitis

9. PHYSICAL AND CHEMICAL PROPERTIES

Appearance, color: Depends upon product selection

Odor: Strong

Physical State:No data availablepH:Not applicableVapor Pressure:No data availableVapor Density:2.0 (air = 1)

Boiling Point (°C): 480 °C 56.05 °C at 1013.25 hPa

Melting Point (°C): -95.4 °C Melting Point

Flash Point (°F): 39

Flammability: Highly Flammable
Upper Flammable/Explosive Limit, % in air: No data available
Lower Flammable/Explosive Limit, % in air: No data available
Autoignition Temperature (°C): 465 deg C
Decomposition Temperature (°C): No data available
Specific Gravity: 0.7845 g/cm3 at 25 °C
Evaporation Rate: No data available

Odor Threshold: ND

Solubility: Complete; 100% Partition Coefficient: n-octanol in water: No data available

VOC % by weight: 0
Molecular Weight: 58.08

10. STABILITY AND REACTIVITY

Stability: Stable under normal conditions.

Conditions to Avoid: None known.

Materials to Avoid / Chemical Incompatiability:Strong oxidizing agents Strong acidsHazardous Decomposition Products:Carbon dioxide Carbon monoxide

11. TOXICOLOGICAL INFORMATION

Routes of Entry: Inhalation, Skin Contact, Eye Contact, Ingestion

Target Organs Potentially Affected By Exposure: Eyes, Central nervous system stimulation,

Respiratory Tract, Skin

Chemical Interactions That Change Toxicity: None Known

Immediate (Acute) Health Effects by Route of Exposure:

Inhalation Irritation: Can cause minor respiratory irritation, dizziness, weakness, fatigue, nausea,

and headache.

Skin Contact: Can cause minor skin irritation, defatting, and dermatitis. **Eye Contact:** Can cause minor irritation, tearing and reddening.

Ingestion Irritation: May be harmful if swallowed.

Ingestion Toxicity: Harmful if swallowed. May cause systemic poisoning.

Long-Term (Chronic) Health Effects:

Carcinogenicity: Contains a probable or known human carcinogen.

Reproductive and Developmental Toxicity: No data available to indicate product or any components present at greater than 0.1% may cause birth defects.

> Upon prolonged and/or repeated exposure, can cause minor respiratory irritation, dizziness, weakness, fatigue,

nausea, and headache.

Skin Contact: Upon prolonged or repeated contact, can cause minor

skin irritation, defatting, and dermatitis.

Component Toxicological Data:

NIOSH:

Inhalation:

Chemical Name CAS No. LD50/LC50

Acetone 67-64-1 Dermal LD50 Rabbit >15700 mg/kg; Inhalation

LC50 Rat 50100 mg/m3 8 h; Oral LD50 Rat

5800 mg/kg

Component Carcinogenic Data:

OSHA:

Chemical Name CAS No.

Benzo(k)fluoranthene 207-08-9 Present

ACGIH:

Chemical Name CAS No.

67-64-1 Acetone A4 - Not Classifiable as a Human Carcinogen

NIOSH:

Chemical Name CAS No.

No data available

NTP:

Chemical Name CAS No.

No data available

IARC:

Chemical Name CAS No. Group No. Monograph 92 [2010]: 207-08-9 Group 2B

Supplement 7 [1987]; Monograph

32 [1983]

12. ECOLOGICAL INFORMATION

Overview: This material is not expected to be harmful to the ecology.

Mobility: No data Persistence: No data **Bioaccumulation:** No data Degradability: No data

No data available **Ecological Toxicity Data:**

13. DISPOSAL CONSIDERATIONS

Waste Description of Spent Product: Spent or discarded material is a hazardous waste. Mixing

spent or discarded material with other materials may render the mixture hazardous. Perform a hazardous

waste determination on mixtures.

Disposal Methods: Dispose of by incineration following Federal, State, Local, or Provincial regulations.

Waste Disposal of Packaging:

Comply with all Local, State, Federal, and Provincial

Environmental Regulations.

14. TRANSPORTATION INFORMATION

United States:

DOT Proper Shipping Name:
UN Number:
UN1090
Hazard Class:
Packing Group:

Acetone
UN1090
II

International:

IATA Proper Shipping Name:
UN Number:
UN1090
Hazard Class:
Packing Group:

Acetone
UN1090
II

Marine Pollutant: No

Chemical Name	CAS#	Marine Pollutant	Severe Marine
			Pollutant
No data available			

15. REGULATORY INFORMATION

United States: Chemical Name	CAS#	CERCLA	SARA 313	SARA EHS 313	TSCA	
Acetone	67-64-1	Χ	-	-	Χ	
benzo (k) fluoranthene	207-08-9	Χ	Χ	-	-	

The following chemicals are listed on CA Prop 65:

Chemical Name	CAS#	Regulation
Benzo[k]fluoranthene	207-08-9	Prop 65 Cancer

State Right To Know Listing:

Chemical Name	CAS#	New Jersey	Massachusetts	Pennsylvania	California
Acetone	67-64-1	Χ	X	Χ	Χ
benzo (k) fluoranthene	207-08-9	Х	Χ	Χ	Χ

16. OTHER INFORMATION

Prior Version Date: 12/30/16

Other Information: Any changes to the SDS compared to previous versions are marked by a vertical

line in front of the concerned paragraph.

References: No data available

Disclaimer: Restek Corporation provides the descriptions, data and information contained

herein in good faith but makes no representation as to its comprehensiveness or accuracy. It is provided for your guidance only. Because many factors may affect processing or application/use, Restek Corporation recommends you perform an assessment to determine the suitability of a product for your particular purpose prior to use. No warranties of any kind, either expressed or implied, including fitness for a particular purpose, are made regarding products described, data or information set forth. In no case shall the descriptions, information, or data provided be considered a part of our terms and conditions of sale. Further, the descriptions, data and information furnished hereunder are given gratis. No obligation or liability for the description, data and information given are assumed. All such being given

and accepted at your risk.



Material Safety Data Sheet Benzo[a]pyrene, 98%

MSDS# 37175

Section 1 - Chemical Product and Company Identification

MSDS Name: Benzo[a]pyrene, 98%

AC105600000, AC105600010, AC105601000, AC377200000, AC377200010, AC377201000 Catalog

Numbers: AC377201000

Synonyms: 3,4-Benzopyrene; 3,4-Benzpyrene; Benzo[def]chrysene.

Acros Organics BVBA Company Identification:

Janssen Pharmaceuticalaan 3a

2440 Geel, Belgium

Acros Organics One Reagent Lane Company Identification: (USA)

Fair Lawn, NJ 07410

For information in the US, call: 800-ACROS-01 For information in Europe, call: +32 14 57 52 11 Emergency Number, Europe: +32 14 57 52 99 Emergency Number US: 201-796-7100 CHEMTREC Phone Number, US: 800-424-9300

CHEMTREC Phone Number, Europe: 703-527-3887

Section 2 - Composition, Information on Ingredients

CAS#: 50-32-8

Chemical Name: Benzo[a]pyrene

%: >96

EINECS#: 200-028-5

TN Hazard Symbols:



45 46 60 61 43 50/53 Risk Phrases:

Section 3 - Hazards Identification

EMERGENCY OVERVIEW

Danger! May cause allergic skin reaction. Cancer hazard. May cause harm to the unborn child. May impair fertility. May cause eye, skin, and respiratory tract irritation. Toxic to aquatic organisms, may cause long-term adverse effects in the aquatic environment. May cause heritable genetic damage. Target Organs: Reproductive system, skin.

Potential Health Effects

Eye: May cause eye irritation.

May cause skin irritation. May be harmful if absorbed through the skin. May cause an allergic reaction in certain Skin:

individuals.

May cause irritation of the digestive tract. The toxicological properties of this substance have not been fully Ingestion:

investigated. May be harmful if swallowed.

May cause respiratory tract irritation. The toxicological properties of this substance have not been fully Inhalation:

investigated. May be harmful if inhaled.

May cause cancer in humans. May cause reproductive and fetal effects. Laboratory experiments have resulted in Chronic:

mutagenic effects.

Section 4 - First Aid Measures

Immediately flush eyes with plenty of water for at least 15 minutes, occasionally lifting the upper and lower Eyes:

eyelids. Get medical aid.

Get medical aid. Flush skin with plenty of water for at least 15 minutes while removing contaminated Skin:

clothing and shoes. Wash clothing before reuse.

Never give anything by mouth to an unconscious person. Get medical aid. Do NOT induce vomiting. If Ingestion:

conscious and alert, rinse mouth and drink 2-4 cupfuls of milk or water.

Remove from exposure and move to fresh air immediately. If not breathing, give artificial respiration. If Inhalation:

breathing is difficult, give oxygen. Get medical aid.

Notes to Physician:

Section 5 - Fire Fighting Measures

As in any fire, wear a self-contained breathing apparatus in pressure-demand, MSHA/NIOSH General

(approved or equivalent), and full protective gear. During a fire, irritating and highly toxic gases may be Information:

generated by thermal decomposition or combustion.

Extinguishing

Use water spray, dry chemical, carbon dioxide, or appropriate foam. Media:

Autoignition Not available. Temperature:

Flash Point: Not available

Explosion Limits: Not available Lower:

Explosion Limits: Not available Upper:

NFPA Rating: health: 2; flammability: 0; instability: 0;

Section 6 - Accidental Release Measures

General Information:

Use proper personal protective equipment as indicated in Section 8.

Spills/Leaks:

Clean up spills immediately, observing precautions in the Protective Equipment section. Sweep up, then place into a suitable container for disposal. Avoid generating dusty conditions. Provide ventilation.

Section 7 - Handling and Storage

Wash thoroughly after handling. Use with adequate ventilation. Minimize dust generation and accumulation. Avoid Handling: contact with eyes, skin, and clothing. Keep container tightly closed. Avoid ingestion and inhalation.

Storage: Store in a tightly closed container. Store in a cool, dry, well-ventilated area away from incompatible substances.

Section 8 - Exposure Controls, Personal Protection

Chemical Name	+	+	++ OSHA
Benzo[a]pyrene	0.2 mg/m3 TWA (as benzene soluble aerosol) (listed under Coal tar pitches).	 0.1 mg/m3 TWA 	0.2 mg/m3 TWA (benzene soluble fraction) (listed under Coal tar pitches).

OSHA Vacated PELs: Benzo[a]pyrene: 0.2 mg/m3 TWA (benzene soluble fraction) (listed under Coal tar pitches) **Engineering Controls:**

Facilities storing or utilizing this material should be equipped with an eyewash facility and a safety shower. Use adequate ventilation to keep airborne concentrations low.

Exposure Limits

Personal Protective Equipment

Eyes: Wear appropriate protective eyeglasses or chemical safety goggles as described by OSHA's eye and face

protection regulations in 29 CFR 1910.133 or European Standard EN166.

Skin: Wear appropriate protective gloves to prevent skin exposure.

Clothing: Wear appropriate protective clothing to prevent skin exposure.

Respirators: A respiratory protection program that meets OSHA's 29 CFR 1910.134 and ANSI Z88.2 requirements or

European Standard EN 149 must be followed whenever workplace conditions warrant respirator use.

Section 9 - Physical and Chemical Properties

Physical State: Powder

Color: yellow to brown
Odor: faint aromatic odor

pH: Not available

Vapor Pressure: Not available
Vapor Density: Not available
Evaporation Rate: Not available
Viscosity: Not available

Boiling Point: 495 deg C @ 760 mm Hg (923.00°F)

Freezing/Melting Point: 175 - 179 deg C Decomposition Temperature: Not available

Solubility in water: 1.60x10-3 mg/l @25°C

Specific Gravity/Density:

Molecular Formula: C20H12 Molecular Weight: 252.31

Section 10 - Stability and Reactivity

Chemical Stability: Stable under normal temperatures and pressures.

Conditions to Avoid: Dust generation.

Incompatibilities with Other Materials Strong oxidizing agents.

Hazardous Decomposition Products Carbon monoxide, carbon dioxide.

Hazardous Polymerization Has not been reported.

Section 11 - Toxicological Information

RTECS#: CAS# 50-32-8: DJ3675000

LD50/LC50: RTECS: Not available.

Carcinogenicity: Benzo[a]pyrene - ACGIH: A1 - Confirmed Human Carcinogen (Coal tar pitches). California: carcinogen,

initial date 7/1/87 NTP: Suspect carcinogen IARC: Group 1 carcinogen

Other: The toxicological properties have not been fully investigated.

Section 12 - Ecological Information

Not available

Section 13 - Disposal Considerations

Dispose of in a manner consistent with federal, state, and local regulations.

Section 14 - Transport Information

US DOT

Shipping Name: ENVIRONMENTALLY HAZARDOUS SUBSTANCE, SOL (Benzo {a} pyrene)

Hazard Class: 9

UN Number: UN3077
Packing Group: III
Canada TDG

Shipping Name: Not available

Hazard Class: UN Number: Packing Group: USA RQ: CAS# 50-32-8: 1 lb final RQ; 0.454 kg final RQ

Section 15 - Regulatory Information

European/International Regulations

European Labeling in Accordance with EC Directives

Hazard Symbols: T N

Risk Phrases:

R 45 May cause cancer.

R 46 May cause heritable genetic damage.

R 61 May cause harm to the unborn child.

R 43 May cause sensitization by skin contact.

R 50/53 Very toxic to aquatic organisms, may cause long-term adverse effects in the aquatic environment.

R 60 May impair fertility.

Safety Phrases:

S 53 Avoid exposure - obtain special instructions before use.

S 45 In case of accident or if you feel unwell, seek medical advice immediately (show the label where possible).

S 60 This material and its container must be disposed of as hazardous waste.

S 61 Avoid release to the environment. Refer to special instructions/safety data sheets.

WGK (Water Danger/Protection)

CAS# 50-32-8: Not available

Canada

CAS# 50-32-8 is listed on Canada's DSL List Canadian WHMIS Classifications: D2A, D2B

This product has been classified in accordance with the hazard criteria of the Controlled Products Regulations and the MSDS contains all of the information required by those regulations.

CAS# 50-32-8 is listed on Canada's Ingredient Disclosure List

US Federal

TSCA

CAS# 50-32-8 is listed on the TSCA Inventory.

Section 16 - Other Information

MSDS Creation Date: 9/02/1997 Revision #8 Date 7/20/2009

The information above is believed to be accurate and represents the best information currently available to us. However, we make no warranty of merchantibility or any other warranty, express or implied, with respect to such information, and we assume no liability resulting from its use. Users should make their own investigations to determine the suitability of the information for their particular purposes. In no event shall the company be liable for any claims, losses, or damages of any third party or for lost profits or any special, indirect, incidental, consequential, or exemplary damages howsoever arising, even if the company has been advised of the possibility of such damages.

Safety Data Sheet

Prepared in accordance with Commission Regulation (EU) 2015/830



Stock Number: 31270
Revision Date: 13-08-2018
This document replaces SDS dated: 08-12-2016

2 Letter ISO country code/language code: UK/EN

Benzo(a)anthracene Standard

SECTION 1: Identification of the substance/mixture and of the company/undertaking

1.1 Product identifier: Benzo(a)anthracene Standard

Stock Number: 31270

Other means of identification:

Synonyms: None Known
REACH Registration No.: None Known
Molecular formula: CH3OH

1.2 Relevant identified uses of the substance or mixture and uses advised against:

Relevant identified uses: For Laboratory use only

Uses advised against: Uses other than recommended use.

1.3 Details of the Supplier of the Safety

Data Sheet:

Manufacturer Supplier

Restek Corporation Thames Restek UK LTD

110 Benner Circle Units 8-16, Ministry Wharf

Bellefonte, Pa. 16823 Wycombe Road, Saunderton

USA Buckinghamshire

00 1 814-353-1300 United Kingdom HP14 4HW

00 1 814-353-1309 01494 563377

sds@restek.com sales@thamesrestek.co.uk

1.4 Emergency telephone number: 00 1 800-424-9300 0870-8200418

(CHEMTREC within the US) (CHEMTREC within the UK)

00 1 703-741-5970 +1 703-741-5970

(Outside USA) (CHEMTREC International)

Poison Centre contact information: National Poisons Information Service (NPIS)

Email: director.birmingham.unit@npis.org

Website: http://www.npis.org/

SECTION 2: Hazards identification

2.1 Classification of the substance or mixture:

Classification according to Regulation (EC) Carcinogenicity Category 1B

No 1272/2008 [CLP]: Specific Target Organ Systemic Toxicity (STOT) - Single Exposure Category 1

Safety Data Sheet

Prepared in accordance with Commission Regulation (EU) 2015/830



Stock Number: 31270
Revision Date: 13-08-2018
This document replaces SDS dated: 08-12-2016

2 Letter ISO country code/language code: UK/EN

Benzo(a)anthracene Standard

Flammable Liquid Category 2

Hazardous to the aquatic environment - Chronic Category 2

Acute Toxicity - Dermal Category 3 Acute Toxicity - Oral Category 3

2.2 Label elements:

Labelling according to Regulation (EC) No 1272/2008 [CLP]:

Hazard pictograms:









Signal Word: Danger

Hazard Statements: H225 - Highly flammable liquid and vapour

H301+H311 - Toxic if swallowed or in contact with skin

H350 - May cause cancer.

H370 - Causes damage to organs

H411 - Toxic to aquatic life with long lasting effects

Precautionary Statements: P201 - Obtain special instructions before use.

P210 - Keep away from heat, hot surfaces, sparks, open flames and other

ignition sources. No smoking.

P233 - Keep container tightly closed.

P260 - Do not breathe dust/fume/gas/mist/vapours/spray.

P280 - Wear protective gloves/protective clothing/eye protection/face

protection.

P301+P310 - IF SWALLOWED: Immediately call a POISON CENTER/doctor.

Supplemental Hazard information (EU): None Known

2.3 Other hazards: This substance does not meet the PBT or vPvB criteria of REACH, Annex XIII

SECTION 3: Composition/information on ingredients

3.1 Substances:

Not applicable

Prepared in accordance with Commission Regulation (EU) 2015/830



Stock Number: 31270
Revision Date: 13-08-2018
This document replaces SDS dated: 08-12-2016
2 Letter ISO country code/language code: UK/EN

Benzo(a)anthracene Standard

Denizo(a)antin acene otaniaa.

3.2 Mixtures:

Chemical Name	%	CAS#	EC No. REACH Registration No.	Classification (EC) No 1272/2008	M Factor	SCL	Acute Toxicity Estimates
benz (a) anthracene	0.1	56-55-3	200-280-6 None Known	Aquatic Acute 1; H400 Aquatic Chronic 1; H410 Carc. 1B; H350	AQUATIC CHRONIC 1: M = 100 AQUATIC ACUTE 1: M = 100	No data available	Not determined
methanol	99.9	67-56-1	200-659-6 None Known	Acute Tox. 3 (Dermal); H311 Acute Tox. 3 (Inh Dust/Mist); H331 Acute Tox. 3 (Oral); H301 Flam. Liq. 2; H225 STOT SE 1; H370	No data available	STOT SE 2: 3%<10% STOT SE 1: 10%	Not determined

For full text of H-statements see Section 16.

SECTION 4: First aid measures

4.1 Description of first aid measures:

Inhalation: Remove to fresh air. If breathing is difficult, have a trained individual

administer oxygen. If not breathing, give artificial respiration and have a trained individual administer oxygen. Get medical attention immediately

Eye contact: Flush eyes with plenty of water for at least 20 minutes retracting eyelids

often. Tilt the head to prevent chemical from transferring to the

uncontaminated eye. Get immediate medical attention.

Skin Contact: Wash with soap and water. Remove contaminated clothing and launder. Get

medical attention if irritation develops or persists.

Ingestion: Do not induce vomiting and seek medical attention immediately. Drink two

glasses of water or milk to dilute. Provide medical care provider with this

SDS.

Self protection of the first aider: No data available
4.2 Most important symptoms and Coma and death

Prepared in accordance with Commission Regulation (EU) 2015/830



Stock Number: 31270
Revision Date: 13-08-2018

This document replaces SDS dated: 08-12-2016

2 Letter ISO country code/language code: UK/EN

Benzo(a)anthracene Standard

effects, both acute and delayed:

4.3 Indication of any immediate medical attention and special treatment needed:

IF exposed or concerned: Get medical advice/ attention. IF exposed or concerned: Call a POISON CENTER/doctor. Call a POISON CENTER/doctor if

you feel unwell.

SECTION 5: Firefighting measures

5.1 Extinguishing media:

Suitable extinguishing media: Use alcohol resistant foam, carbon dioxide, or dry chemical extinguishing

agents. Water may be ineffective but water spray can be used extinguish a fire if swept across the base of the flames. Water can absorb heat and keep

exposed material from being damaged by fire.

Unsuitable extinguishing media: None Known

5.2 Special hazards arising from the

substance or mixture:

Vapors may be ignited by sparks, flames or other sources of ignition if material is above the flash point giving rise to a fire (Class B). Vapors are heavier than air and may travel to a source of ignition and flash back.

Hazardous Combustion Products: Carbon dioxide, Carbon monoxide

5.3 Advice for firefighters:

Do not enter fire area without proper protection including self-contained breathing apparatus and full protective equipment. Fight fire from a safe distance and a protected location due to the potential of hazardous vapors and decomposition products. Flammable component(s) of this material may

be lighter than water and burn while floating on the surface.

SECTION 6: Accidental release measures

6.1 Personal precautions, protective equipment and emergency procedures:

Non-emergency personnel: Non-emergency personnel should be kept clear of the area

Emergency responders: Exposure to the spilled material may be severely irritating or toxic. Follow

personal protective equipment recommendations found in Section 8 of this SDS. Personal protective equipment needs must be evaluated based on information provided on this sheet and the special circumstances created by the spill including; the material spilled, the quantity of the spill, the area in which the spill occurred, and the expertise of employees in the area responding to the spill. Never exceed any occupational exposure limits.

6.2 Environmental precautions:No data available

6.3 Methods and material for containment and cleaning up:

Small spills: Refer to information provided for large spills

Large spills: Prevent the spread of any spill to minimize harm to human health and the

Prepared in accordance with Commission Regulation (EU) 2015/830



Stock Number: 31270 Revision Date: 13-08-2018

This document replaces SDS dated: 08-12-2016

2 Letter ISO country code/language code: UK/EN

Benzo(a)anthracene Standard

environment if safe to do so. Wear complete and proper personal protective equipment following the recommendation of Section 8 at a minimum. Dike with suitable absorbent material like granulated clay. Gather and store in a

sealed container pending a waste disposal evaluation.

6.4 Reference to other sections: Refer to section 13 for disposal information

SECTION 7: Handling and storage

7.1 Precautions for safe handling:Toxic or severely irritating material. Avoid contacting and avoid breathing

the material. Use only in a well ventilated area. Use spark-proof tools and

explosion-proof equipment

7.2 Conditions for safe storage, including

any incompatibilities:

Conditions for safe storage: Store in a cool dry ventilated location. Isolate from incompatible materials

and conditions. Keep container(s) closed. Keep away from sources of ignition

Materials to Avoid/Chemical

Incompatibility:

Strong oxidizing agents

7.3 Specific end use(s): For Laboratory use only

SECTION 8: Exposure controls/personal protection

8.1 Control parameters:

Occupational Exposure limit values:

	United Kingdom -	United Kingdom -	United Kingdom -
Chemical Name	Workplace Exposure	Workplace Exposure	Biological Monitoring
	Limits (WELs) - TWAs	Limits (WELs) - STELs	Guidance Values
methanol	200 ppm TWA; 266	250 ppm STEL; 333	No data available
	mg/m3 TWA	mg/m3 STEL	

DNEL: None Known **PNEC:** None Known

8.2 Exposure controls:

Appropriate engineering controls: Local exhaust ventilation is recommended when generating excessive levels

of vapours from handling or thermal processing.

Individual protection measures, such as personal protective equipment:

Eye and face protection: Wear chemically resistant safety glasses with side shields when handling this

product. Do not wear contact lenses.

Skin Protection:

Hand protection: No information available

Page 5 of 12

Prepared in accordance with Commission Regulation (EU) 2015/830



Stock Number: 31270
Revision Date: 13-08-2018
This document replaces SDS dated: 08-12-2016

2 Letter ISO country code/language code: UK/EN

Benzo(a)anthracene Standard

Other skin protection: Wear protective gloves. Inspect gloves for chemical break-through and

replace at regular intervals. Clean protective equipment regularly. Wash hands and other exposed areas with mild soap and water before eating,

drinking, and when leaving work

Respiratory Protection: If an exposure limit is exceeded or if an operator is experiencing symptoms

of inhalation overexposure as explained in Section 3, provide respiratory protection. Respiratory protection may be required to avoid overexposure when handling this product. General or local exhaust ventilation is the preferred means of protection. Use a respirator if general room ventilation is

not available or sufficient to eliminate symptoms.

Respirator Type(s): None required where adequate ventilation is provided. If airborne

concentrations are above the applicable exposure limits, use NIOSH/MSHA

approved respiratory protection.

Thermal Hazards: Not applicable

Environmental exposure controls:No data available

SECTION 9: Physical and chemical properties

9.1 Information on basic physical and chemical properties:

Appearance: No data available
Colour: No data available

Odour: Mild

Odour threshold: No data available pH: Not applicable

Melting Point/Freezing Point (°C):

Melting point (°C):

No data available

Freezing point (°C):

No data available

Initial boiling point and boiling range (°C): 65 Flash point (°C): 11

Evaporation Rate (water = 1): No data available Flammability (solid, gas): No data available

Upper/lower flammability or explosive

limits:

Upper flammable or explosive limit, % 36

in air:

Lower flammable or explosive limit, % 6

Prepared in accordance with Commission Regulation (EU) 2015/830



Stock Number: 31270
Revision Date: 13-08-2018
This document replaces SDS dated: 08-12-2016

2 Letter ISO country code/language code: UK/EN

Benzo(a)anthracene Standard

in air:

Vapour pressure: No data available

Vapor Density (Air=1): 1.1
Relative density (water = 1): 0.800

Solubility(ies): Moderate; 50-99% **Partition coefficient: n-octanol/water:** No data available

Auto-ignition temperature (°C): 464

Decomposition temperature (°C):No data availableViscosity:No data availableExplosive properties:No data availableOxidizing properties:No data available

9.2 Other information:

Volatile Organic Chemicals: 0 **Bulk density:** 6.676

SECTION 10: Stability and reactivity

10.1 Reactivity: Not expected to be reactive10.2 Chemical stability: Stable under normal conditions.

10.3 Possibility of hazardous reactions: None expected under standard conditions of storage

10.4 Conditions to avoid: No data available10.5 Incompatible materials: Strong oxidizing agents

10.6 Hazardous decomposition products: Carbon dioxide, Carbon monoxide

SECTION 11: Toxicological information

11.1 Information on toxicological effects:

Acute toxicity:

Chemical Name	ORAL LD50 (rat)	DERMAL LD50 (rabbit)	INHALATION LC50 (rat)
methanol	No data available	No data available	INHALATION LC50-8H Rat 22500 ppm

Classification has been based on toxicological information of the components in Section 3.

Prepared in accordance with Commission Regulation (EU) 2015/830



Stock Number: 31270
Revision Date: 13-08-2018
This document replaces SDS dated: 08-12-2016

2 Letter ISO country code/language code: UK/EN

Benzo(a)anthracene Standard

Skin corrosion/irritation:

Based on available data, the classification criteria are not met.

Serious eye damage/irritation:

Based on available data, the classification criteria are not met.

Respiratory or skin sensitisation:

Based on available data, the classification criteria are not met.

Germ cell mutagenicity:

Based on available data, the classification criteria are not met.

Carcinogenicity:

Classification has been based on toxicological information of the components in Section 3.

Reproductive toxicity:

Based on available data, the classification criteria are not met.

STOT-single exposure:

Classification has been based on toxicological information of the components in Section 3.

STOT-repeated exposure:

Based on available data, the classification criteria are not met.

Aspiration hazard:

Based on available data, the classification criteria are not met.

SECTION 12: Ecological information

12.1 Toxicity: Moderate ecological hazard. This product may be dangerous to plants

and/or wildlife.

Ecological Toxicity Data:

Chemical Name	CAS#	Aquatic EC50 Crustacea	Aquatic ERC50 Algae	Aquatic LC50 Fish
No data available				

12.2 Persistence and degradability: Biodegrades slowly.
 12.3 Bioaccumulative potential: No data available
 12.4 Mobility in soil: No data available
 12.5 Results of PBT and vPvB assessment: No data available

Prepared in accordance with Commission Regulation (EU) 2015/830



Stock Number: 31270 Revision Date: 13-08-2018

This document replaces SDS dated: 08-12-2016

2 Letter ISO country code/language code: UK/EN

Benzo(a)anthracene Standard

12.6 Other adverse effects:None Known12.7 Additional information:No data available

SECTION 13: Disposal considerations

13.1 Waste treatment methods:

Disposal methods: Spent or discarded material is a hazardous waste.

Dispose of by incineration following Federal, State, Local, or Provincial

regulations.

Waste codes / waste designations

according to LoW:

No data available

SECTION 14: Transport information

International carriage of dangerous goods by road (ADR), rail or inland waterways:

14.1 UN number: UN1230

14.2 UN proper shipping name: Methanol

14.3 Transport hazard class(es): 3(6.1)

14.4 Packing group:

International carriage of dangerous goods by air (IATA):

14.1 UN number: UN1230

14.2 UN proper shipping name: Methanol

14.3 Transport hazard class(es): 3(6.1)

14.4 Packing group:

14.5 Environmental hazards: Yes

14.6 Special precautions for user: No data available

14.7 Transport in bulk according to Annex No data available

II of MARPOL and the IBC Code:

SECTION 15: Regulatory information

15.1 Safety, health and environmental regulations/legislation specific for the substance or mixture:

Chemical Name	EINECS	SVHC
methanol	Yes	No

Prepared in accordance with Commission Regulation (EU) 2015/830



Stock Number: 31270
Revision Date: 13-08-2018
This document replaces SDS dated: 08-12-2016

2 Letter ISO country code/language code: UK/EN

Benzo(a)anthracene Standard

benz (a) anthracene	Yes	No
15.2 Chemical Safety Assessment	No Chemical Safety Assessment has be substance/mixture by the supplier.	en carried out for this
SECTION 15: Other information		

SECTION 16: Other information

Revision Date: 13-08-2018

Indication of changes: Any changes to the SDS compared to previous versions are marked by a

vertical line in front of the concerned paragraph.

Abbreviations and acronyms: CAS = Chemical Abstract Service

DNEL= Derivative No Effect Level

EC= European Community

EINECS = European Inventory of Existing Chemical Substances

MSHA = Mine Safety Health Administration

NIOSH = National Institute of Occupational Safety & Health

OEL = Occupational Exposure Limit PBT= Persistent, Bioaccumulative, Toxic PNEC= Predicted No Effect Concentration

SCOEL= Scientific Committee on Occupational Exposure Limits

TLV = Threshold Limit Value TWA= Time Weighted Average

vPvB= Very Persistent, Very Bioaccumulative

Wt.% = Weight Percent

Key literature references and sources for

data:

No data available

Hazard phrase(s) referenced in section 3 H350 - May cause cancer.

H225 - Highly flammable liquid and vapour

H301+H311+H331 - Toxic if swallowed, in contact with skin or if inhaled

H370 - Causes damage to organs

H410 - Very toxic to aquatic life with long lasting effects

Precautionary Statements:

Prevention: P201 - Obtain special instructions before use.

P202 - Do not handle until all safety precautions have been read and

understood.

Prepared in accordance with Commission Regulation (EU) 2015/830



Stock Number: 31270
Revision Date: 13-08-2018
This document replaces SDS dated: 08-12-2016

2 Letter ISO country code/language code: UK/EN

Benzo(a)anthracene Standard

P210 - Keep away from heat, hot surfaces, sparks, open flames and other ignition sources. No smoking.

P233 - Keep container tightly closed.

P240 - Ground/bond container and receiving equipment.

P241 - Use explosion-proof electrical/ventilating/lighting equipment.

P242 - Use only non-sparking tools.

P243 - Take precautionary measures against static discharge.

P260 - Do not breathe dust/fume/gas/mist/vapours/spray.

P264 - Wash thoroughly after handling.

P270 - Do not eat, drink or smoke when using this product.

P273 - Avoid release to the environment.

P280 - Wear protective gloves/protective clothing/eye protection/face

protection.

Response: P301+P310 - IF SWALLOWED: Immediately call a POISON CENTER/doctor.

P302+P352 - If on skin: Wash with plenty of water.

P303+P361+P353 - IF ON SKIN (or hair): Take off immediately all

contaminated clothing. Rinse skin with water/shower.

P308+P311 - IF exposed or concerned: Call a POISON CENTER/doctor.

P308+P313 - IF exposed or concerned: Get medical advice/ attention.

P312 - Call a POISON CENTER/doctor if you feel unwell.

P321 - Specific treatment (see Sections 4 to 8 on this SDS and any additional

information on this label).

P330 - Rinse mouth.

P361+P364 - Take off immediately all contaminated clothing and wash it

before reuse.

P370+P378 - In case of fire: Use an appropriate extinguisher (see section 5)

to extinguish.

P391 - Collect spillage.

Storage: P233 - Keep container tightly closed.

P403+P235 - Store in a well-ventilated place. Keep cool.

P405 - Store locked up.

Disposal: P501 - Dispose of contents/container to a suitable disposal site in

accordance with local/national/international regulations.

Disclaimer of Liability: Restek Corporation provides the descriptions, data and information

contained herein in good faith but makes no representation as to its comprehensiveness or accuracy. It is provided for your guidance only.

Prepared in accordance with Commission Regulation (EU) 2015/830



Stock Number: 31270 Revision Date: 13-08-2018

This document replaces SDS dated: 08-12-2016

2 Letter ISO country code/language code: UK/EN

Benzo(a)anthracene Standard

Because many factors may affect processing or application/use, Restek Corporation recommends you perform an assessment to determine the suitability of a product for your particular purpose prior to use. No warranties of any kind, either expressed or implied, including fitness for a particular purpose, are made regarding products described, data or information set forth. In no case shall the descriptions, information, or data provided be considered a part of our terms and conditions of sale. Further, the descriptions, data and information furnished hereunder are given gratis. No obligation or liability for the description, data and information given are assumed. All such being given and accepted at your risk.

Material Safety Data Sheet Chrysene, 98%

ACC# 95251

Section 1 - Chemical Product and Company Identification

MSDS Name: Chrysene, 98%

Catalog Numbers: AC224140000, AC224140010, AC224140050, AC224145000

Synonyms: 1,2-Benzophenanthrene; Benzo(a)phenanthrene; 1,2,5,6-Dibenzonaphthalene.

Company Identification: Acros Organics N.V.

> One Reagent Lane Fair Lawn, NJ 07410

For information in North America, call: 800-ACROS-01 For emergencies in the US, call CHEMTREC: 800-424-9300

Section 2 - Composition, Information on Ingredients

CAS#	Chemical Name	Percent	EINECS/ELINCS
218-01-9	Chrysene	98	205-923-4

Section 3 - Hazards Identification

EMERGENCY OVERVIEW

Appearance: very light beige solid.

Caution! May cause eye and skin irritation. May cause respiratory tract irritation. May cause cancer in

humans.

Target Organs: Liver, skin.

Potential Health Effects

Eye: May cause eye irritation. **Skin:** May cause skin irritation.

Ingestion: May cause gastrointestinal irritation with nausea, vomiting and diarrhea.

Inhalation: May cause respiratory tract irritation. **Chronic:** May cause cancer according to animal studies.

Section 4 - First Aid Measures

Eyes: Immediately flush eyes with plenty of water for at least 15 minutes, occasionally lifting the upper and lower eyelids. Get medical aid.

Skin: Get medical aid. Immediately flush skin with plenty of water for at least 15 minutes while removing contaminated clothing and shoes. Wash clothing before reuse.

Ingestion: Do not induce vomiting. If victim is conscious and alert, give 2-4 cupfuls of milk or water. Never give anything by mouth to an unconscious person. Get medical aid immediately.

Inhalation: Get medical aid immediately. Remove from exposure and move to fresh air immediately. If not breathing, give artificial respiration. If breathing is difficult, give oxygen.

Notes to Physician: Treat symptomatically and supportively.

Section 5 - Fire Fighting Measures

General Information: As in any fire, wear a self-contained breathing apparatus in pressure-demand, MSHA/NIOSH (approved or equivalent), and full protective gear. During a fire, irritating and highly toxic gases may be generated by thermal decomposition or combustion. This material in sufficient quantity and reduced particle size is capable of creating a dust explosion.

Extinguishing Media: Use water spray, dry chemical, carbon dioxide, or chemical foam.

Flash Point: Not applicable.

Autoignition Temperature: Not available. **Explosion Limits, Lower:** Not available.

Upper: Not available.

NFPA Rating: (estimated) Health: ; Flammability: 1; Instability:

Section 6 - Accidental Release Measures

General Information: Use proper personal protective equipment as indicated in Section 8. **Spills/Leaks:** Vacuum or sweep up material and place into a suitable disposal container. Clean up spills immediately, observing precautions in the Protective Equipment section. Wear a self contained breathing apparatus and appropriate personal protection. (See Exposure Controls, Personal Protection section). Provide ventilation.

Section 7 - Handling and Storage

Handling: Wash thoroughly after handling. Wash thoroughly after handling. Avoid contact with eyes, skin, and clothing. Use only with adequate ventilation. Avoid breathing dust.

Storage: Store in a tightly closed container. Store in a cool, dry area away from incompatible substances.

Section 8 - Exposure Controls, Personal Protection

Engineering Controls: Facilities storing or utilizing this material should be equipped with an eyewash facility and a safety shower. Use process enclosure, local exhaust ventilation, or other engineering controls to control airborne levels.

Exposure Limits

Chemical Name	ACGIH	NIOSH	OSHA - Final PELs
Chrysene	0.2 mg/m3 TWA (as benzene soluble aerosol) (listed under Coal tar pitches).	0.1 mg/m3 TWA (cyclohexane-extractable fraction) (listed under Coal tar pitches).80 mg/m3 IDLH (listed under Coal tar pitches).	0.2 mg/m3 TWA (benzene soluble fraction) (listed under Coal tar pitches).

OSHA Vacated PELs: Chrysene: No OSHA Vacated PELs are listed for this chemical.

Personal Protective Equipment

Eyes: Wear appropriate protective eyeglasses or chemical safety goggles as described by OSHA's eye and face protection regulations in 29 CFR 1910.133 or European Standard EN166.

Skin: Wear appropriate protective gloves to prevent skin exposure.

Clothing: Wear appropriate protective clothing to prevent skin exposure.

Respirators: Follow the OSHA respirator regulations found in 29 CFR 1910.134 or European Standard EN 149. Use a NIOSH/MSHA or European Standard EN 149 approved respirator if exposure limits are exceeded or if irritation or other symptoms are experienced.

Section 9 - Physical and Chemical Properties

Physical State: Solid

Appearance: very light beige

Odor: Not available. **pH:** Not available.

Vapor Pressure: Not available. Vapor Density: Not available. Evaporation Rate: Not available.

Viscosity: Not available.

Boiling Point: 448 deg C @ 760 mm Hg **Freezing/Melting Point:**250-255 deg C **Decomposition Temperature:**Not available.

Solubility: insoluble

Specific Gravity/Density:Not available.

Molecular Formula:C18H12 Molecular Weight:228.29

Section 10 - Stability and Reactivity

Chemical Stability: Stable under normal temperatures and pressures.

Conditions to Avoid: Dust generation.

Incompatibilities with Other Materials: Strong oxidizing agents.

Hazardous Decomposition Products: Carbon monoxide, carbon dioxide.

Hazardous Polymerization: Has not been reported.

Section 11 - Toxicological Information

RTECS#:

CAS# 218-01-9: GC0700000

LD50/LC50: Not available.

Carcinogenicity:

CAS# 218-01-9:

- ACGIH: A3 Confirmed Animal Carcinogen with Unknown Relevance to Humans
- California: carcinogen, initial date 1/1/90
- NTP: Known carcinogen (listed as Coal tar pitches).
- IARC: Group 1 carcinogen (listed as Coal tar pitches).

Epidemiology: No information found **Teratogenicity:** No information found

Reproductive Effects: No information found

Mutagenicity: Chrysene was mutagenic to S. Typhimurium in the presence of an exogenous metabolic

system.

Neurotoxicity: No information found

Other Studies:

Section 12 - Ecological Information

Ecotoxicity: Water flea LC50 = 1.9 mg/L; 2 Hr.; Unspecified Fish toxicity: LC50 (96hr) Neauthes arenacedentata >1ppm.(Rossi,S.S. et al Marine Pollut. Bull. 1978) Invertebrate toxicity: lethal treshold concentration (24hr) Daphnia Magna 0,7æg/l.(* Newsted,J.L. et al Environ. Toxicol. Chem. 1987) Bioaccumulation: 24hr Daphnia Magna log bioconcentration factor 3.7845 (*)

Environmental: Degradation studies: biodegradated by white rot fungus (Proc.Annu.Meet.Am.Wood-Preserv.Assoc.1989) May be utilised by axenic cultures of microorganisms e.g. Pseudomonas pancimobilis EPA505, which may have novel degradative systems(Mueller, J.G. et al ppl.Environ.Microbiol.1990; Mueller, J.G. et al Environ.Sci.Technol.1991).

Physical: Not found.

Other: No information available.

Section 13 - Disposal Considerations

Chemical waste generators must determine whether a discarded chemical is classified as a hazardous waste. US EPA guidelines for the classification determination are listed in 40 CFR Parts 261.3. Additionally, waste generators must consult state and local hazardous waste regulations to ensure complete and accurate classification.

RCRA P-Series: None listed.

RCRA U-Series:

CAS# 218-01-9: waste number U050.

Section 14 - Transport Information

	US DOT	Canada TDG
Shipping Name:	DOT regulated - small quantity provisions apply (see 49CFR173.4)	No information available.
Hazard Class:		
UN Number:		
Packing Group:		

Section 15 - Regulatory Information

US FEDERAL

TSCA

CAS# 218-01-9 is listed on the TSCA inventory.

Health & Safety Reporting List

None of the chemicals are on the Health & Safety Reporting List.

Chemical Test Rules

None of the chemicals in this product are under a Chemical Test Rule.

Section 12b

None of the chemicals are listed under TSCA Section 12b.

TSCA Significant New Use Rule

None of the chemicals in this material have a SNUR under TSCA.

CERCLA Hazardous Substances and corresponding RQs

CAS# 218-01-9: 100 lb final RQ; 45.4 kg final RQ

SARA Section 302 Extremely Hazardous Substances

None of the chemicals in this product have a TPQ.

Section 313

This material contains Chrysene (CAS# 218-01-9, 98%), which is subject to the reporting requirements of Section 313 of SARA Title III and 40 CFR Part 373.

Clean Air Act:

This material does not contain any hazardous air pollutants.

This material does not contain any Class 1 Ozone depletors.

This material does not contain any Class 2 Ozone depletors.

Clean Water Act:

None of the chemicals in this product are listed as Toxic Pollutants under the CWA.

OSHA:

None of the chemicals in this product are considered highly hazardous by OSHA.

STATE

CAS# 218-01-9 can be found on the following state right to know lists: California, New Jersey, Pennsylvania, Minnesota, Massachusetts.

California Prop 65

The following statement(s) is(are) made in order to comply with the California Safe Drinking Water Act:

WARNING: This product contains Chrysene, a chemical known to the state of California to cause cancer. California No Significant Risk Level: CAS# 218-01-9: 0.35 æg/day NSRL (oral)

European/International Regulations European Labeling in Accordance with EC Directives Hazard Symbols:

Т

Risk Phrases:

R 45 May cause cancer.

R 50/53 Very toxic to aquatic organisms, may cause long-term adverse effects in the aquatic environment.

Safety Phrases:

S 45 In case of accident or if you feel unwell, seek medical advice immediately (show the label where possible).

S 53 Avoid exposure - obtain special instructions before use.

S 60 This material and its container must be disposed of as hazardou

S 61 Avoid release to the environment. Refer to special instructions /safety data sheets.

WGK (Water Danger/Protection)

CAS# 218-01-9: No information available.

Canada - DSL/NDSL

CAS# 218-01-9 is listed on Canada's DSL List.

Canada - WHMIS

This product has a WHMIS classification of D2A.

This product has been classified in accordance with the hazard criteria of the Controlled Products Regulations and the MSDS contains all of the information required by those regulations.

Canadian Ingredient Disclosure List

CAS# 218-01-9 is listed on the Canadian Ingredient Disclosure List.

Section 16 - Additional Information

MSDS Creation Date: 6/30/1999 **Revision #5 Date:** 11/20/2008

The information above is believed to be accurate and represents the best information currently available to us. However, we make no warranty of merchantability or any other warranty, express or implied, with respect to such information, and we assume no liability resulting from its use. Users should make their own investigations to determine the suitability of the information for their particular purposes. In no event shall Fisher be liable for any claims, losses, or damages of any third party or for lost profits or any special, indirect, incidental, consequential or exemplary damages, howsoever arising, even if Fisher has been advised of the possibility of such damages.



MSDS: Magnesium WIRE AND RODS

REVISED 5-2018 SDS Number: 014- MAG

For Welding Consumables and Related Products

forms to the criteria of the Globally Harmonized System of Classification and Labeling of Chemicals (GHS),

OSHA Hazard Communication Standard 29CFR 1910.1200

Standard Must Be Consulted for Specific Requirements

SECTION I – IDENTIFICATION of Product and Company

Manufacturer/Supplier: Washington Alloy Company	Recommended use:	Restriction on use:	Telephone No: 704-598-1325	
Address: 7010-G Reames Rd, Charlotte, NC 28216	Welding, Filler Metal, Brazing	Not Known	Emergency No: 704-598-1325	
Trade Name of Magnesium:			Specification:	
AZ61A, AZ92A, AZ101A			AWS A5.19	

SECTION II – COMPOSITION / INFORMATION ON INGREDIENTS

GHS Hazard Classification: STOT SE 3 (H336, H335), (H372), Aquatic Acute 1 (H400)/Label Elements - Hazard symbol and Signal word =





GHS08



GHS09

GHS07

Danger Hazard statement and Precautionary statement =

Very toxic to aquatic life, Causes damage to organs through prolonged or repeated exposure, May cause drowsiness or dizziness, May cause respiratory irritation.; Wash thoroughly after handling. Do not eat, drink or smoke when using this product Do not breathe dust/fume/gas/mist/vapors/spray. Avoid breathing dust/fume/gas/mist/vapor/spray.. Use only outdoors or in a well-ventilated area. Avoid release to the environment. IF INHALED: Remove person to fresh air and keep comfortable for breathing. Call a POISON CENTER/doctor if you feel unwell. Get medical advice and attention if you feel unwell. Collect spillage. Store in a well-ventilated place; Keep container tightly closed. Store locked up. Dispose of contents/container in accordance with local/ regional/ national/ international regulations. Manganese and Manganese compounds above safe exposure limits can affect or cause irreversible damage to the central nervous system, including the brain: symptoms may result in impaired speech and movement, lack of energy, stiffness in legs, feet, toes, muscular weakness as well as psychological disturbances. Reports of bronchitis and lung fibrosis have also been noted.

Other Hazards which do not result in GHS classification and Overview: Electric shock can kill. Wear approved head, hand and body protection, which help to prevent injury from radiation, sparks and electrical shock. Welding arc and sparks can ignite combustibles or flammable materials. See ANSI Z-49.1. This would include wearing welder's gloves and a protective face shield and may include arm protectors, apron, hats, shoulder protection, as well as dark substantial clothing. Welders should be trained not to allow electrically live parts to contract the skin or wet clothing and gloves. The welders should insulate themselves from the work and ground. Arc Rays can injure eyes and burn skin. Read and understand the manufacturer's instructions and precautionary label on this product and your employer's safety practices. See Section XIII. As shipped these are odorless, solid rods that are nonflammable, non-explosive, non-reactive and non -hazardous with a metallic luster. Substance: Welding fumes and gases cannot be classified simply. The composition and quantity of these fumes and gases are dependent upon the metal being welded, the procedures followed, and the electrodes used. Fumes may affect eyes, skin, respiratory system as well as pancreas and liver.

Workers should be aware that the composition and quantity of fumes and gases to which they may be exposed, are influenced by: coatings which may be present on the metal being welded (such as paint, plating, or galvanizing), the number of welders in operation and the volume of the work area, the quality and amount of ventilation, the position of the welder's head with respect to the fume plume, as well as the presence of contaminants in the atmosphere (such as chlorinated hydrocarbon vapors from cleaning and degreasing procedure). When the electrode is consumed, the fumes and gas decomposition products generated are different in percent and form from the ingredients listed in Section III, The composition of these fumes and gases are the concerning matter and not the composition of the electrode itself. Decomposition products include those originating from the volatilization, reaction, or oxidation of the ingredients shown in Section III, plus those from the base metal, coating and the other factors noted above. Reasonable expected fume constituents of this product would include: Complex oxides or compounds of chromium, magnesium, manganese, silicon, copper, aluminum, zinc and may be present. (Other complex oxides may be present when using fluxes). Ingredients listed in Section III

Chemical Identity	CAS No.	EINECS#
Carbon dioxide	124-38-9	204-696-9
Carbon monoxide	630-8-0	211-128-3
Nitrogen dioxide	10102-44-0	-
Ozone	10028-15-6	233-069-2
Manganese (Mn)	7439-96-5	231-105-1

MSDS: Magnesium WIRE AND RODS REVISED 5-2018

SDS Number: 014- MAG

SECTION III – COMPOSITION / INFORMATION ON INGREDIENTS

*The term "HAZARDOUS MATERIALS" should be interpreted as a term required and defined in OSHA HAZARD COMMUNICATION STANDARD 29 CFR 1910.1200 however the use of this term does not necessarily imply the existence of any hazard.

Chemical Identity Ingredients	CAS No.	EINECS#	Composition percent in Weight (%)		
Chemical Identity Ingredients	CAS No.	EINECS#	AZ61A	AZ92A	AZ101A
Aluminum	7429-90-5	231-072-3	5.8-7.2	8.3-9.7	9.5-10.5
Zinc (Zn) Fume ⁽¹⁾	7440-66-6	231-175-3	0.40-1.5	1.7-2.3	0.75-1.25
Beryllium	7440-41-7	231-150-7	0.0002-0.0008		
Copper	7440-50-8	231-159-6	0.05		
Manganese (Mn) (limits as fume) (1)	7439-96-5	231-105-1	0.15-0.5		
Iron	7439-89-6	231-096-4	0.005		
Silicon (Si)	7440-21-3	231-130-8	0.05		
Magnesium (Mg)	7439-95-4	231-104-6	Balance		
Nickel (Ni)	7440-02-0	231-111-4	0.005		

Other elements or ingredients may be present but in quantities much less than 1%. (1) Subject to reporting requirements of Section 302, 304, 311, 312, and 313 of the Emergency Planning and Community Right-To-Know Act of 1986 and 40CFR 370 and 372; (Resp) = Respiratory/ Respiration: Welding and cutting of products that contain Chromium may produce hexavalent chromium and YOU should read and follow OSHA's final rules Fed Register #:71:10099-10385 dated 02-28-2006. Occupational Safety and Health Administration 29 CFR 1910.1000 Permissible Exposure Limit (PEL). American Conference of Governmental Industrial Hygienists (ACGIH) Threshold Limit Value (TLV[R]). *Ceiling Limit **Short Term Exposure Limit Single values are maximum

SECTION IV - FIRST AID MEASURES

Contact with skin, eyes, ingestion or injection should not be a source for exposure with proper protection.

Ingestion: Avoid contact with metal fume or powers which may lead to ingestion which may be harmful. Do not induce vomiting unless directed by medical personnel. Rinse mouth with water if conscious. Call a physician or poison control center immediately.

Inhalation: If breathing has stop or difficult move to fresh air and as needed perform artificial respiration. Call medical assistance or physician. **Skin Contact:** Remove any contaminated clothing, gloves or other personnel equipment and promptly wash/flush with mild soap and water. For reddish or blistered skin from thermal/arc radiation promptly wash/flush with water. Get medical assistance or physician help as needed.

Eye Contact: Arc radiation can injure eyes and cause an arc flash – if this occurs, move to dark room removing lenses as required and get rest and cover eyes with non-stick dressings (padded dressing) Removal of dust and fumes requires flushing with abundant amounts of clean water for at least 15 minutes. Get medical assistance or physician help as needed or if issues persist.

Most important symptoms/effects, acute and delayed:

Symptoms: Short-term (acute) overexposure to welding fumes may result in discomfort such as metal fume fever, dizziness, nausea, dryness or irritation of nose, throat, or eyes. Pre-existing respiratory issues may be aggregated. Long-term (chronic) over-exposure to welding fumes can lead to siderosis (iron deposits in lung) and is believed to affect pulmonary function. Manganese and Manganese compounds above safe exposure limits can affect or cause irreversible damage to the central nervous system, including the brain: symptoms may result in impaired speech and movement, lack of energy, stiffness in legs, feet, toes, muscular weakness as well as psychological disturbances. Reports of bronchitis and lung fibrosis have also been noted.

Hazards: Welding fumes and gases cannot be classified simply. Refer to Section II under Substance and Section VIII

SECTION V – FIRE-FIGHTING MEASURES

As shipped these are odorless, solid rods that are nonflammable, non-explosive, non-reactive and non —hazardous. Welding arcs and sparks can ignite combustibles or flammable materials Read and understand the manufacturer's instructions and precautionary label on this product and your employer's safety practices. Read and understand: American National Standard ANSI Z49.1 Safety in Welding, Cutting and Allied Processes, published by the AMERICAN WELDING SOCIETY, 550 N.W. LeJeune Road, Miami, Florida 33126; OSHA Safety and Health Standards are published by the U.S. Government Printing Office, 732 North Capitol Street NW, Washington, DC 20401. Also, National Fire Protection Association NFPA 51B, Standard for Fire Prevention During Welding, Cutting and other Hot Work; Also See NFPA 651

Suitable (and unsuitable) extinguishing media: As shipped these items will not burn however in the event use media recommended for the burning materials and fire situation and surroundings. No unsuitable media known at this time. Do not use water or halogenated on molten metals. **Specific hazards arising from the chemicals:** Welding arcs and sparks can ignite combustibles or flammable materials

Specific protective equipment and precautions for firefighters: Wear self-contained breathing apparatus and full protective clothing in case of fire or when fumes and vapors are present. Follow general fire-fighting precautions as in the workplace. Do not allow run off to enter drains or water sources.

MSDS: Magnesium WIRE AND RODS REVISED 5-2018

SDS Number: 014- MAG

SECTION VI – ACCIDENTAL RELEASE MEASURES

Personal Precautions, protective equipment and emergency procedures: With airborne dust and fumes, be sure to use adequate engineering ventilation controls and personal protection to prevent overexposure limits recommendations found in Section VIII.

Environment precautions: Control work practices to eliminate environmental release. These products are solid metal rods, with no spill or leak hazards as shipped. If product becomes molten dam up with sand type media until it cools back to a solid and reuse/recycle as scrap.

Methods and Materials for containment and cleaning up: Solid rods can be picked up and placed back in the original container. Clean up immediately while following all safety guidelines as well as using all personal protection safety listed in section VIII. Avoid generating dust and prevent materials from entering and drains, sewers or water sources. Disposal considerations found in Section XIII. When fumes and vapors are present follow general fire-fighting precautions as in the workplace and all applicable regulations

SECTION VII - HANDLING AND STORAGE

Precautions for safe handling: Handle with care wearing gloves and keep formation of airborne dust and fumes to a minimum. If needed use adequate engineering ventilation controls and personal protection to prevent overexposure limits recommendations found in Section VIII. Also read American National Standard ANSI Z49.1 Safety in Welding, Cutting and Allied Processes, published by the AMERICAN WELDING SOCIETY, 550 N.W. LeJeune Road, Miami, Florida 33126; OSHA Safety and Health Standards are published by the U.S. Government Printing Office, 732 North Capitol Street NW, Washington, DC 20401. Do not eat or drink while using these products and ensure proper ventilation is used. Wash hands after use. Conditions for safe storage, including any incompatibilities: All employees who handle these products should be trained to handle it safely. Open packages of these products/containers on a safe stable surface and must be properly labeled at all times. Store products in original closed packages, cool dry place, while avoiding extreme temperatures or incompatible items such as acids, strong bases, oxidizers and halogens. Always follow all regulations in accordance with local/regional/state/national guidelines.

SECTION VIII – EXPOSURE CONTOLS/PERSONAL PROTECTION

Control parameters

Elux on other inquedients	CAS No.	EINECS#	Exposure Limit (mg/m³)			
Flux or other ingredients	CAS No.	EINECS#	OSHA PEL	ACGIH TLV		
Iron (Fe) (limits as oxide fume)	7439-89-6	231-096-4	10	5 (Resp)		
Manganese (Mn) (limits as fume) (1)	7439-96-5	231-105-1	1, 3.0**, 5*	0.02 (Resp) 0.1***		
Silicon (Si)	7440-21-3	231-130-8	15 (dust) 5 (Resp)	WITHDRAWN		
Nickel (Ni) (1)	7440-02-0	231-111-4	1	1.5 (inhalable fraction)		
Copper (Cu) (A) (1)	7440-50-8	231-159-6	1 (dust) 0.1(fume)	1 (dust) 0.2 (fume)		
Magnesium (Mg)	7439-95-4	231-105-1	15 (total particulate)	10		
Zinc (Zn) Fume ⁽¹⁾	7440-66-6	231-175-3	5 mg/m3 5 mg/m3 (Resp) 15 mg/m3 (total dust)	2 (Resp)10**		
Beryllium	7440-41-7	239-981-7	0.002, 0.005 Ceiling, 0.025 for 30 minutes	0.00005***		
Aluminum (Al) (1) (2)	7429-90-5 231-072-3		15 (total dust) 5 (Resp)	10 (dust)1 (Resp)		

Other elements or ingredients may be present but in quantities much less than 1%. (1) Subject to reporting requirements of Section 302, 304, 311, 312, and 313 of the Emergency Planning and Community Right-To-Know Act of 1986 and 40CFR 370 and 372; (Resp.) = Respiratory/Respiration: Welding and cutting of products that contain Chromium may produce hexavalent chromium and YOU should read and follow OSHA's final rules Fed Register #:71:10099-10385 dated 02-28-2006. Occupational Safety and Health Administration 29 CFR 1910.1000 Permissible Exposure Limit (PEL). American Conference of Governmental Industrial Hygienists (ACGIH) Threshold Limit Value (TLV[R]). **Short Term Exposure Limit ***Inhalable fraction *Ceiling Limit ACGIH - American Conference of Governmental Industrial Hygienists, a professional association which establishes exposure limits used a guideline in control for health hazards but not an indication of safe and dangerous exposure limits TLV - Threshold Limit Value - an airborne concentration of a substance, which represents conditions under which it is generally believed that nearly all workers, may be repeatedly exposed without adverse effect. The duration must be considered, including the 8-hour & BEI - Biological Exposure Indices, represent the levels of determinants which are most likely to be observed in specimens collected from a healthy worker who has been exposed to chemicals to the same extent as a worker with inhalation exposure to the TLV. OSHA - U.S. Occupational Safety and Health Administration. PEL - Permissible Exposure Limit - this exposure value means the same as a TLV, except that it is limits guideline by OSHA. Eve Protection: Wear a helmet or face shield with a filter lens shade number 12-14 or darker for arc welding. Shield other workers by providing screens and flash goggles. Use face-shield with filter lens of appropriate shade number (per ANSI Z49.1-1988, "Safety in Welding and Cutting"). Protective Clothing: Wear approved head, hand and body protection, which help to prevent injury from radiation, sparks and electrical shock. See ANSI Z-49.1. This would include wearing welder's gloves and a protective face shield and may include arm protectors, apron, hats, shoulder protection, as well as dark substantial clothing. Welders should be trained not to allow electrically live parts to contract the skin or wet clothing and gloves. The welders should insulate themselves from the work and ground. Ventilation: Use plenty of ventilation and/or local exhaust at the arc, to keep the fumes and gases below the threshold limit value within the worker's breathing zone and the general work area. Welders should be advised to keep their head out of the fumes.

Respiratory Protection: Use respirable fume respirator or air supplied respirator when welding in a confined space or general work area where local exhaust and/or ventilation does not keep exposure below the threshold limit value.

HYGIENE/ WORK PRACTICES: With all chemicals/materials, avoid getting these products ON YOU or IN YOU. Wash hands after handling these products. Do not eat or drink while handling these products. Use ventilation and other engineering controls to minimize potential exposure to these products.

MSDS: Magnesium WIRE AND RODS REVISED 5-2018 SDS Number: 014- MAG

SECTION IX – PHYSICAL AND CHEMICAL PROPERTIES

SECTION X – STABILITY and REACTIVITY

Chemical stability: These products are considered stable as shipped and under normal conditions

Possibility of hazard reactions: No data and will not occur

Conditions to avoid: Avoid exposure to extreme temperatures, Incompatible materials

Incompatible materials: Incompatible items such as acids, oxidizers, halogens, Strong bases, mineral acids, and halogens.

Hazardous decomposition products: Read Substance in Section II. Welding and cutting of products that contain Chromium may produce hexavalent chromium and YOU should read and follow OSHA's final rules Fed Register #:71:10099-10385 dated 02-28-2006. Occupational Safety and Health Administration 29 CFR 1910.1000 Permissible Exposure Limit (PEL). The best method to determine the actual composition of generated fumes and gases is to take an air sample from inside the welder's helmet if worn or in breathing zone. For additional information, refer to the American Welding Society Publication, "Fumes and Gases in the Welding Environment".

SECTION XI- TOXICOLOGICAL INFORMATION

Oral/Dermal/inhalation: Acute oral toxicity; Iron: (Human-child); TDLo: 77 mg/kg. Oral (rat); LD50:30 gm/kg. Intraperitoneal (rabbit); LDLo: 20 mg/kg. Oral (guinea pig); LD50:20 gm/kg. Oral (rat); TDLo: 63 gm/kg/6W-C. Inhalation (rat); 250 mg/m3/6H/4W-I. Intratracheal (rat); TDLo: 450 mg/kg/15W-I. Silicon: Acute oral toxicity (LD50): 3160 mg/kg [Rat]. Manganese: Acute oral toxicity (LD50): 9000 mg/kg [Rat].; TCLo 2300 mg/m3 (inhalation human central nervous); Silicon: Acute oral toxicity (LD50): 3160 mg/kg [Rat].; Copper: Acute oral toxicity (TDLo): 12 mg/kg, gastrointestinal effects; Zinc: (TDLo): 124 mg//m3/50mins, pulmonary effects of skin; Skin corrosion or irritation / Serious eve damage or irritation / Respiratory or skin sensitization / Germ cell mutagenicity / Reproductive toxicity / Specific target organ toxicity - single exposure / Specific target organ toxicity - repeated exposure: Not classified Carcinogenicity: Overall Evaluation of welding fume and Nickel is listed by IARC as possibly carcinogenic to humans (Group 2B). National Toxicology Program (NTP) list Nickel with Reasonably Anticipated to be a Human Carcinogen; Nickel and compounds pose a respiratory cancer risk, and may give skin itch to dermatitis Arc Rays can injure eyes and burn skin. Skin cancer has been reported Information on the likely routes of exposures: Ingestion is not a likely route of exposure for this product or expected under normal use. If swallowed call physician immediately! Do not induce vomiting unless directed by medical personnel. Rinse mouth with water if person is conscious. Never give fluids or induce vomiting if person is unconscious, having convulsions, or not breathing. **Inhalation** of welding fumes and gases can be dangerous to your health. Skin/Eve Contact: Arc Rays can injure eyes and burn skin. Skin cancer has been reported. IARC- has classified welding fumes as a possible carcinogenic to humans (Group 2B) Symptoms related to physical, chemical and toxicological characteristics: Inhalation: Short-term(acute) overexposure to welding fumes may result in discomfort such as metal fume fever, dizziness, nausea, dryness or irritation of nose, throat, or eyes. Pre-existing respiratory issues may be aggregated. Long-term (chronic) overexposure to welding fumes can lead to siderosis (iron deposits in lung) and is believed to affect pulmonary function. Manganese and Manganese compounds above safe exposure limits can affect or cause irreversible damage to the central nervous system, including the brain: symptoms may result in impaired speech and movement, lack of energy, stiffness in legs, feet, toes, muscular weakness as well as psychological disturbances. Reports of bronchitis and lung fibrosis have also been noted. Delayed and immediate effects and also chronic effects from short and long-term exposure: There are no immediate health hazards associated with the wire or rod form of this product. Skin, respiratory, pancreas, and liver disorders may be aggravated by prolonged over-exposures to the dusts or fumes generated by these products. Pre-existing respiratory issues may be aggregated. Long-term (chronic) over-exposure to welding fumes can lead to siderosis (iron deposits in lung) and is believed to affect pulmonary function. Manganese and Manganese compounds above safe exposure limits can affect or cause irreversible damage to the central nervous system, including the brain: symptoms may result in impaired speech and movement, lack of energy, stiffness in legs, feet, toes, muscular weakness as well as psychological disturbances. Reports of bronchitis and lung fibrosis have also been noted. Treat symptoms and eliminate

Other information during use: Inhalation acute toxicity: Carbon dioxide LC Lo (Human, 5 min): 90000 ppm Carbon monoxide LC 50 (Rat, 4 h): 1,300 mg/l Nitrogen dioxide LC 50 (Rat, 4 h): 88 ppm

SECTION XII- TOXICOLOGICAL INFORMATION

Ecotoxicity: Iron = LC50 Channel catfish (Ictalurus punctatus) > 500 mg/l, 96 hours; Manganese = EC 50 (Water flea (Daphnia magna), 48 h): 40 mg/l; Nickel LC50 Fathead minnows (Pimephales promelas) 2.916 mg/l, 96 hours, EC50 Water flea (Daphnia obtusa) 1 mg/l, 48 hours; Aluminum (Al) LC 50 (Grass carp, white amur (Ctenopharyngodon idella) 96 h): 0.21-0.31 mg/l: Copper LC50 Fathead minnows (Pimephales promelas) 1.6 mg/l, 96 hours, EC50 Water flea (Daphnia obtusa) 0.102 mg/l, 48 hours; Specified substance(s): Nickel Zebra mussel (Dreissana polymorpha), Bioconcentration Factor (BCF): 5,000 – 10,000 (lotic) Biocencentration factor calculated using dry weight tissue concentration: Copper and/or copper alloys and compounds (as Cu) Blue-green algae (Anacystis nidulans), Bioconcentration Factor (BCF): 36.01 (Static); Persistence and Degradability / Bioaccumulative Potential / Mobility in Soil: No data

Other Adverse Effects: Possibly harmful to aquatic life. Do not allow material to be released to the environment without proper governmental permits. No further relevant information available.

SECTION XIII- DISPOSAL CONCIDERATIONS

Disposal Methods: Avoid or minimize generating waste. When possible collect scrap and by-products with proper id for recycling. Waste disposal must be in accordance with appropriate Federal, National, Provincial, State, and local regulations. These products, if unaltered by use, may be disposed of by treatment at a permitted facility or as advised by your local hazardous waste regulatory authority.

MSDS: Magnesium WIRE AND RODS REVISED 5-2018 SDS Number: 014- MAG

SECTION XIV-TRANSPORT INFORMATION

UN Number / UN Proper shipping name / Transport Hazard class (es)/ Packing group / Marine pollutant / Special Precautions: Not Regulated as Dangerous Good or Not Regulated, No international regulations

SECTION XV- REGULATORY INFORMATION

United States: TSCA INVENTORY STATUS: The components of these products are listed on the TSCA Inventory; CERCLA **REPORTABLE QUANTITY (RQ):** Beryllium, Nickel, Copper, Manganese, Zinc, Manganese = Reportable quantity: Included in the regulation but with no data values. See regulation (40 CFR 302.4). EPCRA/SARA Title III 313 Toxic Chemicals The following metallic components are listed as SARA 313 "Toxic Chemicals" and potential subject to annual SARA 313 reporting. See Section III for weight percent. Ingredient & Disclosure threshold: Aluminum, Chromium, Copper, Manganese, Vanadium, Zinc all @ 1.0% de minimis concentration: Hexavalent chromium compounds 0.1% de minimis concentration N090; Zinc oxide 1.0% de minimis concentration N982

Superfund Amendments and Reauthorization Act 1986 (SARA): As shipped: Immediate (Acute) In use: Immediate delayed (Delayed)

California Proposition 65: WARNING: This product may expose you to chemicals including [Cobalt (II) Oxide, Titanium dioxide (airborne, unbound particles of respirable size), Chromium (hexavalent compounds), Nickel, Lead and Lead Compounds, Carbon Black, Cadmium, Beryllium and Beryllium Compounds] which are known to the State of California to cause cancer, and [Chromium (hexavalent compounds). Nickel, Lead and Lead Compounds, Cadmium] which are known to the State of California to cause birth defects and/or other reproductive harm. For more information go to https://www.p65warnings.ca.gov/

Beryllium and Nickel, is on the California Proposition 65 lists. Hexavalent chromium compounds, Beryllium, Nickel, listed in the following-Carcinogens & Reproductive Toxic Listed Substance, Carcinogenic Substance 2/27/1987, Developmental Toxin 12/19/2008, Female Reproductive Toxin 12/19/2008, Male Reproductive Toxin 12/19/2008

US State Regulations list: See Section III for contents and weight percent

Alaska-Designated Toxic and Hazardous Substances: Aluminum Welding Fumes, Manganese,

California-Permissible Exposure Limits for Chemical Contaminants: Aluminum, Aluminum oxide, Beryllium, Nickel, Manganese, Silicon,

Magnesium, Magnesium Oxide, Copper, Iron, Iron oxide, Zinc and Zinc oxide

Florida-Substance List: Aluminum, Manganese,

Illinois-Toxic Substance List: Aluminum, Copper, Manganese, and Silicon.

Kansas-Section 302/313 List: Aluminum, Copper, and Manganese.

Massachusetts-Substance List: Aluminum, Aluminum oxide, Beryllium, Nickel, Copper, Magnesium, Magnesium Oxide, Manganese, Iron oxide, Silicon, Zinc, Zinc oxide

Michigan - Critical Materials Register: Copper.

Minnesota-List of Hazardous Substances: Aluminum Welding Fumes, Beryllium, Nickel, Copper, Manganese, and Silicon.

Missouri-Employer Information/Toxic Substance List: Aluminum, Copper, Manganese, Molybdenum, Silicon,

New Jersey-Right to Know Hazardous Substance List Aluminum, Aluminum oxide, Copper, Iron oxide, Magnesium, Magnesium Oxide,

Manganese, Silicon, Beryllium, Nickel, Zinc oxide

North Dakota-List of Hazardous Chemicals, Reportable Quantities: Copper.

Pennsylvania-Hazardous Substance List: Aluminum, Aluminum oxide, Copper, Iron oxide, Iron oxide, Magnesium, Manganese, Silicon, Welding Fume, Zinc oxide Beryllium, Nickel,

Rhode Island-Hazardous Substance List: Aluminum Welding Fumes, Manganese, Silicon, and Zirconium.

Texas-Hazardous Substance List: Manganese.

West Virginia-Hazardous Substance List: Manganese.

Wisconsin-Toxic and Hazardous Substances: Manganese,

SECTION XVI- OTHER INFORMATION


Approval Date:5-29-2018 NEW SDS Number: 014-MAG NFPA CODES: FIRE: 0 HEALTH: 1 REACTIVITY: 0

U.S. DOT = Material is not hazardous and is not considered as a dangerous item.

Washington Alloy Co. Believes that the information contained in this (SDS) Safety Data Sheet is accurate. However,

Washington Alloy Co. does not express or implies any warranty with respect to this information.

Download the most current SDS and product information @ www.weldingwire.com





SAFETY DATA SHEET

Creation Date 08-Nov-2010 Revision Date 16-Jan-2019 Revision Number 6

1. Identification

Product Name Fluoranthene

Cat No.: AC119170000; AC119170250; AC119171000; AC119175000

CAS-No 206-44-0

Synonyms Benzo[j,k]fluorene

Recommended Use Laboratory chemicals.

Uses advised against Food, drug, pesticide or biocidal product use

Details of the supplier of the safety data sheet

Company

Fisher Scientific Acros Organics
One Reagent Lane One Reagent Lane
Fair Lawn, NJ 07410 Fair Lawn, NJ 07410

Tel: (201) 796-7100

Emergency Telephone Number

For information **US** call: 001-800-ACROS-01 / **Europe** call: +32 14 57 52 11 Emergency Number **US**:001-201-796-7100 / **Europe**: +32 14 57 52 99 **CHEMTREC** Tel. No.**US**:001-800-424-9300 / **Europe**:001-703-527-3887

2. Hazard(s) identification

Classification

This chemical is considered hazardous by the 2012 OSHA Hazard Communication Standard (29 CFR 1910.1200)

Acute oral toxicity Category 4

Label Elements

Signal Word

Warning

Hazard Statements

Harmful if swallowed



Precautionary Statements

Prevention

Wash face, hands and any exposed skin thoroughly after handling

Do not eat, drink or smoke when using this product

Ingestion

IF SWALLOWED: Call a POISON CENTER or doctor/physician if you feel unwell

Rinse mouth **Disposal**

Dispose of contents/container to an approved waste disposal plant

Hazards not otherwise classified (HNOC)

Very toxic to aquatic life with long lasting effects

3. Composition/Information on Ingredients

Component	CAS-No	Weight %		
Fluoranthene	206-44-0	>95		

4. First-aid measures

General Advice If symptoms persist, call a physician.

Eye Contact Rinse immediately with plenty of water, also under the eyelids, for at least 15 minutes. Get

medical attention.

Skin Contact Wash off immediately with plenty of water for at least 15 minutes. If skin irritation persists,

call a physician.

Inhalation Move to fresh air. If not breathing, give artificial respiration. Get medical attention if

symptoms occur.

Ingestion Clean mouth with water and drink afterwards plenty of water. Get medical attention if

symptoms occur.

Most important symptoms and

effects

None reasonably foreseeable.

Notes to Physician Treat symptomatically

5. Fire-fighting measures

Suitable Extinguishing Media Use water spray, alcohol-resistant foam, dry chemical or carbon dioxide.

Unsuitable Extinguishing Media No information available

Flash Point Not applicable

Method - No information available

Autoignition Temperature

Explosion Limits

No information available

Upper No data available
Lower No data available
Sensitivity to Mechanical Impact No information available
Sensitivity to Static Discharge No information available

Specific Hazards Arising from the Chemical

Keep product and empty container away from heat and sources of ignition.

Hazardous Combustion Products

Revision Date 16-Jan-2019 **Fluoranthene**

Carbon monoxide (CO) Carbon dioxide (CO2)

Protective Equipment and Precautions for Firefighters

As in any fire, wear self-contained breathing apparatus pressure-demand, MSHA/NIOSH (approved or equivalent) and full protective gear.

NFPA

Health **Flammability** Instability Physical hazards 2 0 N/A 0

6. Accidental release measures

Personal Precautions Environmental Precautions Ensure adequate ventilation. Use personal protective equipment. Avoid dust formation.

Should not be released into the environment.

Methods for Containment and Clean Sweep up or vacuum up spillage and collect in suitable container for disposal. Keep in

suitable, closed containers for disposal.

7. Handling and storage

Ensure adequate ventilation. Wear personal protective equipment. Avoid dust formation. Do Handling

not get in eyes, on skin, or on clothing. Avoid ingestion and inhalation.

Storage Keep in a dry, cool and well-ventilated place. Keep container tightly closed.

8. Exposure controls / personal protection

Exposure Guidelines

This product does not contain any hazardous materials with occupational exposure

limitsestablished by the region specific regulatory bodies.

Engineering Measures Ensure adequate ventilation, especially in confined areas. Ensure that eyewash stations

and safety showers are close to the workstation location.

Personal Protective Equipment

Eye/face Protection Wear appropriate protective eveglasses or chemical safety goggles as described by

OSHA's eve and face protection regulations in 29 CFR 1910.133 or European Standard

EN166.

Long sleeved clothing. Skin and body protection

Respiratory Protection Follow the OSHA respirator regulations found in 29 CFR 1910.134 or European Standard

> EN 149. Use a NIOSH/MSHA or European Standard EN 149 approved respirator if exposure limits are exceeded or if irritation or other symptoms are experienced.

Hygiene Measures Handle in accordance with good industrial hygiene and safety practice.

9. Physical and chemical properties

Physical State Powder Solid **Appearance** Light green Odorless Odor

Odor Threshold No information available

Not applicable pН

Melting Point/Range 109 - 111 °C / 228.2 - 231.8 °F

Boiling Point/Range 384 °C / 723.2 °F Flash Point Not applicable

Evaporation Rate No information available Flammability (solid, gas) No information available

Flammability or explosive limits

UpperNo data availableLowerNo data availableVapor PressureNo information availableVapor DensityNo information availableSpecific GravityNo information available

Solubility insoluble

Partition coefficient; n-octanol/water No data available

Autoignition TemperatureNo information availableDecomposition TemperatureNo information availableViscosityNo information available

Molecular FormulaC16 H10Molecular Weight202.25

10. Stability and reactivity

Reactive Hazard None known, based on information available

Stability Stable under normal conditions.

Conditions to Avoid Incompatible products.

Incompatible Materials Strong oxidizing agents

Hazardous Decomposition Products Carbon monoxide (CO), Carbon dioxide (CO2)

Hazardous Polymerization Hazardous polymerization does not occur.

Hazardous ReactionsNone under normal processing.

11. Toxicological information

Acute Toxicity

Product InformationNo acute toxicity information is available for this product

Component Information

Component	LD50 Oral	LD50 Dermal	LC50 Inhalation
Fluoranthene	LD50 = 2 g/kg (Rat)	LD50 = 3180 mg/kg (Rabbit)	Not listed

Toxicologically Synergistic No information available

Products

Teratogenicity

Delayed and immediate effects as well as chronic effects from short and long-term exposure

No information available.

Irritation No information available

Sensitization No information available

Carcinogenicity The table below indicates whether each agency has listed any ingredient as a carcinogen.

Component	CAS-No	IARC NTP		ACGIH	OSHA	Mexico	
Fluoranthene	206-44-0	Not listed					

Mutagenic Effects No information available

Reproductive Effects

No information available.

Developmental Effects

No information available.

STOT - single exposureSTOT - repeated exposure
None known

Aspiration hazard No information available

Symptoms / effects,both acute and No information available

delayed

Endocrine Disruptor Information No information available

Other Adverse Effects The toxicological properties have not been fully investigated. See actual entry in RTECS for

complete information.

12. Ecological information

Ecotoxicity

Very toxic to aquatic organisms, may cause long-term adverse effects in the aquatic environment.

	Component	Freshwater Algae	Freshwater Fish	Microtox	Water Flea
	Fluoranthene	Not listed	Oncorhynchus mykiss:	Not listed	EC50: 0.78 mg/L 20h
1			LC50=0.0077 mg/L 96h		

Persistence and Degradability No information available

Bioaccumulation/ Accumulation No information available.

Mobility .

Component	log Pow
Fluoranthene	5.1

13. Disposal considerations

Waste Disposal Methods

Chemical waste generators must determine whether a discarded chemical is classified as a hazardous waste. Chemical waste generators must also consult local, regional, and national hazardous waste regulations to ensure complete and accurate classification.

Component	RCRA - U Series Wastes	RCRA - P Series Wastes		
Fluoranthene - 206-44-0	U120	-		

14. Transport information

DOT

UN-No UN3077

Proper Shipping Name ENVIRONMENTALLY HAZARDOUS SUBSTANCE, SOLID, N.O.S.

Proper technical name Fluoranthene

Hazard Class 9
Packing Group III

_ TDG

UN-No UN3077

Proper Shipping Name ENVIRONMENTALLY HAZARDOUS SUBSTANCE, SOLID, N.O.S.

Hazard Class 9
Packing Group III

<u>IATA</u>

UN-No UN3077

Proper Shipping Name ENVIRONMENTALLY HAZARDOUS SUBSTANCE, SOLID, N.O.S.

Hazard Class 9
Packing Group III

IMDG/IMO

UN-No UN3077

Proper Shipping Name ENVIRONMENTALLY HAZARDOUS SUBSTANCE, SOLID, N.O.S.

Hazard Class 9
Packing Group III

15. Regulatory information

All of the components in the product are on the following Inventory lists: The product is classified and labeled according to EC directives or corresponding national laws The product is classified and labeled in accordance with Directive 1999/45/EC Europe China Canada TSCA Japan X = listed Australia U.S.A. (TSCA) Canada (DSL/NDSL) Europe (EINECS/ELINCS/NLP) Australia (AICS) Korea (ECL) China (IECSC) Japan (ENCS) Philippines (PICCS) Complete Regulatory Information contained in following SDS's

International Inventories

Component	TSCA	DSL	NDSL	EINECS	ELINCS	NLP	PICCS	ENCS	AICS	IECSC	KECL
Fluoranthene	Х	-	Χ	205-912-4	-		-	Χ	Χ	Х	-

Legend:

- X Listed
- E Indicates a substance that is the subject of a Section 5(e) Consent order under TSCA.
- F Indicates a substance that is the subject of a Section 5(f) Rule under TSCA.
- N Indicates a polymeric substance containing no free-radical initiator in its inventory name but is considered to cover the designated polymer made with any free-radical initiator regardless of the amount used.
- P Indicates a commenced PMN substance
- R Indicates a substance that is the subject of a Section 6 risk management rule under TSCA.
- S Indicates a substance that is identified in a proposed or final Significant New Use Rule
- T Indicates a substance that is the subject of a Section 4 test rule under TSCA.
- XU Indicates a substance exempt from reporting under the Inventory Update Rule, i.e. Partial Updating of the TSCA Inventory Data Base Production and Site Reports (40 CFR 710(B).
- Y1 Indicates an exempt polymer that has a number-average molecular weight of 1,000 or greater.
- Y2 Indicates an exempt polymer that is a polyester and is made only from reactants included in a specified list of low concern reactants that comprises one of the eligibility criteria for the exemption rule.

U.S. Federal Regulations

TSCA 12(b)

Not applicable

SARA 313

Component	CAS-No	Weight %	SARA 313 - Threshold Values %
Fluoranthene	206-44-0	>95	1.0 0.1

SARA 311/312 Hazard Categories

See section 2 for more information

CWA (Clean Water Act)

orrat (orean trate, and,				
Component	CWA - Hazardous Substances	CWA - Reportable Quantities	CWA - Toxic Pollutants	CWA - Priority Pollutants
Fluoranthene	-	-	X	X

Clean Air Act

Not applicable

OSHA Occupational Safety and Health Administration

Not applicable

CERCLA

This material, as supplied, contains one or more substances regulated as a hazardous substance under the Comprehensive Environmental Response Compensation and Liability Act (CERCLA) (40 CFR 302)

Component	Hazardous Substances RQs	CERCLA EHS RQs
Fluoranthene	100 lb	-

California Proposition 65

This product does not contain any Proposition 65 chemicals

U.S. State Right-to-Know

Regulations

Component	Massachusetts	New Jersey	Pennsylvania	Illinois	Rhode Island
Fluoranthene	X	Х	X	=	-

U.S. Department of Transportation

Reportable Quantity (RQ): N
DOT Marine Pollutant N
DOT Severe Marine Pollutant N

U.S. Department of Homeland Security

This product does not contain any DHS chemicals.

Other International Regulations

Mexico - Grade No information available

16. Other information	
-----------------------	--

Prepared By Regulatory Affairs

Thermo Fisher Scientific

Email: EMSDS.RA@thermofisher.com

 Creation Date
 08-Nov-2010

 Revision Date
 16-Jan-2019

 Print Date
 16-Jan-2019

Revision Summary This document has been updated to comply with the US OSHA HazCom 2012 Standard

replacing the current legislation under 29 CFR 1910.1200 to align with the Globally

Harmonized System of Classification and Labeling of Chemicals (GHS).

Disclaimer

The information provided in this Safety Data Sheet is correct to the best of our knowledge, information and belief at the date of its publication. The information given is designed only as a guidance for safe handling, use, processing, storage, transportation, disposal and release and is not to be considered a warranty or quality specification. The information relates only to the specific material designated and may not be valid for such material used in combination with any other materials or in any process, unless specified in the text

End of SDS

Material Safety Data Sheet Phenanthrene, 98+%

ACC# 96981

Section 1 - Chemical Product and Company Identification

MSDS Name: Phenanthrene, 98+%

Catalog Numbers: AC130090000, AC130090050, AC130090500, AC130091000, AC130095000

Synonyms:

Company Identification:

Acros Organics N.V. One Reagent Lane Fair Lawn, NJ 07410

For information in North America, call: 800-ACROS-01 For emergencies in the US, call CHEMTREC: 800-424-9300

Section 2 - Composition, Information on Ingredients

CAS#	Chemical Name	Percent	EINECS/ELINCS
85-01-8	Phenanthrene	>98.0	201-581-5

Section 3 - Hazards Identification

EMERGENCY OVERVIEW

Appearance: brown.

Warning! Harmful if swallowed. May cause allergic skin reaction. May cause eye, skin, and respiratory tract irritation. Cancer suspect agent.

Target Organs: Skin.

Potential Health Effects

Eye: May cause eye irritation.

Skin: May cause skin irritation. May be harmful if absorbed through the skin. May cause an allergic reaction

in certain individuals.

Ingestion: Harmful if swallowed. May cause irritation of the digestive tract.

Inhalation: May be harmful if inhaled. Inhalation of dust may cause respiratory tract irritation.

Chronic: Limited evidence of a carcinogenic effect.

Section 4 - First Aid Measures

Eyes: Immediately flush eyes with plenty of water for at least 15 minutes, occasionally lifting the upper and lower eyelids. Get medical aid imme diately.

Skin: Get medical aid. Flush skin with plenty of water for at least 15 minutes while removing contaminated clothing and shoes.

Ingestion: If victim is conscious and alert, give 2-4 cupfuls of milk or water. Never give anything by mouth to an unconscious person. Get medical aid immediately.

Inhalation: Remove from exposure and move to fresh air immediately. If not breathing, give artificial respiration. If breathing is difficult, give oxygen. Get medical aid.

Notes to Physician: Treat symptomatically and supportively.

Section 5 - Fire Fighting Measures

General Information: As in any fire, wear a self-contained breathing apparatus in pressure-demand, MSHA/NIOSH (approved or equivalent), and full protective gear. Dusts at sufficient concentrations can form explosive mixtures with air. During a fire, irritating and highly toxic gases may be generated by thermal decomposition or combustion.

Extinguishing Media: Use water spray or dry chemical.

Flash Point: Not available.

Autoignition Temperature: Not available. **Explosion Limits, Lower:** Not available.

Upper: Not available.

NFPA Rating: (estimated) Health: 2; Flammability: 1; Instability: 0

Section 6 - Accidental Release Measures

General Information: Use proper personal protective equipment as indicated in Section 8.

Spills/Leaks: Sweep up, then place into a suitable container for disposal. Avoid generating dusty conditions. Provide ventilation. Do not let this chemical enter the environment.

Section 7 - Handling and Storage

Handling: Wash thoroughly after handling. Remove contaminated clothing and wash before reuse. Minimize dust generation and accumulation. Avoid contact with eyes, skin, and clothing. Keep container tightly closed. Avoid ingestion and inhalation.

Storage: Store in a tightly closed container. Store in a cool, dry, well-ventilated area away from incompatible substances.

Section 8 - Exposure Controls, Personal Protection

Engineering Controls: Facilities storing or utilizing this material should be equipped with an eyewash facility and a safety shower. Use adequate ventilation to keep airborne concentrations low.

Exposure Limits

Chemical Name	ACGIH	NIOSH	OSHA - Final PELs
Phenanthrene	0.2 mg/m3 TWA (as benzene soluble aerosol) (listed under Coal tar pitches).	0.1 mg/m3 TWA (cyclohexane-extractable fraction) (listed under Coal tar pitches).80 mg/m3 IDLH (listed under Coal tar pitches).	0.2 mg/m3 TWA (benzene soluble fraction) (listed under Coal tar pitches).

OSHA Vacated PELs: Phenanthrene: No OSHA Vacated PELs are listed for this chemical.

Personal Protective Equipment

Eyes: Wear appropriate protective eyeglasses or chemical safety goggles as described by OSHA's eye and face protection regulations in 29 CFR 1910.133 or European Standard EN166.

Skin: Wear appropriate protective gloves to prevent skin exposure.

Clothing: Wear appropriate protective clothing to prevent skin exposure.

Respirators: Follow the OSHA respirator regulations found in 29 CFR 1910.134 or European Standard EN 149. Use a NIOSH/MSHA or European Standard EN 149 approved respirator if exposure limits are exceeded or if irritation or other symptoms are experienced.

Section 9 - Physical and Chemical Properties

Physical State: Solid Appearance: brown Odor: None reported pH: Not available.

Vapor Pressure: 1 mm Hg @116c Vapor Density: Not available. Evaporation Rate:Not available.

Viscosity: Not available. **Boiling Point:** 340 deg C

Freezing/Melting Point:101 deg C

Decomposition Temperature: Not available.

Solubility: insoluble

Specific Gravity/Density: 1.0630g/cm3

Molecular Formula:C14H10 Molecular Weight:178.23

Section 10 - Stability and Reactivity

Chemical Stability: Stable under normal temperatures and pressures.

Conditions to Avoid: Incompatible materials, dust generation, strong oxidants.

Incompatibilities with Other Materials: Strong oxidizing agents.

Hazardous Decomposition Products: Carbon monoxide, carbon dioxide.

Hazardous Polymerization: Has not been reported.

Section 11 - Toxicological Information

RTECS#:

CAS# 85-01-8: SF7175000

LD50/LC50: CAS# 85-01-8:

> Oral, mouse: LD50 = 700 mg/kg; Oral, rat: LD50 = 1.8 gm/kg;

Carcinogenicity:

CAS# 85-01-8:

- ACGIH: A1 Confirmed Human Carcinogen (listed as 'Coal tar pitches').
- California: Not listed.
- NTP: Known carcinogen (listed as Coal tar pitches).
- IARC: Group 1 carcinogen (listed as Coal tar pitches).

Epidemiology: No information found **Teratogenicity:** No information found

Reproductive Effects: No information found

Mutagenicity: No information found **Neurotoxicity:** No information found

Other Studies:

Section 12 - Ecological Information

No information available.

Section 13 - Disposal Considerations

Chemical waste generators must determine whether a discarded chemical is classified as a hazardous waste. US EPA guidelines for the classification determination are listed in 40 CFR Parts 261.3. Additionally, waste generators must consult state and local hazardous waste regulations to ensure complete and accurate classification.

RCRA P-Series: None listed. RCRA U-Series: None listed.

Section 14 - Transport Information

	US DOT	Canada TDG
Shipping Name:	Not regulated as a hazardous material	No information available.
Hazard Class:		
UN Number:		
Packing Group:		

Section 15 - Regulatory Information

US FEDERAL

TSCA

CAS# 85-01-8 is listed on the TSCA inventory.

Health & Safety Reporting List

None of the chemicals are on the Health & Safety Reporting List.

Chemical Test Rules

None of the chemicals in this product are under a Chemical Test Rule.

Section 12b

None of the chemicals are listed under TSCA Section 12b.

TSCA Significant New Use Rule

None of the chemicals in this material have a SNUR under TSCA.

CERCLA Hazardous Substances and corresponding RQs

CAS# 85-01-8: 5000 lb final RQ; 2270 kg final RQ

SARA Section 302 Extremely Hazardous Substances

None of the chemicals in this product have a TPO.

SARA Codes

CAS # 85-01-8: immediate.

Section 313

This material contains Phenanthrene (CAS# 85-01-8, >98.0%), which is subject to the reporting requirements of Section 313 of SARA Title III and 40 CFR Part 373.

Clean Air Act:

This material does not contain any hazardous air pollutants.

This material does not contain any Class 1 Ozone depletors.

This material does not contain any Class 2 Ozone depletors.

Clean Water Act:

None of the chemicals in this product are listed as Hazardous Substances under the CWA. CAS# 85-01-8 is listed as a Priority Pollutant under the Clean Water Act.

None of the chemicals in this product are listed as Toxic Pollutants under the CWA.

OSHA:

None of the chemicals in this product are considered highly hazardous by OSHA.

STATE

CAS# 85-01-8 can be found on the following state right to know lists: California, New Jersey, Pennsylvania, Minnesota, (listed as Coal tar pitches), Massachusetts.

California Prop 65

California No Significant Risk Level: None of the chemicals in this product are listed.

European/International Regulations European Labeling in Accordance with EC Directives Hazard Symbols:

XN N

Risk Phrases:

R 22 Harmful if swallowed.

R 40 Limited evidence of a carcinogenic effect.

R 50/53 Very toxic to aquatic organisms, may cause long-term

adverse effects in the aquatic environment.

Safety Phrases:

S 29 Do not empty into drains.

S 36/37 Wear suitable protective clothing and gloves.

S 61 Avoid release to the environment. Refer to special instructions /safety data sheets.

WGK (Water Danger/Protection)

CAS# 85-01-8: No information available.

Canada - DSL/NDSL

CAS# 85-01-8 is listed on Canada's DSL List.

Canada - WHMIS

This product has a WHMIS classification of D2B.

This product has been classified in accordance with the hazard criteria of the Controlled Products Regulations and the MSDS contains all of the information required by those regulations.

Canadian Ingredient Disclosure List

CAS# 85-01-8 is listed on the Canadian Ingredient Disclosure List.

Section 16 - Additional Information

MSDS Creation Date: 7/14/1998 **Revision #5 Date:** 5/05/2009

The information above is believed to be accurate and represents the best information currently available to us. However, we make no warranty of merchantability or any other warranty, express or implied, with respect to such information, and we assume no liability resulting from its use. Users should make their own investigations to determine the suitability of the information for their particular purposes. In no event shall Fisher be liable for any claims, losses, or damages of any third party or for lost profits or any special, indirect, incidental, consequential or exemplary damages, howsoever arising, even if Fisher has been advised of the possibility of such damages.

Sources of Exposure

Toxicokinetics and Normal Human Levels

Biomarkers/Environmental

General Populations

- The most likely source of exposure is ingestion of contaminated food and drinking water. Exposure can also occur via inadvertent ingestion of contaminated soil/dust or lead-based paint.
- Lead can leach into drinking water from lead-soldered joints or leaded pipes in water distribution systems or individual houses. Lead may also enter foods if they are put into improperly glazed pottery or ceramic dishes.
- Some non-Western folk remedies may contain substantial amounts of lead.
 Some types of hair dyes and cosmetics may contain lead compounds.
- Other potential sources of exposure are hobbies that use lead: casting ammunition and m fishing weights; soldering with lead solder; making stained glass; using firing ranges. Leaded gasoline is still used in some race cars, airplanes, and off-road vehicles.

Occupational Populations

Potentially high levels of lead may occur in the following industries: lead smelting and refining industries, battery manufacturing plants, steel welding or cutting operations, construction, rubber products and plastics industries, printing industries, firing ranges, radiator repair shops and other industries requiring flame soldering of lead solder.

Toxicokinetics

- Approximately 95% of deposited inorganic lead that is inhaled is absorbed.
- The extent and rate of gastrointestinal absorption of inorganic lead are influenced by the physiological state of the exposed individual and the species of the lead compound.
- Gastrointestinal absorption of lead is higher in children (40–50%) than in adults (3–10%). The presence of food in the gastrointestinal tract decreases absorption.
- Absorption of lead from soil is less than that of dissolved lead, but is similarly depressed by meals (26% fasted; 2.5% when ingested with a meal).
- In adults, about 94% of the total amount of lead in the body is contained in the bones and teeth versus about 73% in children.
- The elimination half-lives for inorganic lead in blood and bone are approximately 30 days and 27 years, respectively.
- Independent of the route of exposure, absorbed lead is excreted primarily in urine and feces.

Normal Human Levels

- Lead levels in blood (geometric mean, 1999-2002):
 - $1.9 \mu g/dL$ for children 1-5 years $1.5 \mu g/dL$ for adults 20-59 years
- Lead levels in urine (geometric mean, 2001-2002):

0.677 µg/L for ≥6 years of age

Biomarkers

- Analysis of lead in whole blood is the most common and accurate method of assessing lead exposure. Erythrocyte protoporphyrin (EP) tests can also be used, but are not as sensitive at low blood lead levels (<20 μg/dL). Lead in blood reflects recent exposure.
- Bone lead measurements are an indicator of cumulative exposure.
- Measurements of urinary lead levels and hair have been used to assess lead exposure; however, they are not as reliable.

Environmental Levels

Air

The concentration of lead in air samples (2002) is $< 0.05 \mu g/m^3$.

Sediment and Soil

The natural lead content of soil typically ranges from <10 to 30 μg/g. However, lead levels in the top layers of soil vary widely due to deposition and accumulation of atmospheric particulates from anthropogenic sources.

Water

Levels of lead in surface water and groundwater in the U.S. range between 5 and 30 μg/L.

Reference

Agency for Toxic Substances and Disease Registry (ATSDR). 2007. Toxicological Profile for Lead. Atlanta, GA: U.S. Department of Health and Human Services, Public Health Services.

ToxGuideTM

for

Lead

CAS# 7439-92-1

U.S. Department of Health and Human Services Public Health Service Agency for Toxic Substances and Disease Registry

Contact Information:

Division of Toxicology and Environmental Medicine Applied Toxicology Branch

1600 Clifton Road NE, F-32 Atlanta, GA 30333 1-800-CDC-INFO 1-800-232-4636

www.atsdr.cdc.gov/toxpro2.htm



Chemical and Physical Information

Routes of Exposure

Relevance to Public Health (Health Effects)

Lead is a metal

- Lead is a naturally-occurring bluish-gray metal that is rarely found in its elemental form, but occurs in the Earth's crust primarily as the mineral galena (PbS), and to a lesser extent as anglesite (PbSO₄) and cerussite (PbCO₃).
- Lead is not a particularly abundant element, but its ore deposits are readily accessible and widely distributed throughout the world. Its properties, such as corrosion resistance, density, and low melting point, make it a familiar metal in pipes, solder, weights, and storage batteries.
- Natural lead is a mixture of four stable isotopes, ²⁰⁸Pb (51–53%), ²⁰⁶Pb (23.5–27%), ²⁰⁷Pb (20.5–23%), and ²⁰⁴Pb (1.35–1.5%). Lead isotopes are the stable decay product of three naturally radioactive elements: ²⁰⁵Pb from uranium, ²⁰⁷Pb from actinium, and ²⁰⁸Pb from thorium.

 Inhalation – Primary route for occupational exposure. Larger particles (>2.5 μm) that are deposited in the ciliated airways (nasopharyngeal and tracheobronchial regions) can be transferred by mucociliary transport into the esophagus and swallowed.

- Oral Primary route of exposure for the general population.
- Dermal Studies in animals have shown that organic lead is well absorbed through the skin.

Lead in the Environment

- Lead is dispersed throughout the environment primarily as the result of anthropogenic activities. In the air, lead is in the form of particles and is removed by rain or gravitational settling.
- The fate of lead in soil is affected by the adsorption at mineral interfaces, which are dependent upon physical and chemical characteristics of the soil (e.g., pH, soil type, particle size, organic matter content).
- Sources of lead in dust and soil can include lead from weathering and chipping of lead-based paint from buildings, bridges, and other structures.
- The solubility of lead compounds in water is a function of pH, hardness, salinity, and the presence of humic material. Solubility is highest in soft, acidic water.

Health effects are determined by the dose (how much), the duration (how long), and the route of exposure.

Minimal Risk Levels (MRLs)

- MRLs were not derived for lead because a clear threshold for some of the more sensitive effects in humans has not been identified.
- In lieu of MRLs, ATSDR has developed a framework to guide decisions at lead sites. This approach utilizes site-specific exposure data to estimate internal doses as measured by blood lead levels (PbBs) (see Appendix D in the Toxicological Profile).

Health Effects

Hematological

- Decreased activity of several heme biosynthesis enzymes at PbB <10 μg/dL.
 Gastrointestinal
- Colic in children PbB 60–100 μg/dL. Cardiorascular
- Elevated blood pressure PbB<10 μg/dL.

Renal

Decreased glomerular filtration rate at mean PbB <20 μg/dL.

Neurological

- Encephalopathy PbB100–120 μg/dL (adults) 70–100 μg/dL (children).
- Peripheral neuropathy PbB40 μg/dL.
- Neurobehavioral and neuropsychological effects in adults – PbB40–80 μg/dL.
- Cognitive and neurobehavioral effects in children at PbB <10 μg/dL.

Reproductive

■ Reduced fertility – PbB>40 µg/dL.

Children's Health

- Children are more vulnerable to the effects of lead than adults.
- The most common source of lead exposure for children is lead-based paint.
- Lead exposures during infancy or childhood may result in anemia, neurological impairment, renal alterations, colic, and impaired metabolism of vitamin D.
- Lead exposures either *in utero*, during infancy, or during childhood may result in delays or impairment of neurological development, neurobehavioral deficits including IQ deficits, low birth weight, and low gestational age, growth retardation, and delayed sexual maturation in girls.
- Ensuring a diet that is nutritionally adequate in calcium and iron may decrease the absorbed dose of lead.

Mercury - ToxFAQs™

CAS # 7439-97-6

This fact sheet answers the most frequently asked health questions (FAQs) about mercury. For more information, call the CDC Information Center at 1-800-232-4636. This fact sheet is one in a series of summaries about hazardous substances and their health effects. It's important you understand this information because this substance may harm you. The effects of exposure to any hazardous substance depend on the dose, the duration, how you are exposed, personal traits and habits, and whether other chemicals are present.

HIGHLIGHTS: Exposure to mercury occurs from breathing contaminated air, ingesting contaminated water and food, and having dental and medical treatments. Mercury, at high levels, may damage the brain, kidneys, and developing fetus. This chemical has been found in at least 714 of 1,467 National Priorities List (NPL) sites identified by the Environmental Protection Agency (EPA).

What is mercury?

Mercury is a naturally occurring metal which has several forms. The metallic mercury is a shiny, silver-white, odorless liquid. If heated, it is a colorless, odorless gas.

Mercury combines with other elements, such as chlorine, sulfur, or oxygen, to form inorganic mercury compounds or "salts," which are usually white powders or crystals. Mercury also combines with carbon to make organic mercury compounds. The most common one, methylmercury, is produced mainly by microscopic organisms in the water and soil. More mercury in the environment can increase the amounts of methylmercury that these small organisms make.

Metallic mercury is used to produce chlorine gas and caustic soda, and is also used in thermometers, some dental fillings, and batteries. Mercury salts are sometimes used in skin lightening creams and as antiseptic creams and ointments.

What happens to mercury when it enters the environment?

- Inorganic mercury (metallic mercury and inorganic mercury compounds) enters the air from mining ore deposits, burning coal and waste, and from manufacturing plants.
- It enters the water or soil from natural deposits, disposal of wastes, and volcanic activity.
- Methylmercury may be formed in water and soil by small organisms called bacteria.

Methylmercury builds up in the tissues of fish.
 Larger and older fish tend to have the highest levels of mercury.

How might I be exposed to mercury?

- Eating fish or shellfish contaminated with methylmercury.
- Breathing vapors in air from spills, incinerators, and industries that burn mercury-containing fossil fuels.
- Release of mercury from dental work and medical treatments.
- Breathing contaminated workplace air or skin contact during use in the workplace.
- Practicing rituals that include mercury.

How can mercury affect my health?

The nervous system is very sensitive to all forms of mercury. Methylmercury and metallic mercury vapors are more harmful than other forms, because more mercury in these forms reaches the brain. Exposure to high levels of metallic, inorganic, or organic mercury can permanently damage the brain, kidneys, and developing fetus. Effects on brain functioning may result in irritability, shyness, tremors, changes in vision or hearing, and memory problems.

Short-term exposure to high levels of metallic mercury vapors may cause effects including lung damage, nausea, vomiting, diarrhea, increases in blood pressure or heart rate, skin rashes, and eye irritation.



Mercury

CAS # 7439-97-6

How likely is mercury to cause cancer?

There are inadequate human cancer data available for all forms of mercury. Mercuric chloride has caused increases in several types of tumors in rats and mice, and methylmercury has caused kidney tumors in male mice. The EPA has determined that mercuric chloride and methylmercury are possible human carcinogens.

How can mercury affect children?

Very young children are more sensitive to mercury than adults. Mercury in the mother's body passes to the fetus and may accumulate there, possibly causing damage to the developing nervous system. It can also pass to a nursing infant through breast milk. However, the benefits of breast feeding may be greater than the possible adverse effects of mercury in breast milk.

Mercury's harmful effects that may affect the fetus include brain damage, mental retardation, incoordination, blindness, seizures, and inability to speak. Children poisoned by mercury may develop problems of their nervous and digestive systems, and kidney damage.

How can families reduce the risk of exposure to mercury?

Carefully handle and dispose of products that contain mercury, such as thermometers or fluorescent light bulbs. Do not vacuum up spilled mercury, because it will vaporize and increase exposure. If a large amount of mercury has been spilled, contact your health department. Teach children not to play with shiny, silver liquids.

Properly dispose of older medicines that contain mercury. Keep all mercury-containing medicines away from children. Pregnant women and children should keep away from rooms where liquid mercury has been used.

Learn about wildlife and fish advisories in your area from your public health or natural resources department.

Is there a medical test to determine whether I've been exposed to mercury?

Tests are available to measure mercury levels in the body. Blood or urine samples are used to test for exposure to metallic mercury and to inorganic forms of mercury. Mercury in whole blood or in scalp hair is measured to determine exposure to methylmercury. Your doctor can take samples and send them to a testing laboratory.

Has the federal government made recommendations to protect human health?

The EPA has set a limit of 2 parts of mercury per billion parts of drinking water (2 ppb).

The Food and Drug Administration (FDA) has set a maximum permissible level of 1 part of methylmercury in a million parts of seafood (1 ppm).

The Occupational Safety and Health Administration (OSHA) has set limits of 0.1 milligram of organic mercury per cubic meter of workplace air (0.1 mg/m³) and 0.05 mg/m³ of metallic mercury vapor for 8-hour shifts and 40-hour work weeks.

References

Agency for Toxic Substances and Disease Registry (ATSDR). 1999. Toxicological profile for mercury. Atlanta, GA: U.S. Department of Health and Human Services, Public Health Service.

Where can I get more information?

For more information, contact the Agency for Toxic Substances and Disease Registry, Division of Toxicology and Human Health Sciences, 1600 Clifton Road NE, Mailstop F-57, Atlanta, GA 30329-4027.

Phone: 1-800-232-4636.

ToxFAQs™ Internet address via WWW is http://www.atsdr.cdc.gov/toxfaqs/index.asp.

ATSDR can tell you where to find occupational and environmental health clinics. Their specialists can recognize, evaluate, and treat illnesses resulting from exposure to hazardous substances. You can also contact your community or state health or environmental quality department if you have any more questions or concerns.

April 1999 Page 2 of 2

Arsenic - ToxFAQs™

CAS # 7440-38-2

This fact sheet answers the most frequently asked health questions (FAQs) about arsenic. For more information, call the CDC Information Center at 1-800-232-4636. This fact sheet is one in a series of summaries about hazardous substances and their health effects. It is important you understand this information because this substance may harm you. The effects of exposure to any hazardous substance depend on the dose, the duration, how you are exposed, personal traits and habits, and whether other chemicals are present.

HIGHLIGHTS: Exposure to higher than average levels of arsenic occur mostly in the workplace, near hazardous waste sites, or in areas with high natural levels. At high levels, inorganic arsenic can cause death. Exposure to lower levels for a long time can cause a discoloration of the skin and the appearance of small corns or warts. Arsenic has been found in at least 1,149 of the 1,684 National Priority List (NPL) sites identified by the Environmental Protection Agency (EPA).

What is arsenic?

Arsenic is a naturally occurring element widely distributed in the earth's crust. In the environment, arsenic is combined with oxygen, chlorine, and sulfur to form inorganic arsenic compounds. Arsenic in animals and plants combines with carbon and hydrogen to form organic arsenic compounds.

Inorganic arsenic compounds are mainly used to preserve wood. Copper chromated arsenate (CCA) is used to make "pressure-treated" lumber. CCA is no longer used in the U.S. for residential uses; it is still used in industrial applications. Organic arsenic compounds are used as pesticides, primarily on cotton fields and orchards.

What happens to arsenic when it enters the environment?

- Arsenic occurs naturally in soil and minerals and may enter the air, water, and land from wind-blown dust and may get into water from runoff and leaching.
- Arsenic cannot be destroyed in the environment. It can only change its form.
- Rain and snow remove arsenic dust particles from the air.
- Many common arsenic compounds can dissolve in water. Most of the arsenic in water will ultimately end up in soil or sediment.
- Fish and shellfish can accumulate arsenic; most of this arsenic is in an organic form called arsenobetaine that is much less harmful.

How might I be exposed to arsenic?

- Ingesting small amounts present in your food and water or breathing air containing arsenic.
- Breathing sawdust or burning smoke from wood treated with arsenic.
- Living in areas with unusually high natural levels of arsenic in rock.
- Working in a job that involves arsenic production or use, such as copper or lead smelting, wood treating, or pesticide application.

How can arsenic affect my health?

Breathing high levels of inorganic arsenic can give you a sore throat or irritated lungs.

Ingesting very high levels of arsenic can result in death. Exposure to lower levels can cause nausea and vomiting, decreased production of red and white blood cells, abnormal heart rhythm, damage to blood vessels, and a sensation of "pins and needles" in hands and feet.

Ingesting or breathing low levels of inorganic arsenic for a long time can cause a darkening of the skin and the appearance of small "corns" or "warts" on the palms, soles, and torso.

Skin contact with inorganic arsenic may cause redness and swelling.

Almost nothing is known regarding health effects of organic arsenic compounds in humans. Studies in animals show that some simple organic arsenic



Arsenic

CAS # 7440-38-2

compounds are less toxic than inorganic forms. Ingestion of methyl and dimethyl compounds can cause diarrhea and damage to the kidneys.

How likely is arsenic to cause cancer?

Several studies have shown that ingestion of inorganic arsenic can increase the risk of skin cancer and cancer in the liver, bladder, and lungs. Inhalation of inorganic arsenic can cause increased risk of lung cancer. The Department of Health and Human Services (DHHS) and the EPA have determined that inorganic arsenic is a known human carcinogen. The International Agency for Research on Cancer (IARC) has determined that inorganic arsenic is carcinogenic to humans.

How can arsenic affect children?

There is some evidence that long-term exposure to arsenic in children may result in lower IQ scores. There is also some evidence that exposure to arsenic in the womb and early childhood may increase mortality in young adults.

There is some evidence that inhaled or ingested arsenic can injure pregnant women or their unborn babies, although the studies are not definitive. Studies in animals show that large doses of arsenic that cause illness in pregnant females, can also cause low birth weight, fetal malformations, and even fetal death. Arsenic can cross the placenta and has been found in fetal tissues. Arsenic is found at low levels in breast milk.

How can families reduce the risks of exposure to arsenic?

- If you use arsenic-treated wood in home projects, you should wear dust masks, gloves, and protective clothing to decrease exposure to sawdust.
- If you live in an area with high levels of arsenic in water or soil, you should use cleaner sources of water and limit contact with soil.

 If you work in a job that may expose you to arsenic, be aware that you may carry arsenic home on your clothing, skin, hair, or tools. Be sure to shower and change clothes before going home.

Is there a medical test to determine whether I've been exposed to arsenic?

There are tests available to measure arsenic in your blood, urine, hair, and fingernails. The urine test is the most reliable test for arsenic exposure within the last few days. Tests on hair and fingernails can measure exposure to high levels of arsenic over the past 6-12 months. These tests can determine if you have been exposed to above-average levels of arsenic. They cannot predict whether the arsenic levels in your body will affect your health.

Has the federal government made recommendations to protect human health?

The EPA has set limits on the amount of arsenic that industrial sources can release to the environment and has restricted or cancelled many of the uses of arsenic in pesticides. EPA has set a limit of 0.01 parts per million (ppm) for arsenic in drinking water.

The Occupational Safety and Health Administration (OSHA) has set a permissible exposure limit (PEL) of 10 micrograms of arsenic per cubic meter of workplace air $(10 \,\mu g/m^3)$ for 8 hour shifts and 40 hour work weeks.

References

Agency for Toxic Substances and Disease Registry (ATSDR). 2007. Toxicological Profile for Arsenic (Update). Atlanta, GA: U.S. Department of Health and Human Services. Public Health Service.

Where can I get more information?

For more information, contact the Agency for Toxic Substances and Disease Registry, Division of Toxicology and Human Health Sciences, 1600 Clifton Road NE, Mailstop F-57, Atlanta, GA 30329-4027.

Phone: 1-800-232-4636

ToxFAQs™ Internet address via WWW is http://www.atsdr.cdc.gov/toxfaqs/index.asp.

ATSDR can tell you where to find occupational and environmental health clinics. Their specialists can recognize, evaluate, and treat illnesses resulting from exposure to hazardous substances. You can also contact your community or state health or environmental quality department if you have any more questions or concerns.

August 2007 Page 2 of 2

Polychlorinated Biphenyls - ToxFAQs™

This fact sheet answers the most frequently asked health questions (FAQs) about polychlorinated biphenyls. For more information, call the CDC Information Center at 1-800-232-4636. This fact sheet is one in a series of summaries about hazardous substances and their health effects. It's important you understand this information because this substance may harm you. The effects of exposure to any hazardous substance depend on the dose, the duration, how you are exposed, personal traits and habits, and whether other chemicals are present.

HIGHLIGHTS: Polychlorinated biphenyls (PCBs) are a mixture of individual chemicals which are no longer produced in the United States, but are still found in the environment. Health effects that have been associated with exposure to PCBs include acne-like skin conditions in adults and neurobehavioral and immunological changes in children. PCBs are known to cause cancer in animals. PCBs have been found in at least 500 of the 1,598 National Priorities List (NPL) sites identified by the Environmental Protection Agency (EPA).

What are polychlorinated biphenyls?

Polychlorinated biphenyls are mixtures of up to 209 individual chlorinated compounds (known as congeners). There are no known natural sources of PCBs. PCBs are either oily liquids or solids that are colorless to light yellow. Some PCBs can exist as a vapor in air. PCBs have no known smell or taste. Many commercial PCB mixtures are known in the U.S. by the trade name Aroclor.

PCBs have been used as coolants and lubricants in transformers, capacitors, and other electrical equipment because they don't burn easily and are good insulators. The manufacture of PCBs was stopped in the U.S. in 1977 because of evidence they build up in the environment and can cause harmful health effects. Products made before 1977 that may contain PCBs include old fluorescent lighting fixtures and electrical devices containing PCB capacitors, and old microscope and hydraulic oils.

What happens to PCBs when they enter the environment?

- PCBs entered the air, water, and soil during their manufacture, use, and disposal; from accidental spills and leaks during their transport; and from leaks or fires in products containing PCBs.
- PCBs can still be released to the environment from hazardous waste sites; illegal or improper disposal of industrial wastes and consumer products; leaks from old electrical transformers containing PCBs; and burning of some wastes in incinerators.
- PCBs do not readily break down in the environment and thus may remain there for very long periods of time. PCBs can travel long distances in the air and be deposited in areas far away from where they were released. In water, a small amount of PCBs may remain dissolved, but most stick to organic particles and bottom sediments. PCBs also bind strongly to soil.

PCBs are taken up by small organisms and fish in water.
 They are also taken up by other animals that eat these aquatic animals as food. PCBs accumulate in fish and marine mammals, reaching levels that may be many thousands of times higher than in water.

How might I be exposed to PCBs?

- Using old fluorescent lighting fixtures and electrical devices and appliances, such as television sets and refrigerators, that were made 30 or more years ago. These items may leak small amounts of PCBs into the air when they get hot during operation, and could be a source of skin exposure.
- Eating contaminated food. The main dietary sources of PCBs are fish (especially sportfish caught in contaminated lakes or rivers), meat, and dairy products.
- Breathing air near hazardous waste sites and drinking contaminated well water.
- In the workplace during repair and maintenance of PCB transformers; accidents, fires or spills involving transformers, fluorescent lights, and other old electrical devices; and disposal of PCB materials.

How can PCBs affect my health?

The most commonly observed health effects in people exposed to large amounts of PCBs are skin conditions such as acne and rashes. Studies in exposed workers have shown changes in blood and urine that may indicate liver damage. PCB exposures in the general population are not likely to result in skin and liver effects. Most of the studies of health effects of PCBs in the general population examined children of mothers who were exposed to PCBs.

Animals that ate food containing large amounts of PCBs for short periods of time had mild liver damage and some died. Animals that ate smaller amounts of PCBs in food over



Polychlorinated Biphenyls

several weeks or months developed various kinds of health effects, including anemia; acne-like skin conditions; and liver, stomach, and thyroid gland injuries. Other effects of PCBs in animals include changes in the immune system, behavioral alterations, and impaired reproduction. PCBs are not known to cause birth defects.

How likely are PCBs to cause cancer?

Few studies of workers indicate that PCBs were associated with certain kinds of cancer in humans, such as cancer of the liver and biliary tract. Rats that ate food containing high levels of PCBs for two years developed liver cancer. The Department of Health and Human Services (DHHS) has concluded that PCBs may reasonably be anticipated to be carcinogens. PCBs have been classified as probably carcinogenic, and carcinogenic to humans (group 1) by the Environmental Protection Agency (EPA) and International Agency for Research on Cancer (IARC), respectively.

How can PCBs affect children?

Women who were exposed to relatively high levels of PCBs in the workplace or ate large amounts of fish contaminated with PCBs had babies that weighed slightly less than babies from women who did not have these exposures. Babies born to women who ate PCB-contaminated fish also showed abnormal responses in tests of infant behavior. Some of these behaviors, such as problems with motor skills and a decrease in short-term memory, lasted for several years. Other studies suggest that the immune system was affected in children born to and nursed by mothers exposed to increased levels of PCBs. There are no reports of structural birth defects caused by exposure to PCBs or of health effects of PCBs in older children. The most likely way infants will be exposed to PCBs is from breast milk. Transplacental transfers of PCBs were also reported In most cases, the benefits of breast-feeding outweigh any risks from exposure to PCBs in mother's milk.

How can families reduce the risks of exposure to PCBs?

- You and your children may be exposed to PCBs by eating fish or wildlife caught from contaminated locations.
 Certain states, Native American tribes, and U.S. territories have issued advisories to warn people about PCB-contaminated fish and fish-eating wildlife. You can reduce your family's exposure to PCBs by obeying these advisories.
- Children should be told not play with old appliances, electrical equipment, or transformers, since they may contain PCBs.

- Children should be discouraged from playing in the dirt near hazardous waste sites and in areas where there was a transformer fire. Children should also be discouraged from eating dirt and putting dirty hands, toys or other objects in their mouths, and should wash hands frequently.
- If you are exposed to PCBs in the workplace it is
 possible to carry them home on your clothes, body,
 or tools. If this is the case, you should shower and
 change clothing before leaving work, and your work
 clothes should be kept separate from other clothes and
 laundered separately.

Is there a medical test to show whether I've been exposed to PCBs?

Tests exist to measure levels of PCBs in your blood, body fat, and breast milk, but these are not routinely conducted. Most people normally have low levels of PCBs in their body because nearly everyone has been environmentally exposed to PCBs. The tests can show if your PCB levels are elevated, which would indicate past exposure to above-normal levels of PCBs, but cannot determine when or how long you were exposed or whether you will develop health effects.

Has the federal government made recommendations to protect human health?

The EPA has set a limit of 0.0005 milligrams of PCBs per liter of drinking water (0.0005 mg/L). Discharges, spills or accidental releases of 1 pound or more of PCBs into the environment must be reported to the EPA. The Food and Drug Administration (FDA) requires that infant foods, eggs, milk and other dairy products, fish and shellfish, poultry and red meat contain no more than 0.2-3 parts of PCBs per million parts (0.2-3 ppm) of food. Many states have established fish and wildlife consumption advisories for PCBs.

References

Agency for Toxic Substances and Disease Registry (ATSDR). 2000. Toxicological profile for polychlorinated biphenyls (PCBs). Atlanta, GA: U.S. Department of Health and Human Services, Public Health Service.

Where can I get more information?

For more information, contact the Agency for Toxic Substances and Disease Registry, Division of Toxicology and Human Health Sciences, 1600 Clifton Road NE, Mailstop F-57, Atlanta, GA 30329-4027.

Phone: 1-800-232-4636.

ToxFAQs™ Internet address via WWW is http://www.atsdr.cdc.gov/toxfaqs/index.asp.

ATSDR can tell you where to find occupational and environmental health clinics. Their specialists can recognize, evaluate, and treat illnesses resulting from exposure to hazardous substances. You can also contact your community or state health or environmental quality department if you have any more questions or concerns.

July 2014 Page 2 of 2



http://www.epa.gov/pesticides/factsheets/riskassess.htm Last updated on Wednesday, May 09, 2012

Pesticides: Topical & Chemical Fact Sheets

You are here: <u>EPA Home</u> <u>Pesticides</u> <u>Fact Sheets</u> <u>Health and Safety</u> Assessing Health Risks from

Pesticides

Assessing Health Risks from Pesticides

Este Web page está disponible en español

Current as of: April 5, 2007

735-F-99-002

The Federal Government, in cooperation with the States, carefully regulates pesticides to ensure that they do not pose unreasonable risks to human health or the environment. As part of that effort, the

Questions on Pesticides?

 Contact the National Pesticide Information Center (NPIC) 1-800-858-7378

Environmental Protection Agency (EPA) requires extensive test data from pesticide producers that demonstrate pesticide products can be used without posing harm to human health and the environment. EPA scientists and analysts carefully review these data to determine whether to register (license) a pesticide product or a use and whether specific restrictions are necessary. This fact sheet is a brief overview of EPA's process for assessing potential risks to human health when evaluating pesticide products.

Background

There are more than 1055 active ingredients registered as pesticides, which are formulated into thousands of pesticide products that are available in the marketplace.

EPA plays a critical role in evaluating these chemicals prior to registration, and in reevaluating older pesticides already on the market, to ensure that they can be used with a reasonable certainty of no harm. The process EPA uses for evaluating the health impacts of a pesticide is called risk assessment.

EPA uses the National Research Council's four-step process for human health risk assessment:

Step One: Hazard Identification

<u>Step Two</u>: Dose-Response Assessment <u>Step Three</u>: Exposure Assessment <u>Step Four</u>: Risk Characterization

Step One: Hazard Identification (Toxicology)

The first step in the risk assessment process is to identify potential health effects that may occur from different types of pesticide exposure. EPA considers the full spectrum of a pesticide's potential health effects.

Generally, for human health risk assessments, many toxicity studies are conducted on animals by pesticide companies in independent laboratories and evaluated for acceptability by EPA scientists. EPA evaluates pesticides for a wide range of adverse effects, from eye and skin irritation to cancer and birth defects in laboratory animals. EPA may also consult the public literature or other sources of supporting information on any aspect of the chemical.

Step Two: Dose-Response Assessment

Paracelsus, the Swiss physician and alchemist, the "father" of modern toxicology (1493-1541) said,

"The dose makes the poison."

In other words, the amount of a substance a person is exposed to is as important as how toxic the chemical might be. For example, small doses of aspirin can be beneficial to people, but at very high doses, this common medicine can be deadly. In some individuals, even at very low doses, aspirin may be deadly.

Dose-response assessment involves considering the dose levels at which adverse effects were observed in test animals, and using these dose levels to calculate an equal dose in humans.

Step Three: Exposure Assessment

People can be exposed to pesticides in three ways:

- 1. Inhaling pesticides (inhalation exposure),
- 2. Absorbing pesticides through the skin (dermal exposure), and
- 3. Getting pesticides in their mouth or digestive tract (oral exposure).

Depending on the situation, pesticides could enter the body by any one or all of these routes. Typical sources of pesticide exposure include:

Food

Most of the foods we eat have been grown with the use of pesticides. Therefore, pesticide residues may be present inside or on the surfaces of these foods.

• Home and Personal Use Pesticides

You might use pesticides in and around your home to control insects, weeds, mold, mildew, bacteria, lawn and garden pests and to protect your pets from pests such as fleas. Pesticides may also be used as insect repellants which are directly applied to the skin or clothing.

Pesticides in Drinking Water

Some pesticides that are applied to farmland or other land structures can make their way in small amounts to the ground water or surface water systems that feed drinking water supplies.

Worker Exposure to Pesticides

Pesticide applicators, vegetable and fruit pickers and others who work around pesticides can be exposed due to the nature of their jobs. To address the unique risks workers face from occupational exposure, EPA evaluates occupational exposure through a separate program. All pesticides registered by EPA have been shown to be safe when used properly.

Step Four: Risk Characterization

Risk characterization is the final step in assessing human health risks from pesticides. It is the process of combining the hazard, dose-response and exposure assessments to describe the overall risk from a pesticide. It explains the assumptions used in assessing exposure as well as the uncertainties that are built into the dose-response assessment. The strength of the overall database is considered, and broad conclusions are made. EPA's role is to evaluate both toxicity and exposure and to determine the risk associated with use of the pesticide.

Simply put,

 $RISK = TOXICITY \times EXPOSURE.$

This means that the risk to human health from pesticide exposure depends on both the toxicity of the pesticide and the likelihood of people coming into contact with it. At least *some* exposure and *some* toxicity are required to result in a risk. For example, if the pesticide is very poisonous, but no people are exposed, there is no risk. Likewise, if there is ample exposure but the chemical is non-toxic, there is no risk. However, usually when pesticides are used, there is some toxicity and exposure, which results in a potential risk.

EPA recognizes that effects vary between animals of different species and from person to person. To account for this variability, *uncertainty factors* are built into the risk assessment. These uncertainty factors create an additional margin of safety for protecting people who may be exposed to the pesticides. FQPA requires EPA to use an extra 10-fold safety factor, if necessary, to protect infants and children from effects of the pesticide.

Types of Toxicity Tests EPA Requires for Human Health Risk Assessments

EPA evaluates studies conducted over different periods of time and that measure specific types of effects. These tests are evaluated to screen for potential health effects in infants, children and adults.

Acute Testing: Short-term exposure; a single exposure (dose).

- Oral, dermal (skin), and inhalation exposure
- Eye irritation
- Skin irritation
- Skin sensitization
- Neurotoxicity

Sub-chronic Testing: Intermediate exposure; repeated exposure over a longer period of time (i.e., 30-90 days).

- Oral, dermal (skin), and inhalation
- Neurotoxicity (nerve system damage)

Chronic Toxicity Testing: Long-term exposure; repeated exposure lasting for most of the test animal's life span. Intended to determine the effects of a pesticide after prolonged and repeated exposures.

- Chronic effects (non-cancer)
- Carcinogenicity (cancer)

Developmental and Reproductive Testing: Identify effects in the fetus of an exposed pregnant female (birth defects) and how pesticide exposure affects the ability of a test animal to successfully reproduce.

Mutagenicity Testing: Assess a pesticide's potential to affect the cell's genetic components.

Hormone Disruption: Measure effects for their potential to disrupt the endocrine system. The endocrine system consists of a set of glands and the hormones they produce that help guide the development, growth, reproduction, and behavior of animals including humans.

Risk Management

Once EPA completes the risk assessment process for a pesticide, we use this information to determine if (when used according to label directions), there is a reasonable certainty that the pesticide will not harm a person's health.

Using the conclusions of a risk assessment, EPA can then make a more informed decision regarding whether to approve a pesticide chemical or use, as proposed, or whether additional protective measures are necessary to limit occupational or non-occupational exposure to a pesticide. For example, EPA may prohibit a pesticide from being used on certain crops because consuming too much food treated with the pesticide may result in an unacceptable risk to consumers. Another example of protective measures is requiring workers to wear personal protective equipment (PPE) such as a respirator or chemical resistant gloves, or not allowing workers to enter treated crop fields until a specific period of time has passed.

If, after considering all appropriate risk reduction measures, the pesticide still does not meet EPA's safety standard, the Agency will not allow the proposed chemical or use. Regardless of the specific measures enforced, EPA's primary goal is to ensure that legal uses of the pesticide are protective of human health, especially the health of children, and the environment.

Human Health Risk Assessment and the Law

Federal law requires detailed evaluation of pesticides to protect human health and the environment. In 1996, Congress made significant changes to strengthen pesticide laws through the Food Quality Protection Act (FQPA). Many of these changes are key elements of the current risk assessment process. FQPA required that EPA consider:

- A New Safety Standard: FQPA strengthened the safety standard that pesticides must meet before being approved for use. EPA must ensure with a reasonable certainty that no harm will result from the legal uses of the pesticide.
- Exposure from All Sources: In evaluating a pesticide, EPA must estimate the combined risk from that pesticide from all non-occupational sources, such as:
 - Food Sources
 - Drinking Water Sources
 - Residential Sources
- **Cumulative Risk**: EPA is required to evaluate pesticides in light of similar toxic effects that different pesticides may share, or "a common mechanism of toxicity." Read about how EPA evaluates cumulative risk for pesticides.
- Special Sensitivity of Children to Pesticides: EPA must ascertain whether there is an increased susceptibility from exposure to the pesticide to infants and children. EPA must build an additional 10-fold safety factor into risk assessments to ensure the protection of infants and children, unless it is determined that a lesser margin of safety will be safe for infants and children.

For More Information

If you would like more information about EPA's pesticide programs, contact the Communication Service Branch at (703) 305-5017 or visit the <u>Pesticides Web site</u>.

For more information on specific pesticides, or to inquire about the symptoms of pesticide poisoning, call the National Pesticide Information Center (NPIC), a toll-free hotline information at: 1-800-858-7378, or visit their Web site EXIT Disclaimer.

Español (https://www.atsdr.cdc.gov/es/index.html)

(https://atsdr.cdc.gov)



Substance Priority List

ATSDR's Substance Priority List

What is the Substance Priority List (SPL)?

The Comprehensive Environmental Response, Compensation, and Liability Act (CERCLA) section 104 (i), as amended by the Superfund Amendments and Reauthorization Act (SARA), requires ATSDR and the EPA to prepare a list, in order of priority, of substances that are most commonly found at facilities on the National Priorities List (NPL) and which are determined to pose the most significant

2017 Substance Priority List

Click here to view the ATSDR 2017 Substance Priority List

potential threat to human health due to their known or suspected toxicity and potential for human exposure at these NPL sites. CERCLA also requires this list to be revised periodically to reflect additional information on hazardous substances. In CERCLA, it is called the priority list of hazardous substances that will be candidates for toxicological profiles.

This substance priority list is revised and published on a 2-year basis, with a yearly informal review and revision. (No list was published in 2009 while ATSDR transitioned to a new agency science database.) Each substance on the list is a candidate to become the subject of a toxicological profile prepared by ATSDR. The listing algorithm prioritizes substances based on frequency of occurrence at NPL sites, toxicity, and potential for human exposure to the substances found at NPL sites.

It should be noted that this priority list is not a list of "most toxic" substances, but rather a prioritization of substances based on a combination of their frequency, toxicity, and potential for human exposure at NPL sites.

Thus, it is possible for substances with low toxicity but high NPL frequency of occurrence and exposure to be on this priority list. The objective of this priority list is to rank substances across all NPL hazardous waste sites to provide guidance in selecting which substances will be the subject of toxicological profiles prepared by ATSDR.

Where can I find more information on the Substance Priority List?

Substantial additional information can be found on the <u>SPL Resource</u> page, including:

- Past Substance Priority Lists
- A Support Document describing the algorithm in detail
- A comprehensive SPL spreadsheet with data for all current and past lists, including candidate substances that did not make the top of the list

The ATSDR 2017 Substance Priority List

Hide/Show Table

2017 Rank	Substance Name	Total Points	CAS RN
1	ARSENIC	1674	7440-38-2
2	LEAD	1531	7439-92-1
3	MERCURY	1458	7439-97-6
4	VINYL CHLORIDE	1358	75-01-4
5	POLYCHLORINATED BIPHENYLS	1345	1336-36-3
6	BENZENE	1329	71-43-2
7	CADMIUM	1320	7440-43-9
8	BENZO(A)PYRENE	1306	50-32-8
9	POLYCYCLIC AROMATIC HYDROCARBONS	1279	130498-29-2
10	BENZO(B)FLUORANTHENE	1251	205-99-2
11	CHLOROFORM	1203	67-66-3
12	AROCLOR 1260	1191	11096-82-5
13	DDT, P,P'-	1183	50-29-3
14	AROCLOR 1254	1172	11097-69-1
15	DIBENZO(A,H)ANTHRACENE	1156	53-70-3
16	TRICHLOROETHYLENE	1155	79-01-6
17	CHROMIUM, HEXAVALENT	1148	18540-29-9
18	DIELDRIN	1144	60-57-1
19	PHOSPHORUS, WHITE	1141	7723-14-0
20	HEXACHLOROBUTADIENE	1130	87-68-3
21	DDE, P,P'-	1127	72-55-9
22	CHLORDANE	1126	57-74-9
23	AROCLOR 1242	1126	53469-21-9
24	COAL TAR CREOSOTE	1124	8001-58-9
25	ALDRIN	1116	309-00-2
26	DDD, P,P'-	1114	72-54-8
27	AROCLOR 1248	1105	12672-29-6
28	HEPTACHLOR	1102	76-44-8
29	AROCLOR	1101	12767-79-2

30	BENZIDINE	1093	92-87-5
31	ACROLEIN	1090	107-02-8
32	TOXAPHENE	1089	8001-35-2
33	TETRACHLOROETHYLENE	1078	127-18-4
34	HEXACHLOROCYCLOHEXANE, GAMMA-	1076	58-89-9
35	CYANIDE	1071	57-12-5
36	HEXACHLOROCYCLOHEXANE, BETA-	1054	319-85-7
37	DISULFOTON	1049	298-04-4
38	BENZO(A)ANTHRACENE	1047	56-55-3
39	1,2-DIBROMOETHANE	1043	106-93-4
40	ENDRIN	1039	72-20-8
41	DIAZINON	1038	333-41-5
42	HEXACHLOROCYCLOHEXANE, DELTA-	1036	319-86-8
43	BERYLLIUM	1031	7440-41-7
44	ENDOSULFAN	1029	115-29-7
45	AROCLOR 1221	1028	11104-28-2
46	1,2-DIBROMO-3-CHLOROPROPANE	1027	96-12-8
47	HEPTACHLOR EPOXIDE	1022	1024-57-3
48	ENDOSULFAN, ALPHA	1019	959-98-8
49	CIS-CHLORDANE	1017	5103-71-9
50	CARBON TETRACHLORIDE	1014	56-23-5
51	COBALT	1013	7440-48-4
52	AROCLOR 1016	1012	12674-11-2
53	DDT, O,P'-	1009	789-02-6
54	PENTACHLOROPHENOL	1008	87-86-5
55	METHOXYCHLOR	1007	72-43-5
56	ENDOSULFAN SULFATE	1005	1031-07-8
57	NICKEL	996	7440-02-0
58	DI-N-BUTYL PHTHALATE	995	84-74-2
59	ENDRIN KETONE	993	53494-70-5

60	DIBROMOCHLOROPROPANE	984	67708-83-2
61	BENZO(K)FLUORANTHENE	970	207-08-9
62	TRANS-CHLORDANE	969	5103-74-2
63	ENDOSULFAN, BETA	968	33213-65-9
64	CHLORPYRIFOS	965	2921-88-2
65	XYLENES, TOTAL	964	1330-20-7
66	CHROMIUM(VI) TRIOXIDE	961	1333-82-0
67	AROCLOR 1232	959	11141-16-5
68	ENDRIN ALDEHYDE	959	7421-93-4
69	METHANE	952	74-82-8
70	3,3'-DICHLOROBENZIDINE	942	91-94-1
71	2-HEXANONE	941	591-78-6
72	2,3,7,8-TETRACHLORODIBENZO-P-DIOXIN	941	1746-01-6
73	BENZOFLUORANTHENE	937	56832-73-6
74	TOLUENE	917	108-88-3
75	ZINC	915	7440-66-6
76	PENTACHLOROBENZENE	907	608-93-5
77	DI(2-ETHYLHEXYL)PHTHALATE	906	117-81-7
78	CHROMIUM	895	7440-47-3
79	AROCLOR 1240	889	71328-89-7
80	2,4,6-TRINITROTOLUENE	879	118-96-7
81	NAPHTHALENE	877	91-20-3
82	1,1-DICHLOROETHENE	876	75-35-4
83	BROMODICHLOROETHANE	868	683-53-4
84	DDD, O,P'-	867	53-19-0
85	2,4,6-TRICHLOROPHENOL	867	88-06-2
86	BIS(2-CHLOROETHYL) ETHER	867	111-44-4
87	HYDRAZINE	862	302-01-2
88	METHYLENE CHLORIDE	860	75-09-2
89	2,4-DINITROPHENOL	859	51-28-5

90	4,4'-METHYLENEBIS(2-CHLOROANILINE)	859	101-14-4
91	1,2-DICHLOROETHANE	852	107-06-2
92	THIOCYANATE	847	302-04-5
93	HEXACHLOROBENZENE	844	118-74-1
94	ASBESTOS	841	1332-21-4
95	RDX (Cyclonite)	833	121-82-4
96	RADIUM-226	833	13982-63-3
97	URANIUM	832	7440-61-1
98	2,4-DINITROTOLUENE	832	121-14-2
99	ETHION	831	563-12-2
100	4,6-DINITRO-O-CRESOL	828	534-52-1
101	RADIUM	827	7440-14-4
102	THORIUM	824	7440-29-1
103	DIMETHYLARSINIC ACID	822	75-60-5
104	CHLORINE	821	7782-50-5
105	1,3,5-TRINITROBENZENE	820	99-35-4
106	RADON	818	10043-92-2
107	HEXACHLOROCYCLOHEXANE, ALPHA-	817	319-84-6
108	RADIUM-228	815	15262-20-1
109	THORIUM-230	813	14269-63-7
110	URANIUM-235	812	15117-96-1
111	THORIUM-228	810	14274-82-9
112	RADON-222	810	14859-67-7
113	URANIUM-234	809	13966-29-5
114	N-NITROSODI-N-PROPYLAMINE	808	621-64-7
115	COAL TARS	808	8007-45-2
116	METHYLMERCURY	808	22967-92-6
117	1,1,1-TRICHLOROETHANE	807	71-55-6
118	COPPER	807	7440-50-8
119	CHRYSOTILE ASBESTOS	806	12001-29-5

120	PLUTONIUM-239	806	15117-48-3
121	POLONIUM-210	805	13981-52-7
122	PLUTONIUM-238	805	13981-16-3
123	LEAD-210	805	14255-04-0
124	AMOSITE ASBESTOS	804	12172-73-5
124	PLUTONIUM	804	7440-07-5
124	STRONTIUM-90	804	10098-97-2
127	RADON-220	804	22481-48-7
128	CHLOROBENZENE	804	108-90-7
129	AMERICIUM-241	804	86954-36-1
130	HYDROGEN CYANIDE	803	74-90-8
131	AZINPHOS-METHYL	803	86-50-0
132	ETHYLBENZENE	802	100-41-4
133	CHLORDECONE	802	143-50-0
134	BARIUM	802	7440-39-3
135	NEPTUNIUM-237	802	13994-20-2
136	PLUTONIUM-240	801	14119-33-6
137	1,2,3-TRICHLOROBENZENE	801	87-61-6
138	FLUORANTHENE	800	206-44-0
139	S,S,S-TRIBUTYL PHOSPHOROTRITHIOATE	799	78-48-8
140	MANGANESE	798	7439-96-5
141	CHRYSENE	792	218-01-9
142	2,4,5-TRICHLOROPHENOL	792	95-95-4
143	PERFLUOROOCTANE SULFONIC ACID	788	1763-23-1
144	POLYBROMINATED BIPHENYLS	785	67774-32-7
145	DICOFOL	785	115-32-2
146	SELENIUM	776	7782-49-2
147	1,1,2,2-TETRACHLOROETHANE	776	79-34-5
148	PARATHION	774	56-38-2
149	HEPTACHLORODIBENZO-P-DIOXIN	774	37871-00-4
		1	

150	HEXACHLOROCYCLOHEXANE, TECHNICAL GRADE	774	608-73-1
151	TRICHLOROFLUOROETHANE	773	27154-33-2
152	BROMINE	771	7726-95-6
153	AROCLOR 1268	765	11100-14-4
154	1,3-BUTADIENE	762	106-99-0
155	PERFLUOROOCTANOIC ACID	758	335-67-1
156	HEPTACHLORODIBENZOFURAN	756	38998-75-3
157	TRIFLURALIN	755	1582-09-8
158	PERFLUOROHEXANESULFONIC ACID	749	355-46-4
159	1,2,3,4,6,7,8,9-OCTACHLORODIBENZOFURAN	743	39001-02-0
160	AMMONIA	742	7664-41-7
161	2-METHYLNAPHTHALENE	727	91-57-6
162	2,3,4,7,8-PENTACHLORODIBENZOFURAN	724	57117-31-4
163	1,4-DICHLOROBENZENE	724	106-46-7
164	1,1-DICHLOROETHANE	721	75-34-3
165	NALED	721	300-76-5
166	1,1,2-TRICHLOROETHANE	720	79-00-5
167	HEXACHLOROCYCLOPENTADIENE	719	77-47-4
168	1,2-DIPHENYLHYDRAZINE	718	122-66-7
169	PHORATE	716	298-02-2
170	TRICHLOROETHANE	713	25323-89-1
171	ACENAPHTHENE	710	83-32-9
172	TETRACHLOROBIPHENYL	710	26914-33-0
173	PALLADIUM	706	7440-05-3
174	OXYCHLORDANE	705	27304-13-8
175	CRESOL, PARA-	704	106-44-5
176	INDENO(1,2,3-CD)PYRENE	702	193-39-5
177	GAMMA-CHLORDENE	702	56641-38-4
178	TETRACHLOROPHENOL	699	25167-83-3
179	1,2-DICHLOROBENZENE	697	95-50-1

180	1,2-DICHLOROETHENE, TRANS-	691	156-60-5
181	CHLOROETHANE	687	75-00-3
182	P-XYLENE	687	106-42-3
183	ALUMINUM	687	7429-90-5
184	PHENOL	686	108-95-2
185	CARBON MONOXIDE	684	630-08-0
186	CARBON DISULFIDE	682	75-15-0
187	2,4-DIMETHYLPHENOL	680	105-67-9
188	DIBENZOFURAN	676	132-64-9
189	ACETONE	672	67-64-1
190	HEXACHLOROETHANE	671	67-72-1
191	BUTYL METHYL PHTHALATE	668	34006-76-3
192	CHLOROMETHANE	665	74-87-3
193	HEXACHLORODIBENZOFURAN	660	55684-94-1
194	BUTYL BENZYL PHTHALATE	658	85-68-7
195	HYDROGEN SULFIDE	658	7783-06-4
196	DICHLORVOS	656	62-73-7
197	DIBENZOFURANS, CHLORINATED	653	42934-53-2
198	CRESOL, ORTHO-	653	95-48-7
199	HEXACHLORODIBENZO-P-DIOXIN	652	34465-46-8
200	VANADIUM	650	7440-62-2
201	N-NITROSODIMETHYLAMINE	649	62-75-9
202	1,2,4-TRICHLOROBENZENE	647	120-82-1
203	PERFLUORONONANOIC ACID	647	375-95-1
204	ETHOPROP	644	13194-48-4
205	TETRACHLORODIBENZO-P-DIOXIN	641	41903-57-5
206	BROMOFORM	635	75-25-2
207	PENTACHLORODIBENZOFURAN	632	30402-15-4
208	1,3-DICHLOROBENZENE	628	541-73-1
209	PENTACHLORODIBENZO-P-DIOXIN	626	36088-22-9

210 N-NITROSODPHENOL 619 120-83-2 211 2,4-DICHLOROPHENOL 619 120-83-2 212 2,3-DIMETHYLNAPHTHALENE 619 581-40-8 213 2,3,7-8-TEFRACHLORODBENZOFURAN 619 51207-31-9 214 1,4-DIOXANE 617 123-91-1 215 FLUORINE 613 7782-41-4 216 NITRITE 610 14797-65-0 217 CESIUM-137 610 10045-97-3 217 CHROMIC ACID 610 7798-94-5 219 2-BITANONE 668 78-93-3 220 1,2-DICHLOROETHYLENE 668 540-59-0 221 POTASSIUM-40 668 13966-00-2 222 DINITROTOLUENE 667 25321-44-6 223 NITRATE 606 14797-55-8 224 FORMALDEHYDE 605 50-60-0 225 SILVER 605 7440-22-4 226 COAL TAR PITCH 605 65990-93-2 227 THORIUM-227 605 15623-47-9 228 ARSENIC ACID 604 7778-39-4 229 ARSENIC TRIOXIDE 604 7778-39-4 229 ARSENIC TRIOXIDE 604 1327-53-3 230 BENZOPYRENE 603 73467-76-2 231 CHLORDANE, TECHNICAL 602 12789-03-6 232 SIKOBANE 602 8001-50-1 233 4-AMINOBIPHENYL 602 92-67-1 234 ARSINE 602 7784-42-1 235 DIMETHOATE 602 60-31-5 237 BISCHLOROMETHYL) ETHER 602 542-88-1 237 CARBOPHENOTHION 602 786-19-6 239 ALPHA-CHLORDENE 601 56534-02-2				
212 2,3-DIMETHYLNAPHTHALENE 619 581-40-8 213 2,3-7,8-TETRACHLORODIBENZOFURAN 619 51207-31-9 244 L4-DIOXANE 617 123-91-1 215 FLUORINE 613 7782-41-4 216 NITRITE 610 14797-65-0 217 CESIUM-137 610 10045-97-3 219 2-BUTANONE 608 78-93-3 220 1,2-DICHLOROETHYLENE 608 540-59-0 221 POTASSIUM-40 608 13966-00-2 222 DINITROTOLUENE 607 25321-14-6 223 NITRATE 606 14797-55-8 224 FORMALDEHYDE 605 50-00-0 223 SILVER 605 7440-22-4 224 FORMALDEHYDE 605 50-00-0 224 FORMALDEHYDE 605 50-00-0 225 SILVER 605 740-22-4 226 COAL TAR PITCH 605 605 15623-47-9	210	N-NITROSODIPHENYLAMINE	625	86-30-6
213 2,3,7,8-TETRACHLORODIBENZOFURAN 619 51207-31-9 224 1,4-DIOXANE 617 123-91-1 215 FLUORINE 613 7782-41-4 216 NITRITE 610 14797-65-0 217 CESIUM-137 610 19045-97-3 219 2-BUTANONE 608 78-93-3 220 1,2-DICHLOROETHYLENE 608 540-59-0 221 POTASSIUM-40 608 13966-00-2 222 DINITROTOLIJENE 607 25321-14-6 223 NITRATE 606 14797-55-8 224 FORMALDEHYDE 605 50-00-0 225 SILVER 605 7440-22-4 226 COALTAR PITCH 605 5906-99-2 227 THORIUM-227 605 156-23-47-9 228 ARSENIC ACID 604 7778-39-4 229 ARSENIC TRIOXIDE 604 1327-53-3 230 BENZOPYRENE 603 73467-76-2 231 <td>211</td> <td>2,4-DICHLOROPHENOL</td> <td>619</td> <td>120-83-2</td>	211	2,4-DICHLOROPHENOL	619	120-83-2
214 1,4-DIOXANE 617 123-91-1 215 FLUORINE 613 7782-41-4 216 NITRITE 610 14797-65-0 217 CESIUM-137 610 10045-97-3 217 CHROMICACID 610 7738-94-5 219 2-BUTANONE 608 78-93-3 220 1,2-DICHLORORTHYLENE 608 540-59-0 221 POTASSIUM-40 608 13966-00-2 222 DINITROTOLUENE 607 25321-14-6 223 NITRATE 606 14797-55-8 224 FORMALDEHYDE 605 59-00-0 225 SILVER 605 7440-22-4 226 COAL TAR PITCH 605 65906-93-2 227 THORIUM-227 605 156-23-47-9 228 ARSENIC ACID 604 7778-39-4 229 ARSENIC TROXIDE 604 1327-53-3 230 BENZOPYRENE 603 73467-76-2 231 CHILOR	212	2,3-DIMETHYLNAPHTHALENE	619	581-40-8
215 FLUORINE	213	2,3,7,8-TETRACHLORODIBENZOFURAN	619	51207-31-9
216 NITRITE	214	1,4-DIOXANE	617	123-91-1
217 CESIUM-137 610 10045-97-3 217 CHROMIC ACID 610 7738-94-5 219 2-BUTANONE 608 78-93-3 220 1,2-DICHLOROETHYLENE 608 540-59-0 221 POTASSIUM-40 608 13966-00-2 222 DINTROTOLUENE 607 25321-14-6 223 NITRATE 606 14797-55-8 224 FORMALDEHYDE 605 50-00-0 225 SILVER 605 7440-22-4 226 COAL TAR PITCH 605 65996-93-2 227 THORIUM-227 605 15623-47-9 228 ARSENIC ACID 604 7778-39-4 229 ARSENIC TRIOXIDE 604 1327-53-3 230 BENZOPYRENE 603 73467-76-2 231 CHLORDANE, TECHNICAL 602 12789-03-6 232 STROBANE 602 8001-50-1 233 4-AMINOBIPHENYL 602 92-67-1 235 DIMETHOATE 602 7784-42-1 235 DIMETHOATE 602 7784-42-1 237 BIS(CILLOROMETHYL) ETHER 602 542-88-1 237 CARBOPHENOTHION 602 786-19-6	215	FLUORINE	613	7782-41-4
217 CHROMIC ACID 610 7738-94-5 219 2-BUTANONE 608 78-93-3 220 1,2-DICHLOROETHYLENE 608 540-59-0 221 POTASSIUM-40 608 13966-00-2 222 DINITROTOLUENE 607 25321-14-6 223 NITRATE 606 14797-55-8 224 FORMALDEHYDE 605 50-00-0 225 SILVER 605 7440-22-4 226 COAL TAR PITCH 605 65996-93-2 227 THORIUM-227 605 15623-47-9 228 ARSENIC ACID 604 7778-39-4 229 ARSENIC TRIOXIDE 604 1327-53-3 230 BENZOPYRENE 603 73467-76-2 231 CHLORDANE, TECHNICAL 602 8001-50-1 232 STROBANE 602 8001-50-1 233 4-AMINOBIPHENYI. 602 8003-34-7 235 ARSINE 602 784-42-1 235	216	NITRITE	610	14797-65-0
219 2-BUTANONE 608 78-93-3 220 1,2-DICHLOROETHYLENE 608 540-59-0 221 POTASSIUM-40 608 13966-00-2 222 DINITROTOLUENE 607 25321-14-6 223 NITRATE 606 14797-55-8 224 FORMALDEHYDE 605 50-00-0 225 SILVER 605 7440-22-4 226 COAL TAR PITCH 605 65996-93-2 227 THORIUM-227 605 15623-47-9 228 ARSENIC ACID 604 7778-39-4 229 ARSENIC TRIOXIDE 604 1327-53-3 230 BENZOPYRENE 603 73467-76-2 231 CHLORDANE, TECHNICAL 602 12789-03-6 232 STROBANE 602 8001-50-1 233 PYRETHRUM 602 8003-34-7 235 ARSINE 602 7784-42-1 235 DIMETHOATE 602 60-51-5 237 BIS(CHLOROMETHYL) ETHER 602 542-88-1 237 CARBOPHENOTHION 602 786-19-6	217	CESIUM-137	610	10045-97-3
220 1,2-DICHLOROETHYLENE 608 540-59-0 221 POTASSIUM-40 608 13966-00-2 222 DINITROTOLUENE 607 25321-14-6 223 NITRATE 606 14797-55-8 224 FORMALDEHYDE 605 50-00-0 225 SILVER 605 7440-22-4 226 COAL TAR PITCH 605 65996-93-2 227 THORIUM-227 605 15623-47-9 228 ARSENIC ACID 604 7778-39-4 229 ARSENIC TRIOXIDE 604 1327-53-3 230 BENZOPYRENE 603 73467-76-2 231 CHLORDANE, TECHNICAL 602 12789-03-6 232 STROBANE 602 8001-50-1 233 PYRETHRUM 602 8003-34-7 235 ARSINE 602 7784-42-1 237 BIS(CHLOROMETHYL) ETHER 602 542-88-1 237 CARBOPHENOTHION 602 786-19-6	217	CHROMIC ACID	610	7738-94-5
221 POTASSIUM-40 608 13966-00-2 222 DINITROTOLUENE 607 25321-14-6 223 NITRATE 606 14797-55-8 224 FORMALDEHYDE 605 50-00-0 225 SILVER 605 7440-22-4 226 COAL TAR PITCH 605 65996-93-2 227 THORIUM-227 605 15623-47-9 228 ARSENIC ACID 604 7778-39-4 229 ARSENIC TRIOXIDE 604 1327-53-3 230 BENZOPYRENE 603 73467-76-2 231 CHLORDANE, TECHNICAL 602 12789-03-6 232 STROBANE 602 8001-50-1 233 4-AMINOBIPHENYL 602 92-67-1 233 PYRETHRUM 602 8003-34-7 235 ARSINE 602 7784-42-1 235 DIMETHOATE 602 60-51-5 237 BIS(CHLOROMETHYL) ETHER 602 542-88-1 237 CARBOPHENOTHHON 602 786-19-6	219	2-BUTANONE	608	78-93-3
222 DINITROTOLUENE 607 25321-14-6 223 NITRATE 606 14797-55-8 224 FORMALDEHYDE 605 50-00-0 225 SILVER 605 7440-22-4 226 COAL TAR PITCH 605 65996-93-2 227 THORIUM-227 605 15623-47-9 228 ARSENIC ACID 604 7778-39-4 229 ARSENIC TRIOXIDE 604 1327-53-3 230 BENZOPYRENE 603 73467-76-2 231 CHLORDANE, TECHNICAL 602 12789-03-6 232 STROBANE 602 8001-50-1 233 4-AMINOBIPHENYL 602 92-67-1 233 PYRETHRUM 602 8003-34-7 235 ARSINE 602 7784-42-1 235 DIMETHOATE 602 60-51-5 237 BIN(CHLOROMETHYL) ETHER 602 786-19-6	220	1,2-DICHLOROETHYLENE	608	540-59-0
223 NITRATE 606 14797-55-8 224 FORMALDEHYDE 605 50-00-0 225 SILVER 605 7440-22-4 226 COAL TAR PITCH 605 65996-93-2 227 THORIUM-227 605 15623-47-9 228 ARSENIC ACID 604 7778-39-4 229 ARSENIC TRIOXIDE 604 1327-53-3 230 BENZOPYRENE 603 73467-76-2 231 CHLORDANE, TECHNICAL 602 12789-03-6 232 STROBANE 602 8001-50-1 233 4-AMINOBIPHENYL 602 92-67-1 233 PYRETHRUM 602 8003-34-7 235 ARSINE 602 7784-42-1 235 DIMETHOATE 602 60-51-5 237 BIS(CHLOROMETHYL) ETHER 602 542-88-1 237 CARBOPHENOTHION 602 786-19-6	221	POTASSIUM-40	608	13966-00-2
224 FORMALDEHYDE 605 50-00-0 225 SILVER 605 7440-22-4 226 COAL TAR PITCH 605 65996-93-2 227 THORIUM-227 605 15623-47-9 228 ARSENIC ACID 604 7778-39-4 229 ARSENIC TRIOXIDE 604 1327-53-3 230 BENZOPYRENE 603 73467-76-2 231 CHLORDANE, TECHNICAL 602 12789-03-6 232 STROBANE 602 8001-50-1 233 4-AMINOBIPHENYL 602 92-67-1 233 PYRETHRUM 602 8003-34-7 235 ARSINE 602 7784-42-1 235 DIMETHOATE 602 60-51-5 237 BIS(CHLOROMETHYL) ETHER 602 542-88-1 237 CARBOPHENOTHION 602 786-19-6	222	DINITROTOLUENE	607	25321-14-6
225 SILVER 605 7440-22-4 226 COAL TAR PITCH 605 65996-93-2 227 THORIUM-227 605 15623-47-9 228 ARSENIC ACID 604 7778-39-4 229 ARSENIC TRIOXIDE 604 1327-53-3 230 BENZOPYRENE 603 73467-76-2 231 CHLORDANE, TECHNICAL 602 12789-03-6 232 STROBANE 602 8001-50-1 233 4-AMINOBIPHENYL 602 92-67-1 233 PYRETHRUM 602 8003-34-7 235 ARSINE 602 7784-42-1 235 DIMETHOATE 602 60-51-5 237 BIS(CHLOROMETHYL) ETHER 602 542-88-1 237 CARBOPHENOTHION 602 786-19-6	223	NITRATE	606	14797-55-8
226 COAL TAR PITCH 605 65996-93-2 227 THORIUM-227 605 15623-47-9 228 ARSENIC ACID 604 7778-39-4 229 ARSENIC TRIOXIDE 604 1327-53-3 230 BENZOPYRENE 603 73467-76-2 231 CHLORDANE, TECHNICAL 602 12789-03-6 232 STROBANE 602 8001-50-1 233 4-AMINOBIPHENYL 602 92-67-1 233 PYRETHRUM 602 8003-34-7 235 ARSINE 602 7784-42-1 235 DIMETHOATE 602 60-51-5 237 BIS(CHLOROMETHYL) ETHER 602 542-88-1 237 CARBOPHENOTHION 602 786-19-6	224	FORMALDEHYDE	605	50-00-0
227 THORIUM-227 605 15623-47-9 228 ARSENIC ACID 604 7778-39-4 229 ARSENIC TRIOXIDE 604 1327-53-3 230 BENZOPYRENE 603 73467-76-2 231 CHLORDANE, TECHNICAL 602 12789-03-6 232 STROBANE 602 8001-50-1 233 4-AMINOBIPHENYL 602 92-67-1 233 PYRETHRUM 602 8003-34-7 235 ARSINE 602 7784-42-1 235 DIMETHOATE 602 60-51-5 237 BIS(CHLOROMETHYL) ETHER 602 542-88-1 237 CARBOPHENOTHION 602 786-19-6	225	SILVER	605	7440-22-4
228 ARSENIC ACID 604 7778-39-4 229 ARSENIC TRIOXIDE 604 1327-53-3 230 BENZOPYRENE 603 73467-76-2 231 CHLORDANE, TECHNICAL 602 12789-03-6 232 STROBANE 602 8001-50-1 233 4-AMINOBIPHENYL 602 92-67-1 233 PYRETHRUM 602 8003-34-7 235 ARSINE 602 7784-42-1 235 DIMETHOATE 602 60-51-5 237 BIS(CHLOROMETHYL) ETHER 602 542-88-1 237 CARBOPHENOTHION 602 786-19-6	226	COAL TAR PITCH	605	65996-93-2
229 ARSENIC TRIOXIDE 604 1327-53-3 230 BENZOPYRENE 603 73467-76-2 231 CHLORDANE, TECHNICAL 602 12789-03-6 232 STROBANE 602 8001-50-1 233 4-AMINOBIPHENYL 602 92-67-1 233 PYRETHRUM 602 8003-34-7 235 ARSINE 602 7784-42-1 235 DIMETHOATE 602 60-51-5 237 BIS(CHLOROMETHYL) ETHER 602 542-88-1 237 CARBOPHENOTHION 602 786-19-6	227	THORIUM-227	605	15623-47-9
230 BENZOPYRENE 603 73467-76-2 231 CHLORDANE, TECHNICAL 602 12789-03-6 232 STROBANE 602 8001-50-1 233 4-AMINOBIPHENYL 602 92-67-1 233 PYRETHRUM 602 8003-34-7 235 ARSINE 602 7784-42-1 235 DIMETHOATE 602 60-51-5 237 BIS(CHLOROMETHYL) ETHER 602 542-88-1 237 CARBOPHENOTHION 602 786-19-6	228	ARSENIC ACID	604	7778-39-4
231 CHLORDANE, TECHNICAL 602 12789-03-6 232 STROBANE 602 8001-50-1 233 4-AMINOBIPHENYL 602 92-67-1 233 PYRETHRUM 602 8003-34-7 235 ARSINE 602 7784-42-1 235 DIMETHOATE 602 60-51-5 237 BIS(CHLOROMETHYL) ETHER 602 542-88-1 237 CARBOPHENOTHION 602 786-19-6	229	ARSENIC TRIOXIDE	604	1327-53-3
232 STROBANE 602 8001-50-1 233 4-AMINOBIPHENYL 602 92-67-1 233 PYRETHRUM 602 8003-34-7 235 ARSINE 602 7784-42-1 235 DIMETHOATE 602 60-51-5 237 BIS(CHLOROMETHYL) ETHER 602 542-88-1 237 CARBOPHENOTHION 602 786-19-6	230	BENZOPYRENE	603	73467-76-2
233 4-AMINOBIPHENYL 602 92-67-1 233 PYRETHRUM 602 8003-34-7 235 ARSINE 602 7784-42-1 235 DIMETHOATE 602 60-51-5 237 BIS(CHLOROMETHYL) ETHER 602 542-88-1 237 CARBOPHENOTHION 602 786-19-6	231	CHLORDANE, TECHNICAL	602	12789-03-6
233 PYRETHRUM 602 8003-34-7 235 ARSINE 602 7784-42-1 235 DIMETHOATE 602 60-51-5 237 BIS(CHLOROMETHYL) ETHER 602 542-88-1 237 CARBOPHENOTHION 602 786-19-6	232	STROBANE	602	8001-50-1
235 ARSINE 602 7784-42-1 235 DIMETHOATE 602 60-51-5 237 BIS(CHLOROMETHYL) ETHER 602 542-88-1 237 CARBOPHENOTHION 602 786-19-6	233	4-AMINOBIPHENYL	602	92-67-1
235 DIMETHOATE 602 60-51-5 237 BIS(CHLOROMETHYL) ETHER 602 542-88-1 237 CARBOPHENOTHION 602 786-19-6	233	PYRETHRUM	602	8003-34-7
237 BIS(CHLOROMETHYL) ETHER 602 542-88-1 237 CARBOPHENOTHION 602 786-19-6	235	ARSINE	602	7784-42-1
237 CARBOPHENOTHION 602 786-19-6	235	DIMETHOATE	602	60-51-5
	237	BIS(CHLOROMETHYL) ETHER	602	542-88-1
239 ALPHA-CHLORDENE 601 56534-02-2	237	CARBOPHENOTHION	602	786-19-6
	239	ALPHA-CHLORDENE	601	56534-02-2

239	IODINE-131	601	10043-66-0
239	MERCURIC CHLORIDE	601	7487-94-7
239	SODIUM ARSENITE	601	7784-46-5
239	URANIUM-233	601	13968-55-3
244	ANTIMONY	601	7440-36-0
245	DIBROMOCHLOROMETHANE	601	124-48-1
246	CRESOLS	598	1319-77-3
247	DICHLOROBENZENE	596	25321-22-6
248	2,4-D	595	94-75-7
249	2-CHLOROPHENOL	591	95-57-8
250	BUTYLATE	591	2008-41-5
251	DIMETHYL FORMAMIDE	585	68-12-2
252	PHENANTHRENE	585	85-01-8
253	4-NITROPHENOL	580	100-02-7
254	DIURON	580	330-54-1
255	TETRACHLOROETHANE	577	25322-20-7
256	DICHLOROETHANE	568	1300-21-6
257	ETHYL ETHER	566	60-29-7
258	DIMETHYLANILINE	563	121-69-7
259	1,3-DICHLOROPROPENE, CIS-	561	10061-01-5
260	PYRENE	561	129-00-0
261	1,2,3,4,6,7,8-HEPTACHLORODIBENZO-P-DIOXIN	559	35822-46-9
262	PHOSPHINE	557	7803-51-2
263	TRICHLOROBENZENE	556	12002-48-1
264	2,6-DINITROTOLUENE	555	606-20-2
265	FLUORIDE ION	550	16984-48-8
266	PENTAERYTHRITOL TETRANITRATE	549	78-11-5
267	1,2,3,4,6,7,8-HEPTACHLORODIBENZOFURAN	549	67562-39-4
268	1,3-DICHLOROPROPENE, TRANS-	548	10061-02-6
269	ACRYLONITRILE	544	107-13-1

270	BIS(2-ETHYLHEXYL)ADIPATE	543	103-23-1
271	CARBAZOLE	541	86-74-8
272	2-CHLOROANILINE	539	95-51-2
273	METOLACHLOR	539	51218-45-2
274	1,2-DICHLOROETHENE, CIS-	539	156-59-2
275	1,2,3-TRICHLOROPROPANE	537	96-18-4

Substances were assigned the same rank when two (or more) substances received equivalent total point scores.

CAS RN= Chemical Abstracts Service Registry Number

Top of Page

11/11

Contact Information

Further information can be obtained by contacting the ATSDR Information Center at:

Agency for Toxic Substances and Disease Registry Division of Toxicology and Human Health Sciences 1600 Clifton Road NE, Mailstop F-57 Atlanta, GA 30329

Phone: 1-800-CDC-INFO 888-232-6348 (TTY)

Email: Contact CDC-INFO (https://www.cdc.gov/cdc-info/requestform.html)

Page last reviewed: August 10, 2017

ATTACHMENT B ACCIDENT/INCIDENT REPORTING LOG



HydroTech Environmental ENGINEERING AND GEOLOGY, DPC

NYC Office 15 Ocean Avenue, Suite 2B Brooklyn, New York 11225 T (718) 636-0800 ; F (718) 636-0900 Long Island Office 77 Arkay Drive, Suite K Hauppauge, New York 11788 T (631) 462-5866 ; F (631) 462-5877

WWW.HYDROTECHENVIRONMENT AL.COM

Accident / Incident Reporting Log					
Unit:	Chartering Organization:				
	INFORMA	ATION ON PERSON I	N CHARGE OF	THE GROUP	
Name:					
Address:					
Phone numbers:	Home:	V	Vork:		
	Fax:	E	-Mail:		
		INFORMATION (ON THE INCIDE	NT	
Nature of the act	ivity:				
Place of the activ	vity:				
Date of the incid	ent:		Time of the inc	cident:	
Exact location of	the incident:				
Weather Condition	ons (if applicable):				
Name of Person	in charge at the time:				
	Description of incident (if machinery involved, list owner and operator and details on incident)				
Witness Name:		Home Phone:		Work Phone:	
Witness Name:		Home Phone:		Work Phone:	
	COMPLETE ON	LY IF THIS INCIDENT	T WAS REPORT	ED TO THE NYPD or FDNY	
Station Name, N	umber:				
Station Address:					
Name and Phone	e Number of Officer in C	Charge:			



INFORM/

Address:

damage

Phone Numbers:

Please describe nature of injury or property

Name:

HydroTech Environmental ENGINEERING AND GEOLOGY, DPC

NYC Office 15 Ocean Avenue, Suite 2B Brooklyn, New York 11225 T (718) 636-0800 ; F (718) 636-0900

14 1		31	·	
	_			
	V	WOIK.		
	1	Nork:		
-				
WWW.HYDROTECHEN	VIKONMENTAL	COIVI		
MATAL HADDOTECHEN	VIDONIMENT AL	COM		
718) 636-0900	T (631) 462-5866; F (631) 462-5877			
ork 11225				
Suite 2B		77 Arkay Drive, Suite K		
e		Long Island Office		

Complete if applicable:

Name of doctor consulted:

Phone:

Complete if applicable:

Name and address of hospital or clinic:

Phone:

This report must be signed by person in charge of Site Operations at time of incident including Site Supervisor, or Project Manager or Site Safety officer

REF	PORTING DETAILS
	Print full name:

Position:

Home:

Street Address:

Town, State, Zip:

Telephone (Home)

Signature:

Fax:

Email:

Date:

(work)

Appendix B CAMP

COMMUNITY AIR MONITORING PLAN (CAMP)

1760 Boone Avenue Block 3015, Lot 50, 56 & 110 Bronx, New York

1. Introduction

The Community Air Monitoring Plan (CAMP) has been prepared to monitor the air quality during the intrusive activities proposed as a part of the Remedial Investigation (RI) activities at the property located at 55 Eckford Street in Greenpoint section of Brooklyn, NY. Levels of VOCs and dust in the air will be monitored continuously and periodically utilizing a Photo Ionization Detector (PID) and Real-Time Particulate Dust Tracker, respectively. For this investigation, the PID will be calibrated at the beginning of each day to the compound isobutylene, which is published by the manufacturer. The PID has a minimum detection limit of 0.1 parts per million (ppm). The Dust Tracker provides real-time measurement based on 90° light scattering. The Dust Tracker has a minimum detection limit of 0.001 mg/m³.

Continuous real-time air monitoring for VOCs and particulate levels at the perimeter of the exclusion zone or work area will be performed for all ground intrusive activities. Ground intrusive activities include, but are not limited to the installation of soil borings, monitoring wells and soil vapor probes.

Periodic monitoring for VOCs will be performed during non-intrusive activities such as the collection of soil samples, the collection of groundwater samples from monitoring wells. For instance, periodic monitoring during sample collection will consist of taking a reading upon arrival at a sample location, monitoring while opening a well cap or overturning soil, monitoring during well bailing/purging, and taking a reading prior to leaving a sample location. Depending upon the proximity of potentially exposed individuals, continuous monitoring may be performed during sampling activities. Examples of such situations include groundwater sampling at wells on the curb of a busy urban street, in the midst of a public park, or adjacent to a school or residence. Exceedances of action levels observed during performance of the Community Air Monitoring Plan (CAMP) will be reported to the NYSDEC and recorded in a field daily log. A summary of daily logs/reports will be provided in the Remedial Investigation Report (RIR).

2. VOCs Monitoring, Response Levels And Actions

VOCs will be monitored at the downwind perimeter of the immediate work area (i.e., the exclusion zone) on a continuous basis during invasive work. Upwind concentrations will be measured at the start of each workday and periodically thereafter to establish background conditions. The monitoring work will be performed using a PID, which will be calibrated at least daily for to the compound isobutylene. The PID will be capable of calculating 15-minute running average concentrations, which will be compared to the levels specified below.

If the ambient air concentration of total organic vapors at the downwind perimeter of the work area or exclusion zone exceeds 5 parts per million (ppm) above background for the 15-minute average, work activities will be temporarily halted and monitoring continued. If the total organic vapor level readily decreases (per instantaneous readings) below 5 ppm over background, work activities will resume with continued monitoring.

If total organic vapor levels at the downwind perimeter of the work area or exclusion zone persist at levels in excess of 5 ppm over background but less than 25 ppm, work activities will be halted, the source of vapors identified, corrective actions taken to abate emissions, and monitoring continued. After these steps, work activities will resume provided that the total organic vapor level 200-feet downwind of the exclusion zone or half the distance to the nearest potential receptor or residential/commercial structure, whichever is less - but in no case less than 20-feet - is below 5 ppm over background for the 15-minute average.

Activities will be shut down if the organic vapor level at the perimeter of the work area is above 25 ppm.

All 15-minute readings must be recorded in a daily field log. Instantaneous readings, if any, used for decision purposes will also be recorded.

3. PM Monitoring, Response Levels And Actions

Particulate concentrations will be monitored continuously at the downwind perimeters of the exclusion zone at temporary particulate monitoring stations. The particulate monitoring will be performed using a Dust Tracker real-time monitoring equipment capable of measuring particulate matter less than 10 micrometers in size (PM-10) and capable of integrating over a period of 15 minutes (or less) for comparison to the airborne particulate action level. The equipment will be equipped with an audible alarm to indicate exceedance of the action level. In addition, fugitive dust migration should be visually assessed during all work activities.

If the downwind PM-10 particulate level is 100 micrograms per cubic meter (mcg/m³) greater than background (upwind perimeter) for the 15-minute period or if airborne dust is observed leaving the work area, then dust suppression techniques will be employed. Work will continue with dust suppression techniques provided that downwind PM-10 particulate levels are not 150 mcg/m³ or greater above the upwind level and provided that no visible dust is migrating from the work area.

If, after implementation of dust suppression techniques, downwind PM-10 particulate levels are 150 mcg/m³ or greater above the upwind level, work will be stopped and a re-evaluation of activities initiated. Work will resume provided that dust suppression measures and other controls are successful in reducing the downwind PM-10 particulate concentration to within 150 mcg/m³ of the upwind level and in preventing visible dust migration. All readings will be recorded in a daily field log.

Appendix C Sample Boring Log



Boring No.:

Drilling Method:

HydroTech Environmental ENGINEERING AND GEOLOGY, DPC

NYC Office 15 Ocean Avenue, Suite 2B Brooklyn, New York 11225 T (718) 636-0800 ; F (718) 636-0900

Long Island Office 77 Arkay Drive, Suite K Hauppauge, New York 11788 T (631) 462-5866; F (631) 462-5877 **Soil Probe** Log

WWW.HYDROTECHENVIRONMENTAL.COM

Job No: Date: xx/xx/xxxxPage: 1 of 1 **XXXXXX**

ABCD, EF, GH Location:

Sampling Interval: 2 feet

SP-x Sampling Method: Grab

Direct Push Driller:

Total Depth: 12 feet Depth to Water:

USCS SYMBOLS

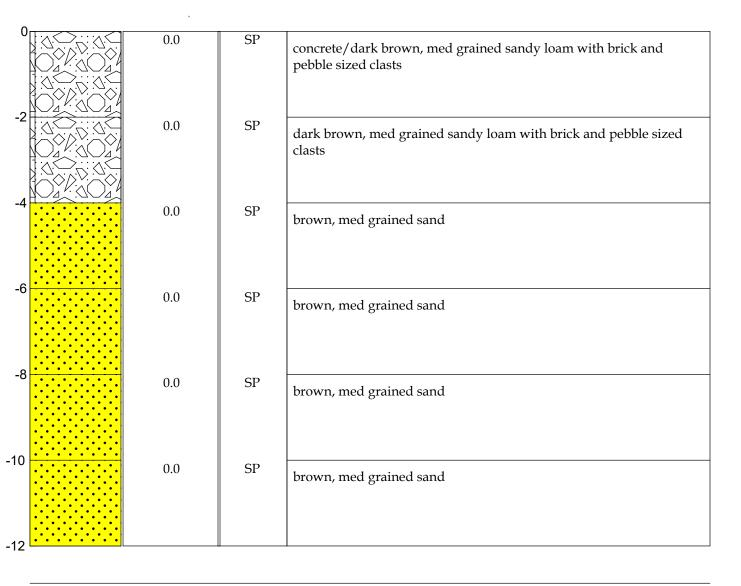
GW - Well Graded Gravel SW - Well Graded Sand ML - Inorganic Silt / Sandy Silt CH - Inorganic Clay, High Plastic

GP - Poorly Graded Gravel SP - Poorly Graded Sand CL - Inorganic Clays/Sandy Clay OH - Organic Silt / Clay PT - Peat/High Organics

GM - Silty Gravel SM - Silty Sand OL - Inorganic Silts/Organic Silty Clay

GC - Clayey Gravel SC - Clayey Sand MH- Elastic Silts

Depth Below Grade and Lithology	PID Reading (ppm)	USCS	Soil Description
---------------------------------------	-------------------	------	------------------



Appendix D Groundwater Monitoring Well Construction Diagram

HYDRO TECH ENVIRONMENTAL CORP.

36

MAIN OFFICE: 2171 JERICHO TURNPIKE, SUITE 345 COMMACK, NEW YORK 11725

NYC OFFICE:

PHONE: (631) 462-5866 FAX: (631) 462-5877

1111 FULTON STREET, SECOND FLOOR BROOKLYN, NEW YORK 11238 WELL CONSTRUCTION LOG

Job No: _ Location: _		Date:			Page: 1 OF 1
Well Number:	<u>MW-1</u>		Screen Size:	0.010"	
Drilling Method:	DIRECT PUSH		Screen Interval:	20.00'	
Total Depth:	28'		Diameter:	1"	
Depth to Water:	14.71"		Riser Length:	8'	

Depth to Water: 14.71"					Riser Length: <u>8'</u>
Manhole Size: <u>5"</u>					Sand Size: <u>#2</u>
Depth Below Grade (ft.)	w Sample Well Construction				n Description
2					
4			Riser		5" Manhole Cover
6		Native Soil	, iš		0' - 7.00' - Native Soil
8		, ,,,,,,,,,,,,,,,,,,,,,,,,,,,,,,,,,,,,,			7' - 8.00' - Bentonite Seal □ 8' - 28.00' - #2 Sand
10					8
12				400	0' - 8.00' - Riser 8' - 28.00' - Screen
14			1		
16		SAND	`	SAND	
18		#2 \$	Screening	#2 S	
20					
22					
24					
26					
28					
30		-			
32					
34					

Appendix E QAPP

QUALITY ASSURANCE PROJECT PLAN

1760 Boone Avenue

Block 3015, Lot 50, 56 & 110

Bronx, New York

Table of Contents

1.0 Introduction	2
2.0 Project Objective and Scope of Work	2
3.0 Sampling Procedures, Decontamination Methods and Data Quality Usability Objectives	
3.1 Soil sampling	2
3.2 Groundwater Sampling	
3.3 Soil Vapor Sampling	
3.4 Decontamination Methods	
3.5 Quality Assurance and Quality Usability Objectives	
3.6 General Q/QC Considerations	

Tables

- 1. Sampling and Analytical Method Requirements for Soil
- 2. Sampling and Analytical Method Requirements for Groundwater
- 3. Sampling and Analytical Method Requirements for Soil Vapor

Attachments

- A. USEPA Low Flow Sampling Protocol
- B. Guidelines and Protocols for PFOA Sampling
- C. Groundwater Sampling/Purge Log
- D. Resumes of Key Personnel involved in this Project
- E. Sample Chain of Custody Form
- F. Conventional Laboratory QA/QC

1.0 Introduction

This Quality Assurance Project Plan (QAPP) has been prepared for the samples to be collected in accordance with the Remedial Investigation Work Plan (RIWP) developed for the property located at 1760 Boone Avenue in Bronx, NY. The intent of the QAPP is to ensure that (1) proper equipment handling and maintenance is followed, (2) cross-contamination between sampling locations does not occur, (3) standard number of quality control replicate environmental samples are obtained, (4) proper procedures for samples custody are performed and (5) data review, validation and verification requirements are complete.

All related portions of the fieldwork will be performed, at a minimum, in accordance with acceptable industry standards. These acceptable industry standards include, but are not limited to, the ASTM Standard Guide for Phase II Environmental Site Assessments (E 1903-97) and the New York State Department of Environmental Conservation (NYSDEC) Bureau of Spill Prevention & Response Sampling Guidelines and Protocols, March 1991 and NYSDEC DER-10, Technical Guidance for Site Investigation and Remediation, May 2010, 6 NYCRR Subpart 360.

2.0 Project Objective and Scope of Work

The objective of the investigation as set forth in the RIWP is to characterize the vertical and horizontal delineation of contamination beneath the Site and determine the groundwater flow beneath the Site. This investigation will be performed in accordance to the New York State Department of Environmental Conservation (NYSDEC) requirements under the NYS Brownfield Cleanup Program (BCP) and in compliance with the NYSDEC DER-10 Technical Guidance for Site Investigation and Remediation (May 2010), New York State Department of Health (NYSDOH) Guidance for evaluating Soil Vapor Intrusion in the State of NY (October 2006) and other acceptable industry standards.

To meet the above objectives a total of twelve (12) soil probes, six (6) monitoring wells, and seven (7) soil vapor probe sampling points will be installed and sampled during this investigation. Soil boring and monitoring well installation, construction, and development shall conform to NYCRR Part 360.

3.0 Sampling Procedures, Decontamination Methods and Data Quality Usability Objectives

3.1 Soil Sampling

Soil samples will be collected from twelve (12) soil borings designated as SP-10 through SP-21. All soil samples will be obtained at 2-foot intervals utilizing a 4-foot or 5-foot long Macro Core sampler fitted with dedicated acetate liners. The location of the soil probes is provided in **Figure 7** of the RIWP.

At minimum two (2) soil samples will be collected from each of the soil probes for lab analysis and will consist of the 2-foot interval below surface grade and the 2-foot sample above bedrock. A third sample will be collected from a soil sample above the groundwater interface if it exhibits a considerable level of hydrocarbons based upon the field screening results. A sample will also be collected from the historic fill layer, if fill material was not intercepted in any of the prior two samples.

Each soil sample will be placed directly into pre-cleaned containers provided by the laboratory samples from select soil probes. Sample containers will be labeled and placed in a cooler filled with ice and maintained at 4 degrees Celsius. Each sample will be transmitted under proper chain of custody procedures to a NYSDOH ELAP-certified laboratory for analysis. **Table 1** provides the sample containers, volumes, test methods, preservation techniques, reporting limits and holding times for soil samples.

3.2 Groundwater Sampling

Groundwater samples will be obtained from the new six (6) monitoring wells designated as MW-1 to MW-6 that will be installed during the investigation. Groundwater samples will be collected utilizing a low flow pump fitted with dedicated polyethylene tubing. Initially, each monitoring well will be purged prior to sampling. Purging and sampling of the monitoring wells will be conducted according USEPA's Region 1 Low-Stress (Low Flow) Purging and Sampling Procedure for the Collection of Groundwater Samples from Monitoring Wells (EQASOP #GW4, Rev.

September 19, 2017) utilizing a portable water quality meter YSI-6820, which utilizes an in-line flow cell for water quality indicator measurements (the USEPA's Region 1 Low-Stress (Low Flow) Purging and Sampling Procedure for the Collection of Groundwater Samples from Monitoring Wells guidance is provided in Attachment A). Groundwater will be purged at a low flow rate of less than 500 milliliter per minute (mL/min) until water quality indicator parameters including pH, temperature, specific conductivity, oxidation reduction potential, dissolved oxygen and turbidity are stabilized within the specified confidence limits for three consecutive readings:

- pH (±1 unit),
- Dissolved Oxygen (10% for values exceeding 5 mg/L or considered stabilized if less than 5 mg/L),
- Specific Conductance (3%),
- ORP (±10 millivolts),
- Temperature (3%), and
- Turbidity (10% for values exceeding 5 NTU or considered stabilized if less than 5 NTU).

During this low flow sampling from each monitoring well, the use of any equipment, materials or sampling jars that are known to contain Perfluorinated Compounds (PFCs) or polytetrafluoroethylene (PTFE) such as teflon tubing, low density polyethylene (LDPE) tubing or sample bottle cap liners should be prevented. Besides any contact with PFC waterproofed cloths or PFC containing materials such as aluminum foils and many food and drink packaging materials and should be avoided (Attachment B provides sampling guidelines and protocols for FPOA).

The sampling of each well will be performed once groundwater purging is completed. Attachment C provides a sample Groundwater Sampling/Purge Log. The location of the monitoring wells is provided in **Figure 7** of the RIWP.

Each groundwater sample will be placed directly into pre-cleaned containers provided by the laboratory. Sample containers will be labeled and placed in a cooler filled with ice and maintained at 4 degrees Celsius. Sample containers will be labeled and placed in a cooler filled with ice and maintained at 4 degrees Celsius. Each sample will be transmitted under proper chain of custody procedures to a NYSDOH ELAP-certified laboratory for analysis. **Table 2** provides the sample containers, volumes, test methods, preservation techniques, reporting limits and holding times for the groundwater samples.

3.3 Soil vapor sampling points

The seven (7) soil vapor probes designated as SV-7 through SV-13 and outdoor air samples OA-1 and OA-2 will be sampled utilizing in accordance with the New York State Department of Health (NYSDOH) Guidance for Evaluating Soil Vapor Intrusion in the State of New York October 2006. Soil vapor samples will be collected utilizing 6 liter precleaned, passivated, and evacuated whole air Summa[®] Canister. A 60-cm³ plastic syringe will be used to purge approximately 1 to 3 implant volumes (i.e. the volume of the sample probe and tube) prior to collecting the soil vapor samples. Each air sampling canister will then be connected to a flow control valve set to collect the 6-L sample over a period of 8 hours at a rate of less than 0.2 liter per minute.

The vapor samples will be transmitted under proper chain of custody procedures to a NYSDOH ELAP-certified laboratory for analysis. **Table 3** provides the sample containers, volumes, test methods, reporting limits and holding times for the soil vapor samples. The location of the soil vapor sampling location is provided in **Figure 7** of the RIWP.

3.4 Decontamination Procedures

During the field sampling, Paul Matli, who is a Project Manager (PM) and also the Quality Assurance Officer (QAO) at HydroTech Environmental Engineering and Geology, DPC will be responsible for monitoring the decontamination procedure of every piece of sampling equipment prior to each use by field personnel. The following procedure will be implemented during the decontamination process:

- Wipe clean and wash with Alconox®
- Potable water rinse
- Methanol rinse

- Deionized water rinse
- Air dry

All decontamination procedures will be performed in an area segregated from any sampling areas. Any rinsate from the decontamination area will be contained and placed in 55-gallons drums and properly disposed of.

3.5 Quality Assurance and Quality Control (QA/QC)

The following Quality Assurance (QA) and Quality Control (QC) samples will also be collected and analyzed.

- One trip blank per trip will be analyzed via EPA Method 8260
- One field blank (rinsate blank) for soil will be analyzed via EPA Method 8260, EPA Method 8270, EPA
 Method 8081, EPA Method 8151, EPA Method 8082, EPA Method 6010 and EPA Method 7471 and also for
 EPA Method 8270D SIM and Modified EPA Method 537.
- One field blank (rinsate blank) for groundwater will be analyzed via EPA Method 8260, EPA Method 8270, EPA Method 8081, EPA Method 8151, EPA Method 8082, EPA Method 6010, EPA Method 7471 and also EPA Method 8270D SIM and Modified EPA Method 537m.
- One field blank for groundwater will be analyzed for Modified EPA Method 537.

Matrix Spike (MS) and Matrix Spike Duplicate (MSD) samples will also be collected and analyzed.

- One MS soil sample and one MSD soil sample will be analyzed via EPA Method 8260, EPA Method 8270, EPA Method 8081, EPA Method 8151, EPA Method 8082, EPA Method 6010 and EPA Method 7471, and also for EPA Method 8270 and EPA Method 537.
- One MS groundwater sample and one MSD groundwater sample will be analyzed via EPA Method 8260, EPA Method 8270, EPA Method 8081, EPA Method 8151, EPA Method 8082, EPA Method 6010, EPA Method 7471 and also EPA Method 8270D SIM and Modified EPA Method 537m.

Tables 1, Table 2 and Table 3 provide the sampling and analytical Method Requirements along with a summary of anticipated QA/QC for soil, groundwater and vapor/air.

3.6 General QA/QC Considerations

The soil and groundwater samples and the soil vapor samples will be managed as per the following protocols:

- HydroTech PM and QAO (Dorina Aliu) shall perform field audits to verify compliance with the RIWP and
 identify corrective measures where problems are identified. A resume for Dorina Aliu is included in
 Attachment D
- Samples will be labeled and logged in a monitor notebook and Chain of Custody upon collection including sampler name, sampling identification, date and time of sample collection and sampling depth, sampling methods and devices.
- In the field, samples will be the responsibility of, and will stay with, the HydroTech field geologist (Paul I. Matli).
- Once samples have been collected they are returned to HydroTech office and logged in for temporary storage under a proper Chain of Custody. **Attachment E** provides a sample chain of custody form.
- Soil samples will be refrigerated to maintain a temperature at a maximum 4 degrees Celsius.
- HydroTech staff will be then responsible for transporting samples to State-certified (ELAP) laboratory for analysis under a proper Chain of Custody.
- Laboratory personnel will record the date and time of samples arrival at the lab and ensure that all holding times for each matrix and analysis will be met.
- After samples are analyzed, laboratory information is added to the label.
- The Sample Chain of Custody form will be used to record all transport and storage information.
- Samples analytical data report will undergo QA/QC performed by a laboratory QA officer who checks each data sheet for precision, missing or illegible information, errors in calculation and values outside of the expected range. A minimum of five percent of the total of a given type of sample shall be devoted to internal

QC checks. These checks are designed to insure accuracy in the sampling procedure and the analytical methods and include blanks, duplicates, matrix spikes reference standards and performance evaluation samples. **Attachment F** provides a conventional lab QA/QC procedures associated with soil samples and analysis.

- The Laboratory data packages will conform to the Analytical Services Protocols (ASP) Category B
 Deliverables in accordance to NYSDEC DER-10 Appendix 2B.
- To ensure that data quality objectives are met, HydroTech QAO will assess data precision, accuracy, degree of representation, comparability and completeness of samples and data. This is primarily accomplished in the evaluation of data together with field notes and sampling logs. In order to ensure that crosscontamination between sampling locations did not occur, each piece of detection and reporting limits shall allow for comparison with soil quality standards.
- All deficiencies identified by HydroTech PM during the performance of field audits or evaluation of the data will be immediately reported to the field Geologist, and the NYSDEC. In addition to identifying deficiencies, the HydroTech PM is responsible for recommending corrective actions.
- The analytical data generated from this project will be provided in an electronic format in accordance with NYSDECs DER-10 Section 1.15. Specifically, the final reports shall be in an electronic format that complies with the NYSDEC's Electronic Document Standards (EDS).
- A Category B deliverable is required and a Data Usability Summary Report (DUSR) will be prepared. The DUSR will include all data and answer the following questions:
 - Is the data package complete as defined under the requirements for the most current DEC ASP Category B or USEPA CLP data deliverables?
 - 2. Have all holding times been met?
 - 3. Do all the QC data; blanks, instrument tunings, calibration standards, calibration verifications, surrogate recoveries, spike recoveries, replicate analyses, laboratory controls and sample data fall within the protocol required limits and specifications?
 - 4. Have all of the data been generated using established and agreed upon analytical protocols?
 - 5. Does an evaluation of the raw data confirm the results provided in the data summary sheets and quality control verification forms?
 - 6. Have the correct data qualifiers been used and are they consistent with the most current DEC ASP?
 - 7. Have any quality control (QC) exceedances been specifically noted in the DUSR and have the corresponding QC summary sheets from the data package been attached to the DUSR?
- All validated data will be reviewed by Donald C. Anné, an independent QAO of the laboratory who is responsible of generating a data usability analysis. This analysis shall consist of (1) an assessment to determine if the data quality objectives were met; (2) evaluation of field duplicate results to indicate the samples are representative; (3) comparison of the results of trip blanks and methods blanks with full data sets to provide information concerning contaminants that may have been introduced during sampling, shipping or analyzing; (4) evaluation of matrix effects to assess the performance of the analytical method with respect to sample matrix, and determine whether the data have been biased high or low due to matrix effects. A Data Usability Summary Report (DUSR) will be prepared and provided in an electronic format in accordance to NYSDEC DER-10 Appendix 2B and in compliance with the NYSDEC's Electronic Document Standards (EDS). A resume for Donald C. Anné is included in **Attachment D.**
- Field investigation will be performed under the full oversight of Tarek Z. Khouri, a NYS registered professional engineer. A resume for Tarek Z. Khouri is included in **Attachment D**.

Table 1: Sampling & Analytical Method Requirements - Soil Samples

(4)		Minimum		Sample	Analytical	Lab Reporting	Technical	
Soil Matrix ⁽¹⁾ Parameters		Sample Volume	Sample Container	Preservation	Method	Limit	Holding Time	
Sample ID								
	TCL VOCs	120 ml + 2 OZ	2 oz. clear wide-mouth glass with Teflon lined septum + 40 ml methanol vial with Teflon lined cap + 40 ml DI water vial with Teflon lined cap + 40 ml unpreserved vial with Teflon lined cap	Cool to 4 °C ⁽²⁾	EPA Method 8260	Compound Specific (0.001-0.05 mg/Kg)	14 days	
	TCL SVOCs	8 OZ	8 oz. clear wide-mouth glass with Teflon lined septum	Cool to 4 °C	EPA Method 8270	Compound Specific (0.065-0.250 mg/Kg)	14 days	
	TAL Metals	8 OZ	8 oz. clear wide-mouth glass with Teflon lined septum	Cool to 4 °C	EPA Method 6010/EPA 7470 for Mercury	Compound Specific (0.05-10 mg/Kg)	6 months/ Chromium Hexavalent 24 hours/Mercury 28 days	
SB-10 to SB-21 & Matrix Spike / Matrix	Herbicides/ Pesticides	8 OZ	8 oz. clear wide-mouth glass with Teflon lined septum	Cool to 4 °C	EPA Methods 8082/8151	Compound Specific (0.005-0.02 mg/Kg)	14 days	
Spike Duplicate	PCBs	8 OZ			Compound Specific (0.025 mg/Kg)	14 days		
	1,4 Dioxine	500 mL	4 oz. clear glass	Cool 4°C	EPA Method 8270	0.1 mg/Kg	14 days	
	21 Target PFOAs	5g	40 ml VOC vial + Bisulfate	Cool 4°C	EPA Method 537	0.001 mg/Kg	14 days	
	TCL VOCs	120 ml	40 ml VOC vial with Teflon lined cap	1:1 HCL to pH<2 Cool to 4 °C	EPA Method 8260	Compound Specific (0.2-10 µg/L)	14 days	
	TCL SVOCs	1 liter	Amber glass with Teflon lined cap	Cool to 4 °C	EPA Method 8270	Compound Specific (2-20 μg/L)	7 days	
Field Blank	TAL Metals	500 ml	500 ml Poly cup with Teflon lined cap	HNO3 to pH<2 Cool to 4 °C	EPA Method 6010/EPA 7470 for Mercury	Compound Specific (2-20 µg/L)	6 months/ Chromium Hexavalent 24 hours/Mercury 28 days	
	Herbicides/ Pesticides	1 liter	Amber glass with Teflon lined cap	Cool to 4 °C	EPA Methods 8082/8151	Compound Specific (0.01-0.1 µg/L)	7 days	
	PCBs	1 liter	Amber glass with Teflon lined cap	Cool to 4 °C	EPA Method 8081	Compound Specific (0.05 μg/L)	7 days	
	1,4 Dioxine	1 liter	Amber glass with Teflon lined cap	Cool to 4 °C	EPA Method 8270D SIM	Compound Specific (≤0.35 μg/L)	7 days	
	21 Target PFOAs	500	500 ml ml HDPE or polypropylene	Cool to 4 °C	Modified EPA Method 537m	Compound Specific (≤2 ng/L)	14 days	
Trip Blank	TCL VOCs	80 ml	40 ml VOC vial with Teflon lined cap	1:1 HCL to pH<2 Cool to 4 °C	EPA Method 8260	Compound Specific (0.2-10 µg/L)	14 days	

 $^{^{(\!1\!)}}$ Analytical Services Protocols (ASP) Deliverables Package Category B.

^{(2)...}If samples are not delivered to the lab with 48 hours after collection, the 40 ml DI Water vials should be preserved in a frozen condition following sampling

Table 2: Sampling & Analytical Method Requirements - Groundwater Samples

Groundwater Matrix ⁽¹⁾	Parameters	Minimum Sample Volume	Sample Container	Sample Preservation	Analytical Method	Lab Reporting Limit	Technical Holding Time
Sample ID							
	TCL VOCs	120 ml	40 ml VOC vial with Teflon lined cap	1:1 HCL to pH<2 Cool to 4 °C	EPA Method 8260	Compound Specific (0.2-10 μg/L)	14 days
	TCL SVOCs	1 liter	Amber glass with Teflon lined cap	Cool to 4 °C	EPA Method 8270	Compound Specific (2-20 µg/L)	7 days
MW-1 to MW-6	TAL Metals	500 ml	500 ml Poly cup with Teflon lined cap	HNO3 to pH<2 Cool to 4 °C	EPA Method 6010/EPA 7470 for Mercury	Compound Specific (2-20 µg/L)	6 months/ Chromium Hexavalent 24 hours/Mercury 28 days
Matrix Spike /Matrix Spike Duplicate	Herbicides/ Pesticides	1 liter	Amber glass with Teflon lined cap	Cool to 4 °C	EPA Methods 8082/8151	Compound Specific (0.01-0.1 µg/L)	7 days
& & Field Blank	PCBs	1 liter	Amber glass with Teflon lined cap	Cool to 4 °C	EPA Method 8081	Compound Specific (0.05 μg/L)	7 days
	1,4 Dioxine	1 liter	Amber glass with	Cool to 4 °C	EPA Method 8270D SIM	Compound Specific (≤0.28 μg/L)	7 days
	Perfluorooctanoic acid (PFOA) and other perfluorinated	500	500 ml ml HDPE or polypropylene	Cool to 4 °C	Modified EPA Method 537m	Compound Specific (≤2 ng/L)	14 days
Trip Blank	TCL VOCs	80 ml	40 ml VOC vial with Teflon lined cap	1:1 HCL to pH<2 Cool to 4 °C	EPA Method 8260	Compound Specific (0.5-20 µg/L)	14 days

 $^{^{((1)}....}$ Analytical Services Protocols (ASP) Deliverables Package Category B.

Table 3: Sampling & Analytical Method Requirements - Vapor/Air Samples

Vapor/Air Matrix	Parameters	No. of Samples	Minimum Sample Volume	Sample Container	Sample Preservation	Analytical Method	Lab Reporting Limit	Technical Holding Time	
Sample ID									
SV-7 - SV -13	VOCS	6	6 L	Summa® Canister	NA	TO + 15	Compound Specific (1-20 μg/m³)	30 days	
Outdoor Air (OA-1 and OA-2)	VOCs	2	6 L	Summa® Canister	NA	TO + 15	Compound Specific (1-20 μg/m³)	30 days	

ATTACHMENT A

USEPA LOW FLOW SAMPLING PROTOCOL

U.S. ENVIRONMENTAL PROTECTION AGENCY REGION I

LOW STRESS (low flow) PURGING AND SAMPLING PROCEDURE FOR THE COLLECTION OF GROUNDWATER SAMPLES FROM MONITORING WELLS

Quality Assurance Unit
U.S. Environmental Protection Agency – Region 1
11 Technology Drive
North Chelmsford, MA 01863

The controlled version of this document is the electronic version viewed on-line only. If this is a printed copy of the document, it is an uncontrolled version and may or may not be the version currently in use.

This document contains direction developed solely to provide guidance to U.S. Environmental Protection Agency (EPA) personnel. EPA retains the discretion to adopt approaches that differ from these procedures on a case-by-case basis. The procedures set forth do not create any rights, substantive or procedural, enforceable at law by party to litigation with EPA or the United States.

Prepared by:		
(Robert Reinhart, Quality Assurance Unit)	Date	
Approved by:		
(John Smaldone, Quality Assurance Unit)	Date	

Revision Page

Date	Rev	Summary of changes	Sections		
	#				
7/30/96	1	Finalized			
01/19/10	2	Updated	All sections		
3/23/17	3	Updated	All sections		
9/20/17 4		Updated	Section 7.0		

Table of Contents

1.0	USE OF TERMS	4
2.0	SCOPE & APPLICATION	5
3.0	BACKGROUND FOR IMPLEMENTATION	6
4.0	HEALTH & SAFETY	7
5.0	CAUTIONS	7
6.0	PERSONNEL QUALIFICATIONS	9
7.0	EQUIPMENT AND SUPPLIES	9
8.0	EQUIPMENT/INSTRUMENT CALIBRATION	. 13
9.0	PRELIMINARY SITE ACTIVITIES (as applicable)	. 13
10.0	PURGING AND SAMPLING PROCEDURE	. 14
11.0	DECONTAMINATION	. 19
12.0	FIELD QUALITY CONTROL	. 21
13.0	FIELD LOGBOOK	. 21
14.0	DATA REPORT	. 22
15.0	REFERENCES	. 22
APPE	NDIX A	. 24
PEI	RISTALTIC PUMPS	. 24
APPE	NDIX B	. 25
SU	MMARY OF SAMPLING INSTRUCTIONS	. 25
Lov	v-Flow Setup Diagram	. 29
APPE	NDIX C	. 30
WE	ELL PURGING-FIELD WATER QUALITY MEASUREMENTS FORM	30

Page 4 of 30

1.0 USE OF TERMS

Equipment blank: The equipment blank shall include the pump and the pump's tubing. If tubing is dedicated to the well, the equipment blank needs only to include the pump in subsequent sampling rounds. If the pump and tubing are dedicated to the well, the equipment blank is collected prior to its placement in the well. If the pump and tubing will be used to sample multiple wells, the equipment blank is normally collected after sampling from contaminated wells and not after background wells.

<u>Field duplicates</u>: Field duplicates are collected to determine precision of the sampling procedure. For this procedure, collect duplicate for each analyte group in consecutive order (VOC original, VOC duplicate, SVOC original, SVOC duplicate, etc.).

<u>Indicator field parameters</u>: This SOP uses field measurements of turbidity, dissolved oxygen, specific conductance, temperature, pH, and oxidation/reduction potential (ORP) as indicators of when purging operations are sufficient and sample collection may begin.

<u>Matrix Spike/Matrix Spike Duplicates</u>: Used by the laboratory in its quality assurance program. Consult the laboratory for the sample volume to be collected.

<u>Potentiometric Surface</u>: The level to which water rises in a tightly cased well constructed in a confined aquifer. In an unconfined aquifer, the potentiometric surface is the water table.

QAPP: Quality Assurance Project Plan

SAP: Sampling and Analysis Plan

SOP: Standard operating procedure

<u>Stabilization</u>: A condition that is achieved when all indicator field parameter measurements are sufficiently stable (as described in the "Monitoring Indicator Field Parameters" section) to allow sample collection to begin.

<u>Temperature blank</u>: A temperature blank is added to each sample cooler. The blank is measured upon receipt at the laboratory to assess whether the samples were properly cooled during transit.

<u>Trip blank (VOCs)</u>: Trip blank is a sample of analyte-free water taken to the sampling site and returned to the laboratory. The trip blanks (one pair) are added to each sample cooler that contains VOC samples.

Page 5 of 30

2.0 SCOPE & APPLICATION

The goal of this groundwater sampling procedure is to collect water samples that reflect the total mobile organic and inorganic loads (dissolved and colloidal sized fractions) transported through the subsurface under ambient flow conditions, with minimal physical and chemical alterations from sampling operations. This standard operating procedure (SOP) for collecting groundwater samples will help ensure that the project's data quality objectives (DQOs) are met under certain low-flow conditions.

The SOP emphasizes the need to minimize hydraulic stress at the well-aquifer interface by maintaining low water-level drawdowns, and by using low pumping rates during purging and sampling operations. Indicator field parameters (e.g., dissolved oxygen, pH, etc.) are monitored during purging in order to determine when sample collection may begin. Samples properly collected using this SOP are suitable for analysis of groundwater contaminants (volatile and semi-volatile organic analytes, dissolved gases, pesticides, PCBs, metals and other inorganics), or naturally occurring analytes. This SOP is based on Puls, and Barcelona (1996).

This procedure is designed for monitoring wells with an inside diameter (1.5-inches or greater) that can accommodate a positive lift pump with a screen length or open interval ten feet or less and with a water level above the top of the screen or open interval (Hereafter, the "screen or open interval" will be referred to only as "screen interval"). This SOP is not applicable to other well-sampling conditions.

While the use of dedicated sampling equipment is not mandatory, dedicated pumps and tubing can reduce sampling costs significantly by streamlining sampling activities and thereby reducing the overall field costs.

The goal of this procedure is to emphasize the need for consistency in deploying and operating equipment while purging and sampling monitoring wells during each sampling event. This will help to minimize sampling variability.

This procedure describes a general framework for groundwater sampling. Other site specific information (hydrogeological context, conceptual site model (CSM), DQOs, etc.) coupled with systematic planning must be added to the procedure in order to develop an appropriate site specific SAP/QAPP. In addition, the site specific SAP/QAPP must identify the specific equipment that will be used to collect the groundwater samples.

This procedure does not address the collection of water or free product samples from wells containing free phase LNAPLs and/or DNAPLs (light or dense non-aqueous phase

Page 6 of 30

liquids). For this type of situation, the reader may wish to check: Cohen, and Mercer (1993) or other pertinent documents.

This SOP is to be used when collecting groundwater samples from monitoring wells at all Superfund, Federal Facility and RCRA sites in Region 1 under the conditions described herein. Request for modification of this SOP, in order to better address specific situations at individual wells, must include adequate technical justification for proposed changes. <u>All changes and modifications must be approved and included in a revised SAP/QAPP before implementation in field.</u>

3.0 BACKGROUND FOR IMPLEMENTATION

It is expected that the monitoring well screen has been properly located (both laterally and vertically) to intercept existing contaminant plume(s) or along flow paths of potential contaminant migration. Problems with inappropriate monitoring well placement or faulty/improper well installation cannot be overcome by even the best water sampling procedures. This SOP presumes that the analytes of interest are moving (or will potentially move) primarily through the more permeable zones intercepted by the screen interval.

Proper well construction, development, and operation and maintenance cannot be overemphasized. The use of installation techniques that are appropriate to the hydrogeologic setting of the site often prevent "problem well" situations from occurring. During well development, or redevelopment, tests should be conducted to determine the hydraulic characteristics of the monitoring well. The data can then be used to set the purging/sampling rate, and provide a baseline for evaluating changes in well performance and the potential need for well rehabilitation. Note: if this installation data or well history (construction and sampling) is not available or discoverable, for all wells to be sampled, efforts to build a sampling history should commence with the next sampling event.

The pump intake should be located within the screen interval and at a depth that will remain under water at all times. It is recommended that the intake depth and pumping rate remain the same for all sampling events. The mid-point or the lowest historical midpoint of the saturated screen length is often used as the location of the pump intake. For new wells, or for wells without pump intake depth information, the site's SAP/QAPP must provide clear reasons and instructions on how the pump intake depth(s) will be selected, and reason(s) for the depth(s) selected. If the depths to top and bottom of the well screen are not known, the SAP/QAPP will need to describe how the sampling depth will be determined and how the data can be used.

Stabilization of indicator field parameters is used to indicate that conditions are suitable for sampling to begin. Achievement of turbidity levels of less than 5 NTU, and stable drawdowns of less than 0.3 feet, while desirable, are not mandatory. Sample collection

Page 7 of 30

may still take place provided the indicator field parameter criteria in this procedure are met. If after 2 hours of purging indicator field parameters have not stabilized, one of three optional courses of action may be taken: a) continue purging until stabilization is achieved, b) discontinue purging, do not collect any samples, and record in log book that stabilization could not be achieved (documentation must describe attempts to achieve stabilization), c) discontinue purging, collect samples and provide full explanation of attempts to achieve stabilization (note: there is a risk that the analytical data obtained, especially metals and strongly hydrophobic organic analytes, may reflect a sampling bias and therefore, the data may not meet the data quality objectives of the sampling event).

It is recommended that low-flow sampling be conducted when the air temperature is above 32°F (0°C). If the procedure is used below 32°F, special precautions will need to be taken to prevent the groundwater from freezing in the equipment. Because sampling during freezing temperatures may adversely impact the data quality objectives, the need for water sample collection during months when these conditions are likely to occur should be evaluated during site planning and special sampling measures may need to be developed. Ice formation in the flow-through-cell will cause the monitoring probes to act erratically. A transparent flow-through-cell needs to be used to observe if ice is forming in the cell. If ice starts to form on the other pieces of the sampling equipment, additional problems may occur.

4.0 HEALTH & SAFETY

When working on-site, comply with all applicable OSHA requirements and the site's health/safety procedures. All proper personal protection clothing and equipment are to be worn. Some samples may contain biological and chemical hazards. These samples should be handled with suitable protection to skin, eyes, etc.

5.0 CAUTIONS

The following cautions need to be considered when planning to collect groundwater samples when the below conditions occur.

If the groundwater degasses during purging of the monitoring well, dissolved gases and VOCs will be lost. When this happens, the groundwater data for dissolved gases (e.g., methane, ethene, ethane, dissolved oxygen, etc.) and VOCs will need to be qualified. Some conditions that can promote degassing are the use of a vacuum pump (e.g., peristaltic pumps), changes in aperture along the sampling tubing, and squeezing/pinching the pump's tubing which results in a pressure change.

When collecting the samples for dissolved gases and VOCs analyses, avoid aerating the groundwater in the pump's tubing. This can cause loss of the dissolved gases and VOCs in

Page 8 of 30

the groundwater. Having the pump's tubing completely filled prior to sampling will avoid this problem when using a centrifugal pump or peristaltic pump.

Direct sun light and hot ambient air temperatures may cause the groundwater in the tubing and flow-through-cell to heat up. This may cause the groundwater to degas which will result in loss of VOCs and dissolved gases. When sampling under these conditions, the sampler will need to shade the equipment from the sunlight (e.g., umbrella, tent, etc.). If possible, sampling on hot days, or during the hottest time of the day, should be avoided. The tubing exiting the monitoring well should be kept as short as possible to avoid the sun light or ambient air from heating up the groundwater.

Thermal currents in the monitoring well may cause vertical mixing of water in the well bore. When the air temperature is colder than the groundwater temperature, it can cool the top of the water column. Colder water which is denser than warm water sinks to the bottom of the well and the warmer water at the bottom of the well rises, setting up a convection cell. "During low-flow sampling, the pumped water may be a mixture of convecting water from within the well casing and aquifer water moving inward through the screen. This mixing of water during low-flow sampling can substantially increase equilibration times, can cause false stabilization of indicator parameters, can give false indication of redox state, and can provide biological data that are not representative of the aquifer conditions" (Vroblesky 2007).

Failure to calibrate or perform proper maintenance on the sampling equipment and measurement instruments (e.g., dissolved oxygen meter, etc.) can result in faulty data being collected.

Interferences may result from using contaminated equipment, cleaning materials, sample containers, or uncontrolled ambient/surrounding air conditions (e.g., truck/vehicle exhaust nearby).

Cross contamination problems can be eliminated or minimized through the use of dedicated sampling equipment and/or proper planning to avoid ambient air interferences. Note that the use of dedicated sampling equipment can also significantly reduce the time needed to complete each sampling event, will promote consistency in the sampling, and may reduce sampling bias by having the pump's intake at a constant depth.

Clean and decontaminate all sampling equipment prior to use. All sampling equipment needs to be routinely checked to be free from contaminants and equipment blanks collected to ensure that the equipment is free of contaminants. Check the previous equipment blank data for the site (if they exist) to determine if the previous cleaning procedure removed the contaminants. If contaminants were detected and they are a concern, then a more vigorous cleaning procedure will be needed.

Page 9 of 30

6.0 PERSONNEL QUALIFICATIONS

All field samplers working at sites containing hazardous waste must meet the requirements of the OSHA regulations. OSHA regulations may require the sampler to take the 40 hour OSHA health and safety training course and a refresher course prior to engaging in any field activities, depending upon the site and field conditions.

The field samplers must be trained prior to the use of the sampling equipment, field instruments, and procedures. Training is to be conducted by an experienced sampler before initiating any sampling procedure.

The entire sampling team needs to read, and be familiar with, the site Health and Safety Plan, all relevant SOPs, and SAP/QAPP (and the most recent amendments) before going onsite for the sampling event. It is recommended that the field sampling leader attest to the understanding of these site documents and that it is recorded.

7.0 EQUIPMENT AND SUPPLIES

A. Informational materials for sampling event

A copy of the current Health and Safety Plan, SAP/QAPP, monitoring well construction data, location map(s), field data from last sampling event, manuals for sampling, and the monitoring instruments' operation, maintenance, and calibration manuals should be brought to the site.

B. Well keys.

C. Extraction device

Adjustable rate, submersible pumps (e.g., centrifugal, bladder, etc.) which are constructed of stainless steel or polytetrafluoroethylene (PTFE, i.e. Teflon®) are preferred. PTFE, however, should not be used when sampling for per- and polyfluoroalkyl substances (PFAS) as it is likely to contain these substances.

Note: If extraction devices constructed of other materials are to be used, adequate information must be provided to show that the substituted materials do not leach contaminants nor cause interferences to the analytical procedures to be used. Acceptance of these materials must be obtained before the sampling event.

Page 10 of 30

If bladder pumps are selected for the collection of VOCs and dissolved gases, the pump setting should be set so that one pulse will deliver a water volume that is sufficient to fill a 40 mL VOC vial. This is not mandatory, but is considered a "best practice". For the proper operation, the bladder pump will need a minimum amount of water above the pump; consult the manufacturer for the recommended submergence. The pump's recommended submergence value should be determined during the planning stage, since it may influence well construction and placement of dedicated pumps where water-level fluctuations are significant.

Adjustable rate, peristaltic pumps (suction) are to be used with caution when collecting samples for VOCs and dissolved gases (e.g., methane, carbon dioxide, etc.) analyses. Additional information on the use of peristaltic pumps can be found in Appendix A. If peristaltic pumps are used, the inside diameter of the rotor head tubing needs to match the inside diameter of the tubing installed in the monitoring well.

Inertial pumping devices (motor driven or manual) are not recommended. These devices frequently cause greater disturbance during purging and sampling, and are less easily controlled than submersible pumps (potentially increasing turbidity and sampling variability, etc.). This can lead to sampling results that are adversely affected by purging and sampling operations, and a higher degree of data variability.

D. Tubing

PTFE (Teflon®) or PTFE-lined polyethylene tubing are preferred when sampling is to include VOCs, SVOCs, pesticides, PCBs and inorganics. As discussed in the previous section, PTFE tubing should not be used when sampling for PFAS. In this case, a suitable alternative such as high-density polyethylene tubing should be used.

PVC, polypropylene or polyethylene tubing may be used when collecting samples for metal and other inorganics analyses.

Note: If tubing constructed of other materials is to be used, adequate information must be provided to show that the substituted materials do not leach contaminants nor cause interferences to the analytical procedures to be used. Acceptance of these materials must be obtained before the sampling event.

The use of 1/4 inch or 3/8 inch (inside diameter) tubing is recommended. This will help ensure that the tubing remains liquid filled when operating at very low pumping rates when using centrifugal and peristaltic pumps.

Page 11 of 30

Silastic tubing should be used for the section around the rotor head of a peristaltic pump. It should be less than a foot in length. The inside diameter of the tubing used at the pump rotor head must be the same as the inside diameter of tubing placed in the well. A tubing connector is used to connect the pump rotor head tubing to the well tubing. Alternatively, the two pieces of tubing can be connected to each other by placing the one end of the tubing inside the end of the other tubing. The tubing must not be reused.

E. The water level measuring device

Electronic "tape", pressure transducer, water level sounder/level indicator, etc. should be capable of measuring to 0.01 foot accuracy. Recording pressure transducers, mounted above the pump, are especially helpful in tracking water levels during pumping operations, but their use must include check measurements with a water level "tape" at the start and end of each sampling event.

F. Flow measurement supplies

Graduated cylinder (size according to flow rate) and stopwatch usually will suffice.

Large graduated bucket used to record total water purged from the well.

G. Interface probe

To be used to check on the presence of free phase liquids (LNAPL, or DNAPL) before purging begins (as needed).

H. Power source (generator, nitrogen tank, battery, etc.)

When a gasoline generator is used, locate it downwind and at least 30 feet from the well so that the exhaust fumes do not contaminate samples.

I. Indicator field parameter monitoring instruments

Use of a multi-parameter instrument capable of measuring pH, oxidation/reduction potential (ORP), dissolved oxygen (DO), specific conductance, temperature, and coupled with a flow-through-cell is required when measuring all indicator field parameters, except turbidity. Turbidity is collected using a separate instrument. Record equipment/instrument identification (manufacturer, and model number).

Transparent, small volume flow-through-cells (e.g., 250 mLs or less) are preferred. This allows observation of air bubbles and sediment buildup in the cell, which can interfere with the operation of the monitoring instrument probes, to be easily detected. A small volume

EQASOP-GW4 Region 1 Low-Stress (Low-Flow) SOP Revision Number: 4 Date: July 30, 1996

Revised: September 19, 2017 Page 12 of 30

cell facilitates rapid turnover of water in the cell between measurements of the indicator field parameters.

It is recommended to use a flow-through-cell and monitoring probes from the same manufacturer and model to avoid incompatibility between the probes and flow-through-cell.

Turbidity samples are collected before the flow-through-cell. A "T" connector coupled with a valve is connected between the pump's tubing and flow-through-cell. When a turbidity measurement is required, the valve is opened to allow the groundwater to flow into a container. The valve is closed and the container sample is then placed in the turbidimeter.

Standards are necessary to perform field calibration of instruments. A minimum of two standards are needed to bracket the instrument measurement range for all parameters except ORP which use a Zobell solution as a standard. For dissolved oxygen, a wet sponge used for the 100% saturation and a zero dissolved oxygen solution are used for the calibration.

Barometer (used in the calibration of the Dissolved Oxygen probe) and the conversion formula to convert the barometric pressure into the units of measure used by the Dissolved Oxygen meter are needed.

J. Decontamination supplies

Includes (for example) non-phosphate detergent, distilled/deionized water, isopropyl alcohol, etc.

K. Record keeping supplies

Logbook(s), well purging forms, chain-of-custody forms, field instrument calibration forms, etc.

L. Sample bottles

- M. Sample preservation supplies (as required by the analytical methods)
- N. Sample tags or labels
- O. PID or FID instrument

Page 13 of 30

If appropriate, to detect VOCs for health and safety purposes, and provide qualitative field evaluations.

P. Miscellaneous Equipment

Equipment to keep the sampling apparatus shaded in the summer (e.g., umbrella) and from freezing in the winter. If the pump's tubing is allowed to heat up in the warm weather, the cold groundwater may degas as it is warmed in the tubing.

8.0 EQUIPMENT/INSTRUMENT CALIBRATION

Prior to the sampling event, perform maintenance checks on the equipment and instruments according to the manufacturer's manual and/or applicable SOP. This will ensure that the equipment/instruments are working properly before they are used in the field.

Prior to sampling, the monitoring instruments must be calibrated and the calibration documented. The instruments are calibrated using U.S Environmental Protection Agency Region 1 *Calibration of Field Instruments (temperature, pH, dissolved oxygen, conductivity/specific conductance, oxidation/reduction [ORP], and turbidity),* March 23, 2017, or latest version or from one of the methods listed in 40CFR136, 40CFR141 and SW-846.

The instruments shall be calibrated at the beginning of each day. If the field measurement falls outside the calibration range, the instrument must be re-calibrated so that all measurements fall within the calibration range. At the end of each day, a calibration check is performed to verify that instruments remained in calibration throughout the day. This check is performed while the instrument is in measurement mode, not calibration mode. If the field instruments are being used to monitor the natural attenuation parameters, then a calibration check at mid-day is highly recommended to ensure that the instruments did not drift out of calibration. Note: during the day if the instrument reads zero or a negative number for dissolved oxygen, pH, specific conductance, or turbidity (negative value only), this indicates that the instrument drifted out of calibration or the instrument is malfunctioning. If this situation occurs the data from this instrument will need to be qualified or rejected.

9.0 PRELIMINARY SITE ACTIVITIES (as applicable)

Check the well for security (damage, evidence of tampering, missing lock, etc.) and record pertinent observations (include photograph as warranted).

Page 14 of 30

If needed, lay out a sheet of clean polyethylene for monitoring and sampling equipment, unless equipment is elevated above the ground (e.g., on a table, etc.).

Remove well cap and if appropriate measure VOCs at the rim of the well with a PID or FID instrument and record reading in field logbook or on the well purge form.

If the well casing does not have an established reference point (usually a V-cut or indelible mark in the well casing), make one. Describe its location and record the date of the mark in the logbook (consider a photographic record as well). All water level measurements must be recorded relative to this reference point (and the altitude of this point should be determined using techniques that are appropriate to site's DQOs.

If water-table or potentiometric surface map(s) are to be constructed for the sampling event, perform synoptic water level measurement round (in the shortest possible time) before any purging and sampling activities begin. If possible, measure water level depth (to 0.01 ft.) and total well depth (to 0.1 ft.) the day before sampling begins, in order to allow for re-settlement of any particulates in the water column. This is especially important for those wells that have not been recently sampled because sediment buildup in the well may require the well to be redeveloped. If measurement of total well depth is not made the day before, it should be measured after sampling of the well is complete. All measurements must be taken from the established referenced point. Care should be taken to minimize water column disturbance.

Check newly constructed wells for the presence of LNAPLs or DNAPLs before the initial sampling round. If none are encountered, subsequent check measurements with an interface probe may not be necessary unless analytical data or field analysis signal a worsening situation. This SOP cannot be used in the presence of LNAPLs or DNAPLs. If NAPLs are present, the project team must decide upon an alternate sampling method. All project modifications must be approved and documented prior to implementation.

If available check intake depth and drawdown information from previous sampling event(s) for each well. Duplicate, to the extent practicable, the intake depth and extraction rate (use final pump dial setting information) from previous event(s). If changes are made in the intake depth or extraction rate(s) used during previous sampling event(s), for either portable or dedicated extraction devices, record new values, and explain reasons for the changes in the field logbook.

10.0 PURGING AND SAMPLING PROCEDURE

Purging and sampling wells in order of increasing chemical concentrations (known or anticipated) are preferred.

Page 15 of 30

The use of dedicated pumps is recommended to minimize artificial mobilization and entrainment of particulates each time the well is sampled. Note that the use of dedicated sampling equipment can also significantly reduce the time needed to complete each sampling event, will promote consistency in the sampling, and may reduce sampling bias by having the pump's intake at a constant depth.

A. Initial Water Level

Measure the water level in the well before installing the pump if a non-dedicated pump is being used. The initial water level is recorded on the purge form or in the field logbook.

B. Install Pump

Lower pump, safety cable, tubing and electrical lines slowly (to minimize disturbance) into the well to the appropriate depth (may not be the mid-point of the screen/open interval). The Sampling and Analysis Plan/Quality Assurance Project Plan should specify the sampling depth (used previously), or provide criteria for selection of intake depth for each new well. If possible keep the pump intake at least two feet above the bottom of the well, to minimize mobilization of particulates present in the bottom of the well.

Pump tubing lengths, above the top of well casing should be kept as short as possible to minimize heating the groundwater in the tubing by exposure to sun light and ambient air temperatures. Heating may cause the groundwater to degas, which is unacceptable for the collection of samples for VOC and dissolved gases analyses.

C. Measure Water Level

Before starting pump, measure water level. Install recording pressure transducer, if used to track drawdowns, to initialize starting condition.

D. Purge Well

From the time the pump starts purging and until the time the samples are collected, the purged water is discharged into a graduated bucket to determine the total volume of groundwater purged. This information is recorded on the purge form or in the field logbook.

Start the pump at low speed and slowly increase the speed until discharge occurs. Check water level. Check equipment for water leaks and if present fix or replace the affected equipment. Try to match pumping rate used during previous sampling event(s). Otherwise, adjust pump speed until there is little or no water level drawdown. If the

Page 16 of 30

minimal drawdown that can be achieved exceeds 0.3 feet, but remains stable, continue purging.

Monitor and record the water level and pumping rate every five minutes (or as appropriate) during purging. Record any pumping rate adjustments (both time and flow rate). Pumping rates should, as needed, be reduced to the minimum capabilities of the pump to ensure stabilization of the water level. Adjustments are best made in the first fifteen minutes of pumping in order to help minimize purging time. During pump start-up, drawdown may exceed the 0.3 feet target and then "recover" somewhat as pump flow adjustments are made. Purge volume calculations should utilize stabilized drawdown value, not the initial drawdown. If the initial water level is above the top of the screen do not allow the water level to fall into the well screen. The final purge volume must be greater than the stabilized drawdown volume plus the pump's tubing volume. If the drawdown has exceeded 0.3 feet and stabilizes, calculate the volume of water between the initial water level and the stabilized water level. Add the volume of the water which occupies the pump's tubing to this calculation. This combined volume of water needs to be purged from the well after the water level has stabilized before samples are collected.

Avoid the use of constriction devices on the tubing to decrease the flow rate because the constrictor will cause a pressure difference in the water column. This will cause the groundwater to degas and result in a loss of VOCs and dissolved gasses in the groundwater samples.

Note: the flow rate used to achieve a stable pumping level should remain constant while monitoring the indicator parameters for stabilization and while collecting the samples.

Wells with low recharge rates may require the use of special pumps capable of attaining very low pumping rates (e.g., bladder, peristaltic), and/or the use of dedicated equipment. For new monitoring wells, or wells where the following situation has not occurred before, if the recovery rate to the well is less than 50 mL/min., or the well is being essentially dewatered during purging, the well should be sampled as soon as the water level has recovered sufficiently to collect the volume needed for all anticipated samples. The project manager or field team leader will need to make the decision when samples should be collected, how the sample is to be collected, and the reasons recorded on the purge form or in the field logbook. A water level measurement needs to be performed and recorded before samples are collected. If the project manager decides to collect the samples using the pump, it is best during this recovery period that the pump intake tubing not be removed, since this will aggravate any turbidity problems. Samples in this specific situation may be collected without stabilization of indicator field parameters. Note that field conditions and efforts to overcome problematic situations must be recorded in order to support field decisions to deviate from normal procedures described in this SOP. If this type of problematic situation persists in a well, then water sample collection should be

changed to a passive or no-purge method, if consistent with the site's DQOs, or have a new well installed.

E. Monitor Indicator Field Parameters

After the water level has stabilized, connect the "T" connector with a valve and the flow-through-cell to monitor the indicator field parameters. If excessive turbidity is anticipated or encountered with the pump startup, the well may be purged for a while without connecting up the flow-through-cell, in order to minimize particulate buildup in the cell (This is a judgment call made by the sampler). Water level drawdown measurements should be made as usual. If possible, the pump may be installed the day before purging to allow particulates that were disturbed during pump insertion to settle.

During well purging, monitor indicator field parameters (turbidity, temperature, specific conductance, pH, ORP, DO) at a frequency of five minute intervals or greater. The pump's flow rate must be able to "turn over" at least one flow-through-cell volume between measurements (for a 250 mL flow-through-cell with a flow rate of 50 mLs/min., the monitoring frequency would be every five minutes; for a 500 mL flow-through-cell it would be every ten minutes). If the cell volume cannot be replaced in the five minute interval, then the time between measurements must be increased accordingly. Note: during the early phase of purging, emphasis should be put on minimizing and stabilizing pumping stress, and recording those adjustments followed by stabilization of indicator parameters. Purging is considered complete and sampling may begin when all the above indicator field parameters have stabilized. Stabilization is considered to be achieved when three consecutive readings are within the following limits:

Turbidity (10% for values greater than 5 NTU; if three Turbidity values are less than 5 NTU, consider the values as stabilized),

Dissolved Oxygen (10% for values greater than 0.5 mg/L, if three Dissolved Oxygen values are less than 0.5 mg/L, consider the values as stabilized),

Specific Conductance (3%),

Temperature (3%),
pH (± 0.1 unit),

All measurements, except turbidity, must be obtained using a flow-through-cell. Samples for turbidity measurements are obtained before water enters the flow-through-cell. Transparent flow-through-cells are preferred, because they allow field personnel to watch for particulate build-up within the cell. This build-up may affect indicator field parameter values measured within the cell. If the cell needs to be cleaned during purging operations, continue pumping and disconnect cell for cleaning, then reconnect after cleaning and

Oxidation/Reduction Potential (±10 millivolts).

Page 18 of 30

continue monitoring activities. Record start and stop times and give a brief description of cleaning activities.

The flow-through-cell must be designed in a way that prevents gas bubble entrapment in the cell. Placing the flow-through-cell at a 45 degree angle with the port facing upward can help remove bubbles from the flow-through-cell (see Appendix B Low-Flow Setup Diagram). Throughout the measurement process, the flow-through-cell must remain free of any gas bubbles. Otherwise, the monitoring probes may act erratically. When the pump is turned off or cycling on/off (when using a bladder pump), water in the cell must not drain out. Monitoring probes must remain submerged in water at all times.

F. Collect Water Samples

When samples are collected for laboratory analyses, the pump's tubing is disconnected from the "T" connector with a valve and the flow-through-cell. The samples are collected directly from the pump's tubing. Samples must not be collected from the flow-through-cell or from the "T" connector with a valve.

VOC samples are normally collected first and directly into pre-preserved sample containers. However, this may not be the case for all sampling locations; the SAP/QAPP should list the order in which the samples are to be collected based on the project's objective(s). Fill all sample containers by allowing the pump discharge to flow gently down the inside of the container with minimal turbulence.

If the pump's flow rate is too high to collect the VOC/dissolved gases samples, collect the other samples first. Lower the pump's flow rate to a reasonable rate and collect the VOC/dissolved gases samples and record the new flow rate.

During purging and sampling, the centrifugal/peristaltic pump tubing must remain filled with water to avoid aeration of the groundwater. It is recommended that 1/4 inch or 3/8 inch (inside diameter) tubing be used to help ensure that the sample tubing remains water filled. If the pump tubing is not completely filled to the sampling point, use the following procedure to collect samples: collect non-VOC/dissolved gases samples first, then increase flow rate slightly until the water completely fills the tubing, collect the VOC/dissolved gases samples, and record new drawdown depth and flow rate.

For bladder pumps that will be used to collect VOC or dissolved gas samples, it is recommended that the pump be set to deliver long pulses of water so that one pulse will fill a 40 mL VOC vial.

Use pre-preserved sample containers or add preservative, as required by analytical methods, to the samples immediately after they are collected. Check the analytical methods

Page 19 of 30

(e.g. EPA SW-846, 40 CFR 136, water supply, etc.) for additional information on preservation.

If determination of filtered metal concentrations is a sampling objective, collect filtered water samples using the same low flow procedures. The use of an in-line filter (transparent housing preferred) is required, and the filter size (0.45 µm is commonly used) should be based on the sampling objective. Pre-rinse the filter with groundwater prior to sample collection. Make sure the filter is free of air bubbles before samples are collected. Preserve the filtered water sample immediately. Note: filtered water samples are not an acceptable substitute for unfiltered samples when the monitoring objective is to obtain chemical concentrations of total mobile contaminants in groundwater for human health or ecological risk calculations.

Label each sample as collected. Samples requiring cooling will be placed into a cooler with ice or refrigerant for delivery to the laboratory. Metal samples after acidification to a pH less than 2 do not need to be cooled.

G. Post Sampling Activities

If a recording pressure transducer is used to track drawdown, re-measure water level with tape.

After collection of samples, the pump tubing may be dedicated to the well for re-sampling (by hanging the tubing inside the well), decontaminated, or properly discarded.

Before securing the well, measure and record the well depth (to 0.1 ft.), if not measured the day before purging began. Note: measurement of total well depth annually is usually sufficient after the initial low stress sampling event. However, a greater frequency may be needed if the well has a "silting" problem or if confirmation of well identity is needed.

Secure the well.

11.0 DECONTAMINATION

Decontaminate sampling equipment prior to use in the first well, and then following sampling of each subsequent well. Pumps should not be removed between purging and sampling operations. The pump, tubing, support cable and electrical wires which were in contact with the well should be decontaminated by one of the procedures listed below.

The use of dedicated pumps and tubing will reduce the amount of time spent on decontamination of the equipment. If dedicated pumps and tubing are used, only the initial sampling event will require decontamination of the pump and tubing.

Page 20 of 30

Note if the previous equipment blank data showed that contaminant(s) were present after using the below procedure or the one described in the SAP/QAPP, a more vigorous procedure may be needed.

Procedure 1

Decontaminating solutions can be pumped from either buckets or short PVC casing sections through the pump and tubing. The pump may be disassembled and flushed with the decontaminating solutions. It is recommended that detergent and alcohol be used sparingly in the decontamination process and water flushing steps be extended to ensure that any sediment trapped in the pump is removed. The pump exterior and electrical wires must be rinsed with the decontaminating solutions, as well. The procedure is as follows:

Flush the equipment/pump with potable water.

Flush with non-phosphate detergent solution. If the solution is recycled, the solution must be changed periodically.

Flush with potable or distilled/deionized water to remove all of the detergent solution. If the water is recycled, the water must be changed periodically.

Optional - flush with isopropyl alcohol (pesticide grade; must be free of ketones {e.g., acetone}) or with methanol. This step may be required if the well is highly contaminated or if the equipment blank data from the previous sampling event show that the level of contaminants is significant.

Flush with distilled/deionized water. This step must remove all traces of alcohol (if used) from the equipment. The final water rinse must not be recycled.

Procedure 2

Steam clean the outside of the submersible pump.

Pump hot potable water from the steam cleaner through the inside of the pump. This can be accomplished by placing the pump inside a three or four inch diameter PVC pipe with end cap. Hot water from the steam cleaner jet will be directed inside the PVC pipe and the pump exterior will be cleaned. The hot water from the steam cleaner will then be pumped from the PVC pipe through the pump and collected into another container. Note: additives or solutions should not be added to the steam cleaner.

Page 21 of 30

Pump non-phosphate detergent solution through the inside of the pump. If the solution is recycled, the solution must be changed periodically.

Pump potable water through the inside of the pump to remove all of the detergent solution. If the solution is recycled, the solution must be changed periodically.

Pump distilled/deionized water through the pump. The final water rinse must not be recycled.

12.0 FIELD QUALITY CONTROL

Quality control samples are required to verify that the sample collection and handling process has not compromised the quality of the groundwater samples. All field quality control samples must be prepared the same as regular investigation samples with regard to sample volume, containers, and preservation. Quality control samples include field duplicates, equipment blanks, matrix spike/matrix spike duplicates, trip blanks (VOCs), and temperature blanks.

13.0 FIELD LOGBOOK

A field log shall be kept to document all groundwater field monitoring activities (see Appendix C, example table), and record the following for each well:

Site name, municipality, state.

Well identifier, latitude-longitude or state grid coordinates.

Measuring point description (e.g., north side of PVC pipe).

Well depth, and measurement technique.

Well screen length.

Pump depth.

Static water level depth, date, time and measurement technique.

Presence and thickness of immiscible liquid (NAPL) layers and detection method.

Pumping rate, drawdown, indicator parameters values, calculated or measured total volume pumped, and clock time of each set of measurements.

Page 22 of 30

Type of tubing used and its length.

Type of pump used.

Clock time of start and end of purging and sampling activity.

Types of sample bottles used and sample identification numbers.

Preservatives used.

Parameters requested for analyses.

Field observations during sampling event.

Name of sample collector(s).

Weather conditions, including approximate ambient air temperature.

QA/QC data for field instruments.

Any problems encountered should be highlighted.

Description of all sampling/monitoring equipment used, including trade names, model number, instrument identification number, diameters, material composition, etc.

14.0 DATA REPORT

Data reports are to include laboratory analytical results, QA/QC information, field indicator parameters measured during purging, field instrument calibration information, and whatever other field logbook information is needed to allow for a full evaluation of data usability.

Note: the use of trade, product, or firm names in this sampling procedure is for descriptive purposes only and does not constitute endorsement by the U.S. EPA.

15.0 REFERENCES

Cohen, R.M. and J.W. Mercer, 1993, *DNAPL Site Evaluation*; C.K. Smoley (CRC Press), Boca Raton, Florida.

Robert W. Puls and Michael J. Barcelona, *Low-Flow (Minimal Drawdown) Ground-Water Sampling Procedures*, April 1996 (EPA/540/S-95/504).

Page 23 of 30

- U.S. Environmental Protection Agency, 1992, *RCRA Ground-Water Monitoring: Draft Technical Guidance*; Washington, DC (EPA/530-R-93-001).
- U.S. Environmental Protection Agency, 1987, *A Compendium of Superfund Field Operations Methods*; Washington, DC (EPA/540/P-87/001).
- U.S Environmental Protection Agency, Region 1, Calibration of Field Instruments (temperature, pH, dissolved oxygen, conductivity/specific conductance, oxidation/reduction [ORP], and turbidity), March 23, 2017 or latest version.
- U.S Environmental Protection Agency, EPA SW-846.
- U.S Environmental Protection Agency, 40 CFR 136.
- U.S Environmental Protection Agency, 40 CFR 141.

Vroblesky, Don A., Clifton C. Casey, and Mark A. Lowery, Summer 2007, Influence of Dissolved Oxygen Convection on Well Sampling, *Ground Water Monitoring & Remediation* 27, no. 3: 49-58.

Page 24 of 30

APPENDIX A

PERISTALTIC PUMPS

Before selecting a peristaltic pump to collect groundwater samples for VOCs and/or dissolved gases, (e.g., methane, carbon dioxide, etc.) consideration should be given to the following:

- The decision of whether or not to use a peristaltic pump is dependent on the intended use of the data.
- If the additional sampling error that may be introduced by this device is NOT of concern for the VOC/dissolved gases data's intended use, then this device may be acceptable.
- If minor differences in the groundwater concentrations could affect the decision, such as to continue or terminate groundwater cleanup or whether the cleanup goals have been reached, then this device should NOT be used for VOC/dissolved gases sampling. In these cases, centrifugal or bladder pumps are a better choice for more accurate results.

EPA and USGS have documented their concerns with the use of the peristaltic pumps to collect water sample in the below documents.

- "Suction Pumps are not recommended because they may cause degassing, pH modification, and loss of volatile compounds" *A Compendium of Superfund Field Operations Methods*, EPA/540/P-87/001, December 1987.
- "The agency does not recommend the use of peristaltic pumps to sample ground water particularly for volatile organic analytes" *RCRA Ground-Water Monitoring Draft Technical Guidance*, EPA Office of Solid Waste, November 1992.
- "The peristaltic pump is limited to shallow applications and can cause degassing resulting in alteration of pH, alkalinity, and volatiles loss", *Low-flow (Minimal drawdown) Ground-Water Sampling Procedures*, by Robert Puls & Michael Barcelona, April 1996, EPA/540/S-95/504.
- "Suction-lift pumps, such as peristaltic pumps, can operate at a very low pumping rate; however, using negative pressure to lift the sample can result in the loss of volatile analytes", USGS Book 9 Techniques of Water-Resources Investigation, Chapter A4. (Version 2.0, 9/2006).

Page 25 of 30

APPENDIX B

SUMMARY OF SAMPLING INSTRUCTIONS

These instructions are for using an adjustable rate, submersible pump or a peristaltic pump with the pump's intake placed at the midpoint of a 10 foot or less well screen or an open interval. The water level in the monitoring well is above the top of the well screen or open interval, the ambient temperature is above 32°F, and the equipment is not dedicated. Field instruments are already calibrated. The equipment is setup according to the diagram at the end of these instructions.

- 1. Review well installation information. Record well depth, length of screen or open interval, and depth to top of the well screen. Determine the pump's intake depth (e.g., mid-point of screen/open interval).
- 2. On the day of sampling, check security of the well casing, perform any safety checks needed for the site, lay out a sheet of polyethylene around the well (if necessary), and setup the equipment. If necessary a canopy or an equivalent item can be setup to shade the pump's tubing and flow-through-cell from the sun light to prevent the sun light from heating the groundwater.
- 3. Check well casing for a reference mark. If missing, make a reference mark. Measure the water level (initial) to 0.01 ft. and record this information.
- 4. Install the pump's intake to the appropriate depth (e.g., midpoint) of the well screen or open interval. Do not turn-on the pump at this time.
- 5. Measure water level and record this information.
- 6. Turn-on the pump and discharge the groundwater into a graduated waste bucket. Slowly increase the flow rate until the water level starts to drop. Reduce the flow rate slightly so the water level stabilizes. Record the pump's settings. Calculate the flow rate using a graduated container and a stop watch. Record the flow rate. Do not let the water level drop below the top of the well screen.

If the groundwater is highly turbid or discolored, continue to discharge the water into the bucket until the water clears (visual observation); this usually takes a few minutes. The turbid or discolored water is usually from the well-being disturbed during the pump installation. If the water does not clear, then you need to make a choice whether to continue purging the well (hoping that it will clear after a reasonable time) or continue to

Page 26 of 30

the next step. Note, it is sometimes helpful to install the pump the day before the sampling event so that the disturbed materials in the well can settle out.

If the water level drops to the top of the well screen during the purging of the well, stop purging the well, and do the following:

Wait for the well to recharge to a sufficient volume so samples can be collected. This may take a while (pump may be removed from well, if turbidity is not a problem). The project manager will need to make the decision when samples should be collected and the reasons recorded in the site's log book. A water level measurement needs to be performed and recorded before samples are collected. When samples are being collected, the water level must not drop below the top of the screen or open interval. Collect the samples from the pump's tubing. Always collect the VOCs and dissolved gases samples first. Normally, the samples requiring a small volume are collected before the large volume samples are collected just in case there is not sufficient water in the well to fill all the sample containers. All samples must be collected, preserved, and stored according to the analytical method. Remove the pump from the well and decontaminate the sampling equipment.

If the water level has dropped 0.3 feet or less from the initial water level (water level measure before the pump was installed); proceed to Step 7. If the water level has dropped more than 0.3 feet, calculate the volume of water between the initial water level and the stabilized water level. Add the volume of the water which occupies the pump's tubing to this calculation. This combined volume of water needs to be purged from the well after the water level has stabilized before samples are be collected.

7. Attach the pump's tubing to the "T" connector with a valve (or a three-way stop cock). The pump's tubing from the well casing to the "T" connector must be as short as possible to prevent the groundwater in the tubing from heating up from the sun light or from the ambient air. Attach a short piece of tubing to the other end of the end of the "T" connector to serve as a sampling port for the turbidity samples. Attach the remaining end of the "T" connector to a short piece of tubing and connect the tubing to the flow-through-cell bottom port. To the top port, attach a small piece of tubing to direct the water into a calibrated waste bucket. Fill the cell with the groundwater and remove all gas bubbles from the cell. Position the flow-through-cell in such a way that if gas bubbles enter the cell they can easily exit the cell. If the ports are on the same side of the cell and the cell is cylindrical shape, the cell can be placed at a 45-degree angle with the ports facing upwards; this position should keep any gas bubbles entering the cell away from the monitoring probes and allow the gas bubbles to exit the cell easily (see Low-Flow Setup Diagram). Note:

Page 27 of 30

make sure there are no gas bubbles caught in the probes' protective guard; you may need to shake the cell to remove these bubbles.

- 8. Turn-on the monitoring probes and turbidity meter.
- 9. Record the temperature, pH, dissolved oxygen, specific conductance, and oxidation/reduction potential measurements. Open the valve on the "T" connector to collect a sample for the turbidity measurement, close the valve, do the measurement, and record this measurement. Calculate the pump's flow rate from the water exiting the flow-through-cell using a graduated container and a stop watch, and record the measurement. Measure and record the water level. Check flow-through-cell for gas bubbles and sediment; if present, remove them.
- 10. Repeat Step 9 every 5 minutes or as appropriate until monitoring parameters stabilized. Note: at least one flow-through-cell volume must be exchanged between readings. If not, the time interval between readings will need to be increased. Stabilization is achieved when three consecutive measurements are within the following limits:

Turbidity (10% for values greater than 5 NTUs; if three Turbidity values are less than 5 NTUs, consider the values as stabilized),

Dissolved Oxygen (10% for values greater than 0.5 mg/L, if three Dissolved Oxygen values are less than 0.5 mg/L, consider the values as stabilized),

Specific Conductance (3%), Temperature (3%), pH (± 0.1 unit), Oxidation/Reduction Potential (±10 millivolts).

If these stabilization requirements do not stabilize in a reasonable time, the probes may have been coated from the materials in the groundwater, from a buildup of sediment in the flow-through-cell, or a gas bubble is lodged in the probe. The cell and the probes will need to be cleaned. Turn-off the probes (not the pump), disconnect the cell from the "T" connector and continue to purge the well. Disassemble the cell, remove the sediment, and clean the probes according to the manufacturer's instructions. Reassemble the cell and connect the cell to the "T" connector. Remove all gas bubbles from the cell, turn-on the probes, and continue the measurements. Record the time the cell was cleaned.

11. When it is time to collect the groundwater samples, turn-off the monitoring probes, and disconnect the pump's tubing from the "T" connector. If you are using a centrifugal or peristaltic pump check the pump's tubing to determine if the tubing is completely filled with water (no air space).

Page 28 of 30

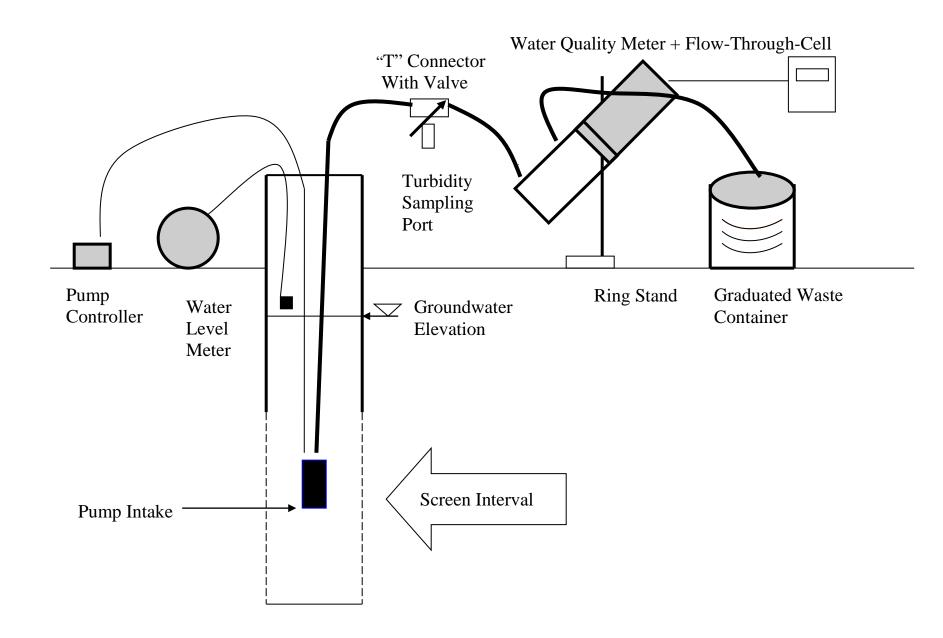
All samples must be collected and preserved according to the analytical method. VOCs and dissolved gases samples are normally collected first and directly into pre-preserved sample containers. However, this may not be the case for all sampling locations; the SAP/QAPP should list the order in which the samples are to be collected based on the project's objective(s). Fill all sample containers by allowing the pump discharge to flow gently down the inside of the container with minimal turbulence.

If the pump's tubing is not completely filled with water and the samples are being collected for VOCs and/or dissolved gases analyses using a centrifugal or peristaltic pump, do the following:

All samples must be collected and preserved according to the analytical method. The VOCs and the dissolved gases (e.g., methane, ethane, ethene, and carbon dioxide) samples are collected last. When it becomes time to collect these samples increase the pump's flow rate until the tubing is completely filled. Collect the samples and record the new flow rate.

- 12. Store the samples according to the analytical method.
- 13. Record the total purged volume (graduated waste bucket). Remove the pump from the well and decontaminate the sampling equipment.

Low-Flow Setup Diagram



EXAMPLE (Minimum Requirements) WELL PURGING-FIELD WATER QUALITY MEASUREMENTS FORM

Location (Site/Facility Name) Well Number Date Field Personnel Sampling Organization Identify MP					_ (below MP) top bottom _ Pump Intake at (ft. below MP)						
Clock Water Pump Purge Cum. Temp. S Time Depth Dial ¹ Rate Volume "C C			Spec. Cond. ² μS/cm	рН	ORP ³ mv	DO mg/L	Tur- bidity NTU	Comments			

Stabilization Criteria

3% ±0.1 ±10 mv 10% 10%

- 1. Pump dial setting (for example: hertz, cycles/min, etc).
- 2. μSiemens per cm(same as μmhos/cm)at 25°C.
- 3. Oxidation reduction potential (ORP)

ATTACHMENT B GUIDELINES AND PROTOCOLS FOR FPOA SAMPLING

Groundwater Sampling for Emerging Contaminants

July 2018

<u>Issue:</u> NYSDEC has committed to analyzing representative groundwater samples at remediation sites for emerging contaminants (1,4-dioxane and PFAS) as described in the below guidance.

Implementation

NYSDEC project managers will be contacting site owners to schedule sampling for these chemicals. Only groundwater sampling is required. The number of samples required will be similar to the number of samples where "full TAL/TCL sampling" would typically be required in a remedial investigation. If sampling is not feasible (e.g., the site no longer has any monitoring wells in place), sampling may be waived on a site-specific basis after first considering potential sources of these chemicals and whether there are water supplies nearby.

Upon a new site being brought into any program (i.e., SSF, BCP), PFAS and 1,4-dioxane will be incorporated into the investigation of groundwater as part of the standard "full TAL/TCL" sampling. Until an SCO is established for PFAS, soil samples do not need to be analyzed for PFAS unless groundwater contamination is detected. Separate guidance will be developed to address sites where emerging contaminants are found in the groundwater. The analysis currently performed for SVOCs in soil is adequate for evaluation of 1,4-dioxane, which already has an established SCO.

Analysis and Reporting

Labs should provide a full category B deliverable, and a DUSR should be prepared by an independent 3rd party data validator. QA/QC samples should be collected as required in DER-10, Section 2.3(c). The electronic data submission should meet the requirements provided at: https://www.dec.ny.gov/chemical/62440.html,

The work plan should explicitly describe analysis and reporting requirements.

PFAS sample analysis: Currently, ELAP does not offer certification for PFAS compounds in matrices other than finished drinking water. However, laboratories analyzing environmental samples (ex. soil, sediments, and groundwater) are required, by DER, to hold ELAP certification for PFOA and PFOS in drinking water by EPA Method 537 or ISO 25101.

Modified EPA Method 537 is the preferred method to use for groundwater samples due to the ability to achieve 2 ng/L (ppt) reporting limits. If contract labs or work plans submitted by responsible parties indicate that they are not able to achieve similar reporting limits, the project manager should discuss this with a DER chemist. Note: Reporting limits for PFOA and PFOS should not exceed 2 ng/L.

<u>PFAS sample reporting:</u> DER has developed a PFAS target analyte list (below) with the intent of achieving reporting consistency between labs for commonly reportable analytes. It is expected that reported results for PFAS will include, at a minimum, all the compounds listed. This list may be updated in the future as new information is learned and as labs develop new capabilities. If lab and/or matrix specific issues are encountered for any particular compounds, the NYSDEC project manager will make case-by-case decisions as to whether particular analytes may be temporarily or permanently discontinued from analysis for each site. Any technical lab issues should be brought to the attention of a NYSDEC chemist.

Some sampling using this full PFAS target analyte list is needed to understand the nature of contamination. It may also be critical to differentiate PFAS compounds associated with a site from other sources of these chemicals. Like routine refinements to parameter lists based on investigative findings, the full PFAS target analyte list may not be needed for all sampling intended to define the extent of contamination. Project managers may approve a shorter analyte list (e.g., just the UCMR3 list) for some reporting on a case by case basis.

<u>1,4-Dioxane Analysis and Reporting:</u> The method detection limit (MDL) for 1,4-dioxane should be no higher than 0.35 μ g/l (ppb). Although ELAP offers certification for both EPA Method 8260 SIM and EPA Method 8270 SIM, DER is advising the use of method 8270 SIM. EPA Method 8270 SIM provides a more robust extraction procedure, uses a larger sample volume, and is less vulnerable to interference from chlorinated solvents.

Full PFAS Target Analyte List

Group	Chemical Name	Abbreviation	CAS Number
	Perfluorobutanesulfonic acid	PFBS	375-73-5
	Perfluorohexanesulfonic acid	PFHxS	355-46-4
Perfluoroalkyl sulfonates	Perfluoroheptanesulfonic acid	PFHpS	375-92-8
Suiforiates	Perfluorooctanessulfonic acid	PFOS	1763-23-1
	Perfluorodecanesulfonic acid	PFDS	335-77-3
	Perfluorobutanoic acid	PFBA	375-22-4
	Perfluoropentanoic acid	PFPeA	2706-90-3
	Perfluorohexanoic acid	PFHxA	307-24-4
	Perfluoroheptanoic acid	PFHpA	375-85-9
Darthanallad	Perfluorooctanoic acid	PFOA	335-67-1
Perfluoroalkyl carboxylates	Perfluorononanoic acid	PFNA	375-95-1
	Perfluorodecanoic acid	PFDA	335-76-2
	Perfluoroundecanoic acid	PFUA/PFUdA	2058-94-8
	Perfluorododecanoic acid	PFDoA	307-55-1
	Perfluorotridecanoic acid	PFTriA/PFTrDA	72629-94-8
	Perfluorotetradecanoic acid	PFTA/PFTeDA	376-06-7
Fluorinated Telomer	6:2 Fluorotelomer sulfonate	6:2 FTS	27619-97-2
Sulfonates	8:2 Fluorotelomer sulfonate	8:2 FTS	39108-34-4
Perfluorooctane- sulfonamides	Perfluroroctanesulfonamide	FOSA	754-91-6
Perfluorooctane-	N-methyl perfluorooctanesulfonamidoacetic acid	N-MeFOSAA	2355-31-9
sulfonamidoacetic acids	N-ethyl perfluorooctanesulfonamidoacetic acid	N-EtFOSAA	2991-50-6

Bold entries depict the 6 original UCMR3 chemicals

Collection of Groundwater Samples for Per- and Polyfluoroalkyl Substances (PFAS) from Monitoring Wells Sample Protocol

Samples collected using this protocol are intended to be analyzed for perfluorooctanoic acid (PFOA) and other perfluorinated compounds by Modified (Low Level) Test Method 537.

The sampling procedure used must be consistent with the NYSDEC March 1991 Sampling Guidelines and Protocols http://www.dec.ny.gov/docs/remediation-hudson-pdf/sgpsect5.pdf with the following materials limitations.

At this time acceptable materials for sampling include: stainless steel, high density polyethylene (HDPE) and polypropylene. Additional materials may be acceptable if proven not to contain PFAS. NOTE: Grunfos pumps and some bladder pumps are known to contain PFAS materials (e.g. Teflon™ washers for Grunfos pumps and LDPE bladders for bladder pumps). All sampling equipment components and sample containers should not come in contact with aluminum foil, low density polyethylene (LDPE), glass or polytetrafluoroethylene (PTFE, Teflon™) materials including sample bottle cap liners with a PTFE layer. Standard two step decontamination using detergent and clean water rinse will be performed for equipment that does come in contact with PFAS materials. Clothing that contains PTFE material (including GORE-TEX®) or that have been waterproofed with PFAS materials must be avoided. Many food and drink packaging materials and "plumbers thread seal tape" contain PFAS.

All clothing worn by sampling personnel must have been laundered multiple times. The sampler must wear nitrile gloves while filling and sealing the sample bottles.

Pre-cleaned sample bottles with closures, coolers, ice, sample labels and a chain of custody form will be provided by the laboratory.

- 1. Fill two pre-cleaned 250 mL HDPE or polypropylene bottle with the sample.
- 2. Cap the bottles with an acceptable cap and liner closure system.
- 3. Label the sample bottles.
- 4. Fill out the chain of custody.
- 5. Place in a cooler maintained at 4 ± 2° Celsius.

Collect one equipment blank for every sample batch, not to exceed 20 samples.

Collect one field duplicate for every sample batch, not to exceed 20 samples.

Collect one matrix spike / matrix spike duplicate (MS/MSD) for every sample batch, not to exceed 20 samples.

Request appropriate data deliverable (Category A or B) and an electronic data deliverable.

ATTACHMENT C GROUNDWATER SAMPLING/PURGE LOG



Monitoring Well Sampling Log Sheet

Job No.: Well No.:		Date://							
Well Depth: Screen Length: Sampling Device: Tubing Type:			Well Diameter:		Casing Type	ə:	_		
					_ Initial DTW:				
Well Volume: _			Total Volume	Purged:					
Sampling Person	onnel:						_		
Low Flow Sam	pling requir	ed?	Yes:		No:		_	pumping rate less than 0.5 L /minute	
Deviation			±0.1	± 3%	± 3%	10%*	± 10%**	± 10 mv	Stabilization over 3 consecutive readings
Time	DTP (ft)	DTW (ft)	pН	Temp (°F)	Cond. (mS/Cm)	Dis.O2 (mg/L)	Turb.(NTU)	ORP (mV)	Purged water volume
									-
_									
 									

Notes

- * Dissolved Oxygen (10% for values exceeding 5 mg/L or considered stabilized if less than 5 mg/L),
- ** Turbidity (10% for values exceeding 5 NTU or considered stabilized if less than 5 NTU).

ATTACHMENT 8 RESUME OF KEY PERSONNEL

DORINA ALIU, EIT

Education

M.E., Chemical Engineering, The Cooper Union for the Advancement of Science and Art, New York, NY, 2016

B.E., Chemical Engineering, The Cooper Union for the Advancement of Science and Art, New York, NY, 2012

Certifications/Training

OSHA 40 Hour HAZWOPER OSHA 10 Hour Construction Training

Professional Licenses

LEED Green Associate Engineer in Training (EIT)

Summary of Experience

Ms. Aliu provides multifaceted environmental engineering support services to the firm's private and public client base. These services include Phase I and II ESAs; remedial investigation, design, and oversight; and community air monitoring. Dorina is also working with several governmental agencies to facilitate project flow and approvals, such as the NYSDEC, NYCDEP, and NYCOER. Dorina is also responsible for review and preparation of RFP's, reporting activities, remedial investigation, design, and oversight for commercial and industrial sites in the New York City region, and coordination and communication with regulatory agencies.

Relevant Experience

Emergency Operation for Development Project for Technical Audit Consulting Services, Salah Al-Din Governorate & Diyala Governorate, Iraq, Client: ReFAATO - To assess quality of works and goods supply services funded under the EODP, the Government of Iraq, through REFAATO, has engaged a Technical Auditor (Consultant) to carry out technical audits on all projects. HydroTech Environmental Engineering and Geology, DPC is working for AFGI and is serving as the Environmental Consultant tasked with performing a Technical Audit for all the project sectors in order to verify that goods supply services already carried out have been performed in compliance with applicable technical standards and specifications included in respective contracts. The focus of HydroTech's Technical Audit will be the verification of compliance with Iraqi laws and guidelines provided by the World Bank. As part of the environmental and social management audit team, Ms. Aliu is reviewing Environmental Site Assessments (ESIAs), Environmental and Social Management Plans (ESMPs), and checklist ESMPs prepared by the various ministries and auditing implementation of these environmental and social management instruments to assess compliance and provide recommendations.

Water Testing for Lead in New Jersey School Districts, Various Townships, NJ – Client: Hunterdon County Educational Services Commission and Educational Services Commission of New Jersey – Managed water testing efforts for various school districts in townships throughout New Jersey. Testing was mandated by the New Jerseys Board of Education according to regulations adopted in July of 2016. In response to this mandate, HAKS was one of the key consultants providing consulting and sampling services to help address the possible presence of lead in potable water systems at these schools. The project scope

included sampling, reviewing analytical results, and providing guidance on effective remedial measures.

Potable Water Supply System Testing for Lead in NYCDOE Facilities, New York, NY - Client: NYCSCA - Played a vital role in the emergency work for the sampling, testing, evaluation and reporting of lead in the potable water of approximately 300 public schools in New York City. HAKS was one of the main consultants working for NYCSCA to implement a potable water supply system testing protocol which included coordination with school facilities, field work encompassing flushing and sampling, laboratory testing, analyzing, and reporting sample results. The project was conducted on a tight 24/7 timetable. The project was completed successfully under the direct supervision and daily coordination with the NYCSCA, with limited to no disturbance to school's schedule and extracurricular activities, on time and on budget.

Waterfront Residential Development, Whitestone, NY - Client: Edgestone Group LLC - The project involved remediation of a 12.5-acre waterfront property which entered into a Brownfield Cleanup Agreement (BCA) with the New York State Department of Environmental Conservation. As the environmental engineer on the project, Ms. Aliu provided direct oversight over remediation activities which included soil excavation and sampling and implementation of storm water controls, dust controls, and community air monitoring.

Remediation Mitigation Design and Environmental Permitting - Brooklyn, NY, Client: Glacier Global Partners, LLC - Project involved renovation of an existing waterfront historic 10-story commercial building. The scope of work for this project included certification of a sub-slab depressurization system (SSDS) design, supervision of the installation of the SSDS, preparation and certification of the closure report, preparation and filing of a Quality and Quantity Dewatering Permit with NYCDEP, and regulatory coordination to secure approvals from NYCOER and NYCDEP. As environmental engineer on this project, Ms. Aliu was involved in the design of the engineering controls and SSDS system. Ms. Aliu also provided oversight during implementation of the SSDS system.

Department of Homeless Services - Shelter Violations, New York City, NY, Client: Department of Homeless Services - Project involved the assessment, mitigation and removal of more than 4,500 violations issued to over 270 Privately Owned Homeless Shelters throughout the five boroughs of New York City. The scope of work included scheduling the physical construction work at each site to complete work in the most timely and efficient manner to close out outstanding violations and to verify compliance with all laws resulting in violations being closed out by the respective governmental agencies. As part of the project team, Ms. Aliu's responsibilities included cataloguing records of existing non-compliances in a database system, tracking work as it was completed and providing progress reports, as well as cataloging each non-compliance and violation by type, recommending methodologies, and determining the timeframe and workforce required to address each.

Companywide Assessment of Water Quality Standards, New York, NY, Client: Consolidated Edison - Conducted companywide assessment of water quality standards to ensure continued compliance with state and federal regulations and to prevent millions of dollars in potential non- compliance fines. Developed corrective actions for existing water discharge vulnerabilities, prepared cost estimates for alternative system improvements and summarized recommendations and financial analysis in a 30-page report (and in a webinar).

DONALD C. ANNÉ SENIOR CHEMIST

EDUCATION: M.S., Chemical Oceanography, Florida Institute of Technology, 1981

B.A., Earth Sciences, Millersville University of Pennsylvania, 1975

SPECIAL Certified 40-Hour OSHA Health and Safety
TRAINING: Certified 8-Hour OSHA Supervisory Course
Ground Water Geochemistry (NWWA)

Ground Water Pollution and Hydrology (Princeton Associates)
Quality Assurance Programs for Environmental Monitoring Data

(Stat-A-Matrix)

PROFESSIONAL AFFILIATIONS:

American Chemical Society (AFS), 1979-Present

EXPERIENCE SUMMARY:

Mr. Anné has more than 27 years of environmental chemistry experience specializing in data validation, environmental sampling, analytical methodologies, petroleum fingerprinting, laboratory audits, field sampling audits, and preparing Quality Assurance Project Plans and Quality Assurance Manuals. Mr. Anné's experience includes analytical laboratory work with gas chromatography, atomic absorption, infrared spectrometry and wet chemistry methods.

PROJECT EXPERIENCE:

Quality Assurance/Quality Control of Chemical Data

Mr. Anné has more than 20 years experience as a data validator and quality assurance officer. Mr. Anné has validated data for most EPA Regions and under several independent state programs, including the NYSDEC. He has performed laboratory and field audits as well as written Quality Assurance Project Plans. Mr. Anné has written, reviewed, and initiated laboratory Quality Assurance Manuals for laboratories to maintain their regulatory compliance. Typical project experience includes:

- Senior Chemist responsible for data validation. Reviewed chemical data for several projects under the New Jersey ISRA regulations. The clients included industry and utilities.
- Supervising Environmental Scientist responsible for data validation. Reviewed chemical laboratory data for adherence to QA/QC protocols for several key projects, including National Priorities List sites and RCRA Corrective Actions located in EPA Regions I, II, III, IV, V, and IX. Validated analytical data, outlined problems and actions to be taken, and qualified all affected data. Consulted with project managers on data usability, and recommended corrective actions to support project goals. Responded to comments made by regulators regarding data quality.
- Supervising Environmental Scientist recognized by the New York State Department of Environmental Conservation
 (NYSDEC) to perform third party data validation. Attended NYSDEC workshop on data validation as part of the
 requirements set forth by NYSDEC. Performed data validation in support of NYSDEC STARS and ASP programs
 as well as data in support of the NYSDEC Part 360 Regulations for landfills. Validated data for an Albany area
 municipal landfill.
- Supervising Environmental Scientist responsible for developing and preparing Quality Assurance Project Plans (QAPPs) for several state and federal Superfund sites and federal RCRA corrective action sites. Negotiated with regulators for the acceptance of the QAPPs. The sites were located throughout the eastern United States.

 Environmental Chemist responsible for developing a laboratory QA/QC program which fulfilled requirements of the EPA and agencies from the States of Texas and Louisiana. Implemented and managed the program throughout DOE's SPR Environmental laboratories. Received verbal commendations from EPA and the Texas Water commission on the QA/QC Program.

Environmental Chemistry

Mr. Anné is experienced in sampling soil, water, air, and wastes in accordance with federal and state guidelines. He has performed field sampling audits and prepared sampling plans for numerous projects in accordance with applicable programmatic requirements. Mr. Anné is familiar with the geochemical aspects of fate and transport of contaminants. Mr. Anné's typical project experience includes:

- Data manager for the Pennwalt Corporation's RCRA Corrective Action RFI Phase I program. The project
 included quantifying and characterizing soil contamination and hydrogeologic flow systems of 12 SWMUs
 at a flourochemicals plant in Thorofare, New Jersey. Validated and prepared QA/QC reports for data
 generated during the project. Qualified all data in preparation of the final report. Work was performed
 under the direction of NJDEP.
- Project Chemist in charge of field sampling activities, including coordinating and scheduling all
 subcontracted laboratory work for more than 25 sites in Connecticut. Trained field teams in sampling
 techniques for soil, groundwater, and surface water; chain of custody requirements; sampling QA/QC
 protocols; and analytical requirements. Work was performed under the scrutiny of ConnDEP.
- Field Team Leader for a major hazardous waste drum excavation project. Supervised all field activities including site safety; excavation; removal, sampling, and over packing of drums; staging and sampling of contaminated soil; and preparation of samples. Coordinated excavation and laboratory subcontractors. Work was performed under the scrutiny of ConnDEP.
- Created an environmental monitoring program for the Bryan Mound site of DOE's Strategic Petroleum
 Reserve for testing ground water and surface water. Developed sampling protocols, frequency of sampling,
 and lists of target analytes. This program was designed to provide baseline data for pre-spill conditions in
 the event of a release. The site was under scrutiny by EPA Region V and the Texas Water commission.
- Project Chemist responsible for developing analytical QA/QC program that included sampling and chemical analyses of surface water, groundwater, soil, and sediment matrices as part of a Remedial Investigation/Feasibility Study (RI/FS). The RI/FS involved more than 25 sites throughout the State of Connecticut. Work was under the guidance of ConnDEP.

Analytical Chemistry

Mr. Anné has experience working in both fixed-base and mobile laboratories. His experience includes the use of gas chromatography, atomic absorption spectrometers, infrared spectrometers, and numerous wet chemistry and preparation equipment methods. He has served in the laboratory as an analyst, laboratory advisor, and QA officer. He has interfaced with regulators in the area of analytical chemistry and has experience in petroleum fingerprinting techniques and methods. Typical projects include:

- Performed bench scale experiments for St. Lawrence Zinc in order to obtain the optimum level of Phlotec necessary to treat discharged water to resolve an N.O.V. for the SPDES outfall. The optimum level of Phlotec would precipitate enough dissolved zinc for the water to meet the discharge requirement. Also performed routine analyses of samples after implementing the treatment, to insure that the proper concentration was being used.
- Environmental Chemist in charge of project to design updates for the DOE's laboratories at its SPR facilities. Evaluated IR and FT-IR instrumentation and personal computers to link with existing and future instrumentation. Wrote procedures for the acceptance of an alternative oil & grease method for NPDES permit

monitoring by EPA Region V. Coordinated all site activities necessary for implementing upgrades.

- Environmental Chemist in charge of replacing obsolete total organic carbon (TOC) analyzers for the SPR
 laboratories. Evaluated state-of-the-art TOC analyzers and recommended replacement TOC analyzer.
 Negotiated with supplier and wrote technical specification for the bid process required by DOE. Supervised installation and set-up of all new TOC analyzers.
- Analytical Chemist for Berkley Products Company responsible for product development. Analyzed
 competitor's products and formulated new coatings with equal or better quality. Responsible for solvent
 operations which included managing the waste solvent recovery operations, solvent formulation, and
 manufacturing QA/QC. Worked with sales and manufacturing staff to address and resolve client complaints.
 Received two cash bonuses for suggestions on the manufacture of products which saved the company money.
- Analytical Chemist for the mobile laboratory responsible for sample preparation in support of several projects
 for a range of clients located in three EPA regions and in conjunction with several state agencies. Extracted,
 concentrated, and prepared water and soil samples for analyses by GC/FIND, GC/ECD, GC/PID, and GC/MS.
 Samples were prepared for PCB, pesticide, polynuclear aromatic hydrocarbon, and petroleum hydrocarbon
 analyses.

EMPLOYMENT: 2005- present, Alpha Geoscience

1998-2005, Alpha Environmental Consultants, Inc.

1990-1998, McLaren/Hart

1986-1990, Fred C. Hart Associates 1985-1986, Boeing Petroleum Services

1982-1985, Petroleum Operations and Support Services

1981-1982, Dravo Utility Constructors 1979-1981, Florida Institute of Technology 1975-1979, Berkley Products Company

 $Z:\ALPHA\RESUMES\DCA\DCA-DATA\ VAL.DOC$



Teresa V. Weikel

Quality Assurance Officer

As an analytical chemist, Ms. Weikel has had over 10 years of experience in environmental laboratories with specialized expertise in Organics Analysis including organic extractions, Gas Chromatography/Mass Spectrometry and Gas Chromatography methods. She also experienced in metals analysis by ICP, and classical chemistry methods. She has also been heavily involved with QA/QC protocols for all disciplines in the Laboratory. She is fully versed in all NELAC(TNI) and ISO-17025 protocols for Quality Systems.

In the capacities of Chem ist and Senior Chem ist at various environm ental testing laboratories, she performed and was frequently solely responsible for a wide variety of both organic and inorganic analyses and extractions in varying environmental matrices following EPA, WA State and occasional self-designed methods.

In addition to chemist responsibilities, Ms. Weikel also was responsible for setup and use of specific programs and appropriate record keep ing for various governm ent/state certifications, organization and delegation of incoming laboratory work and as a Quality Control Specialist at a biotechnology company, she wrote raw materi al specifications and standard operating procedures according to FDA document traceability standards.

She has had QA spec ific training on Intern al Audit Procedures and Understanding and Implementing ISO-17025 in laboratories. She is familiar with the requirements of the NELAC 2003 standard.

At York, she holds full responsibility for the in-house Quality Systems.

Her current responsibilities focus on quality system s monitoring and im plementation, technical training, data review, SOP preparation and revision, new procedure review and approval, data package review, and ethics training.

Education: B.S. Chemistry, Pacific Lutheran University Tacoma, WA

AHI 7< A 9BHE SAMPLE CHAIN OF CUSTODY FORM



Field Chain-of-Custody Record

of

120 RESEARCH DR. STRATFORD, CT 06615 (203) 325-1371

FAX (203) 357-0166

NOTE: York's Std. Terms & Conditions are listed on the back side of this document. This document serves as your written authorization to York to proceed with the analyses requested and your signature binds you to York's Std. Terms & Conditions unless superseded by written contract.

York Project No.

Page_

Client Information		Report To:	Invoice To	!	Client	Projec	t ID		Around		Re	port Ty	pe/Deli	iverbles
Company:	Compa	ny:	Company:					24 h	ır		Summa	arv	OA/OC S	Summary
Address:	Address	s:	Address:					48 h	ır		Results	Only		
					Purcha	se Ord	er No.	72 H	ır		RCP Pa	ackage	ASP E	3 Pkg
Phone No.	Phone 1	No	Phone No				01 1101				ASP A	Pkσ	Excel fo	rmat
Contact Person:	Attentio	on:	Attention:					5 D	ay		1101 11		_	
E-Mail Address:	E-Mail	Address:	E-Mail Address:						ndard		EDD_		THER	· · · · · · · · · · · · · · · · · · ·
Print Clearly and Legibi			ust be complete.	8260 full	Volatiles TICs	Semi-Vols 8270 or 625	Pest/PCB/Hert		Misc. Org.			llaneous Para Nitrate		Special
Samples will NOT be	•	•	_	0200 Tuli	Site Spec.	STARS	8082PCB 8081Pest	RCRA8 PP13	TPH GRO TPH DRO	Pri.Poll. TCL Organics	Corrosivity Reactivity	Nitrite	Color Phenols	Instructions
clock will not begin unt				STARS		BN Only	8151Herb	TAL	СТ ЕТРН	TAL Met/CN	Ignitability	TKN	Cyanide-T	Field Filtered Lab to Filter
	••	, 1	Matrix Codes	BTEX MTBE	Benzene Nassau Co.	Acids Only PAH	CT RCP App. IX	CT15 Total	NY 310-13 TPH 418.1	Full TCLP Full App. IX	Flash Point Sieve Anal.	Tot. Nitrogen Ammonia-N	Cyanide-A BOD5	Lab to Filter \Box
			S - soil	TCL list	Suffolk Co.	TAGM	Site Spec.	Dissolved	Air TO14A	Part 360-Routine	Heterotrophs		CBOD5	
			Other - specify(oil, etc.)	TAGM	Ketones	CT RCP	SPLPorTCLP	1	Air TO15	Part 360-Baseline		Phosphate	BOD28	
Samples Collected/Author	orized	By (Signature)	WW - wastewater	CT RCP	Oxygenates	TCL list	TCLP Pest	Indiv. Metals	Air STARS	Part 360-Expanded No Dioxins/Furans		Tot. Phos.	COD	
			GW - groundwater DW - drinking water	Arom.	TCLP list	TICs	TCLP Herb	Hg, Pb, As, Cd		Full List	1 -	Oil&Grease	TSS	
Name (no	ال ـ ۱ ـ ۲ ـ ۲		Air-A - ambient air	Halog. App.IX	524.2 502.2	App. IX SPLPorTCLP	Chlordane	Cr, Ni, Be, Fe, Se, Tl, Sb, Cu,	Air TICs Methane	NYCDEP Sewer NYSDEC Sewer	TOC Asbestos	F.O.G. pH	Total Solids TDS	
Name (pri	intea) I		Air-SV - soil vapor	8021B lis		TCLP BNA	1	Na, Mn, Ag, etc	1	TAGM	Silica	MBAS	TPH - IR	
Sample Identification		Date Sampled	Sample Matrix		Choose A	nalyses	Needed	from t	he Men	u Above	and E	nter Be	low	Container Description(s)
Comments			Preservation	4°C	Frozen	4°C	4°C	HNO,	4°C	4°C	4°C I	I ₂ SO ₄	NaOH	
Comments			Check those Applicable	HCl	МеОН			4°C	H ₂ SO ₄	Other	ZnAc A	Ascorbic	Other	Temperature on Receipt
				Sample	es Relinquisl	ned By	Date/Ti	ime	Samples	Received	 By	Date/Ti	me	3
					•						-			°C
				Sample	es Relinquisl	ned By	Date/Ti	me	Samples R	eceived in L	.AB by	Date/Ti	me	

APPENDIX F CONVENTIONAL LABORATORY QA/QC



120 Research Drive Stratford, CT 06615 203-325-1371 132-02 89th Avenue Richmond Hill, NY 11418 203-325-1371

Quality Manual-Rev. 2.8

Reviewed by: Lab Director Benjamin Gulizia Corporate Technical Director Robert Q. Bradley Michelle Freeman QA/QC Officer CT Auch Widonski Date of Issue/Effective date: January 22, 2019 Revision: 2.8



Table of Contents-York Quality Manual

York Quality Manual-Cover Page	I
Table of Contents.	2
Revision History	3
Section 1.0 Introduction.	4
Section 2.0 Scope	5
Section 3.0 References	
Section 4.0 Management Requirements.	6
Section 4.1 Organization.	6
Section 4.2 Management System.	16
Section 4.3 Document Control.	20
Section 4.4 Review of Requests and Contracts.	
Section 4.5 Subcontracting	27
Section 4.6 Purchasing Services and Supplies.	29
Section 4.7 Service to the Client.	31
Section 4.8 Complaints.	32
Section 4.9 Control of Nonconforming Analyses.	33
Section 4.10 Improvements	35
Section 4.11 Corrective Action.	37
Section 4.12 Preventive Action.	39
Section 4.13 Control of Records.	40
Section 4.14 Internal Audits	48
Section 4.15 Management Reviews.	50
Section 4.16 Data Integrity Plan.	51
Section 5.0 Technical Requirements.	55
Section 5.1 General.	55
Section 5.2 Personnel.	56
Section 5.3 Accommodation and Environmental Conditions.	59
Section 5.4 Test and Calibration Methods and Method Validation.	61
Section 5.5 Instrumentation	81
Section 5.6 Measurement Traceability	86
Section 5.7 Sample Handling, Receipt and Initiation	90
Section 5.8 Assuring of Quality of Results.	97
Section 5.9 Reporting of Results.	98
Attachment A.	103
Attachment B	104



Quality Manual

This Quality Manual meets the requirements of ISO 17025, ISO 9001 and NELAC. This Quality Manual is confidential and assigned as outlined below.

Issued to:		
Revision Histor	ry	
Revision 2.0	04/30/2010	First issue rewritten quality manual
Revision 2.1	11/13/2011	Updated Org Chart and Master List of Documents
Revision 2.2	06/29/2012	Updated Org Chart and Master List of Documents
Revision 2.3	12/26/2012	Added Data Integrity Plan, Reformatted document
Revision 2.4	04/12/2013	Added Aquatic Toxicity information
Revision 2.5	07/18/2014	Updated Org Chart and Master List of Documents
Revision 2.6	10/06/2014	Updated Org Chart and Master List of Documents
Revision 2.7	07/12/2016	Updated Org Chart and Master List of Documents and added new facility, removed Aq. Tox. information
Revision 2.8	01/22/2018	Update Cover page, Org Chart, Master List of Documents, added Mgmt Review page

Controlled Copy in Canary Yellow only

Copyright © 2019 York Analytical Laboratories, Inc.

All rights reserved. The use and copying of this product is subject to approval by York Analytical Laboratories, Inc. Any other use is prohibited. No part of this book may be reproduced in any form or by any means, electronic, mechanical, photocopying, storage in a retrieval system, recording or otherwise, without the prior written permission of York. No part of this book may be translated into any other language without the prior written permission of York.

120 RESEARCH DRIVE	STRATFORD, CT 06615	203-325-1371	FAX 203-357-0166
132-02 89th Avenue	Richmond Hill, NY 11418	Same	

1. Introduction **Purpose**

This Quality Manual contains all the requirements that our laboratory uses to demonstrate

Analytical data are used for many purposes, including: compliance with regulatory requirements; determination for the presence, concentration, and movement of hazardous

materials in the environment; potential effects upon or protection required for persons; and the actions necessary for disposal of treatment of hazardous materials.

our quality management system, technical competence, and valid results.

Analytical data may be used to support a broader-based project involved with: site characterization and/or remediation; on-site treatment; treatment and/or disposal or health and safety protection of York personnel and the public. Data may also be produced for outside commercial testing and submitted directly to clients for their decision making. In all cases, data must be of known quality.

It is the purpose of the York Quality Assurance Program, as expressed in this Quality Systems Manual, to provide all data which are of known quality. To achieve this, a system is described which controls:

- Preservation of samples
- > Receipt and handling of samples
- Processing and analyses of samples
- > Analytical instrumentation
- > Data verification
- > Data reporting

Section 4 specifies how we demonstrate sound management and maintain client satisfaction.

Section 5 specifies how we demonstrate technical competence in our laboratory.

In addition, this Quality Manual outlines how York complies with:

- ➤ ISO 17025
- ➤ ISO 9001
- NELAC

All personnel are to take an active role in establishing, implementing, and maintaining our quality management program. We do not separate quality from our daily business. Quality cannot be something that we do just to pass audits. Quality is integrated into every facet of the decision-making process in the management of our laboratory and the science that we practice.

Distribution List

The Quality Assurance Officer (QAO) maintains the distribution list for this Quality Manual.

2. Scope

This Quality Manual facilitates:

- Recognition of technical competence for standardized methods, non-routine methods, and laboratory-developed methods we perform
- ➤ Inspection and product certification capabilities and/or services we provide
- Total quality for our administrative and technical systems
- Audits by clients, regulatory authorities and accreditation bodies
- ➤ Meeting the requirements of NELAC, ISO 17025, and ISO 9001
- > Client satisfaction

3. Normative References

Reference List

ISO/IEC 17000, Conformity assessment – Vocabulary and general principles

VIM, International vocabulary of basic and general terms in metrology, issued by BIPM, IEC, IFCC, ISO, IUPAC, IUPAP and OIML.

ISO 9001:2008 – Quality Management Systems – Requirements.

ISO 17025:2005 – General Requirements for the Competence of Testing and Calibration Laboratories.

NELAC 2003 and NELAC 2009-Quality Systems

120 RESEARCH DRIVE 132-02 89th Avenue STRATFORD, CT 06615 Richmond Hill, NY 11418 203-325-1371

FAX 203-357-0166

4. Management Requirements

Section 4.0 Management Requirements

4.1 Organization

Section 4.1 Organization

This section discusses general positions and quality-related responsibilities which provide for the implementation of the Quality Assurance Program and completion of quality control activities. Also discussed is the role of the York Quality Assurance Officer.

4.1.1 Legal Identification / Registration

York Analytical Laboratories, Inc. 120 Research Drive Stratford, Connecticut 06615 203-325-1371 Fax 203-357-0166

E-mail: ClientServices@yorklab.com

York Analytical Laboratories, Inc. (II) 132-02 89th Avenue Richmond Hill, NY 11418 203-325-1371 Fax 203-357-0166

E-mail: ClientServices@yorklab.com

State of Connecticut Department of Health (CTDOH) Certification no. PH-0723 New York State Department of Health (NYSDOH) Certifications no. 10854 and 12058 State of New Jersey Dept. of Environmental Protection (NJDEP) Certification no. CT-005 State of Pennsylvania Registration No. 68-04440 EPA ID NO. CT-005

4.1.2 Laboratory Requirements

The departments of York Analytical Laboratories, Inc. have been organized to satisfy the needs of the Client and regulatory authorities and to meet the NELAC and international standards ISO 17025 and ISO 9001. York Analytical Laboratories, Inc. is comprised of the following Departments or Groups:

Laboratory Director's Office

 120 RESEARCH DRIVE
 STRATFORD, CT 06615
 203-325-1371
 FAX 203-357-0166

 132-02 89th Avenue
 Richmond Hill, NY 11418
 FAX 203-357-0166



Section 4. Management Requirements

Quality Assurance Group

Client Services/Sales Groups

Sample Control Group

Classical Chemistry Group

Organic Preparations Group

Atomic Spectroscopy/Metals Group

Gas Chromatography Group

Gas Chromatography/Mass Spectrometry Groups (Volatiles, Air and Semi-Volatiles)

Report production/Data Management Group



Section 4. Management Requirements

4.1.3 Scope of Management System

The management system covers activities in the laboratory's permanent facilities at 120 Research Drive, Stratford, CT 06615 and 132-02 89th Avenue Richmond Hill. NY 11418. The fields of activities include:

Analysis of environmental samples (water, wastewater, soil, sludge, and air) for Federal and State regulated contaminants in support of private clients.

The laboratory's scope of tests is listed in the our specific Certifications and encompasses volatile organics, semi-volatile organics, pesticides, herbicides, PCBs, metals, and various general chemistry parameters.

4.1.4 Potential Conflicts of Interest

York has no potential conflicts of interest since it is independently owned and operated and provides only environmental laboratory analysis services. The ownership of York does not have any other interest that would be considered a potential conflict of interest.

4.1.5 Organization

A) Management and Technical Personnel

Policy:

The laboratory managerial and technical personnel, irrespective of other responsibilities, have the necessary authority and resources needed to meet the mandates assigned to their areas.

Details:

Responsibilities are detailed in 4.1.5 (F).

Departures from the organizational and management policies in this manual can only be approved by the Laboratory Director.

Departures from quality management system procedures can only be approved by the Quality Assurance Officer or the Laboratory Director.

Departures from test methods or technical standard operating procedures (SOPs) can only be approved by the Laboratory Director. See also section 5.2.

120 RESEARCH DRIVE 132-02 89th Avenue STRATFORD, CT 06615 Richmond Hill, NY 11418 203-325-1371

FAX 203-357-0166



Section 4. Management Requirements

B) Undue Pressure

Policy:

Management and personnel are to be free from any undue internal and external commercial, financial and other pressures that may adversely affect the quality of their work. The integrity of test results is the responsibility of all personnel. Management ensures that employees are never instructed or forced to alter or falsify data.

Details:

The following list provides some guidelines on how employees avoid conflict of interest situations. Employees shall not:

- Falsify records, prepare fraudulent reports, or make false claims
- > seek or use privileged or confidential company information, or data from any Client, for any purpose beyond the scope of employment
- conduct non-laboratory business on laboratory time, or use company facilities or instrumentation to conduct outside interests in business, unless prior approval has been obtained
- > solicit business on their own behalf (rather than the laboratory) from a Client
- ➤ be employed by, or affiliated with, organizations whose products or services compete with laboratory products or services
- have employment that negatively affects or interferes with their performance of laboratory duties
- > compete with the laboratory in the purchase, sale, or leasing of property or goods
- allow association, family, or friends to influence business decisions to their benefit decisions must be made on a strictly business basis, always in the best interest of the laboratory
- make any decision that provides gains or benefits to the employee and/or others
- have personal financial dealings with an individual or company that does business with the laboratory which might influence decisions made on the laboratory's behalf

Firm adherence to this code of values forms the foundation of our credibility. Personnel involved in dishonest activities are subject to a range of disciplinary action including dismissal.

C) Client Confidentiality

Policy:

It is the policy of our laboratory to protect the confidential information and proprietary rights of our Client including the electronic storage and transmission of results.

120 RESEARCH DRIVE STRATFORD, CT 06615 203-325-1371 132-02 89th Avenue Richmond Hill, NY 11418

FAX 203-357-0166



Section 4. Management Requirements

Details and Procedures:

All employees sign an Employee Confidentiality Agreement. The signed agreement is retained in each employee's Human Resources file.

Test results are only released to the Client. Release to someone other than the Client requires the express permission of the Client, except when the situation contravenes State or Federal Legislation and the results must be provided to the appropriate agency. The release of test results to anyone other than the Client requires the permission of the Client and management. Laboratory reports are reviewed for accuracy and completeness prior to release.

D) Operational Integrity

Policy:

The laboratory will avoid involvement in any activities that would diminish confidence in its competence, impartiality, judgment, or operational integrity.

Details and Procedures:

To ensure confidence in laboratory operations a formal quality assurance program is implemented. Technical competence is ensured through check sample programs. Impartiality is assessed through audits and approvals. Judgment is ensured through the hiring of qualified personnel and by continuously refining, upgrading, and improving his or her skills. Operational integrity is reviewed by management on a regular basis at management review meetings to ensure continued suitability and effectiveness of laboratory policies and procedures. Any problems are acted on immediately through corrective action procedures.

E) Organizational Structure

Policy:

The organization and management structure of the laboratory and the relationships between management, technical operations, support services, and the quality management system is defined through the aid of an organizational chart.

Details:

Senior management keeps the most current organizational chart on file. An organizational chart is available with this manual as a reference record-ATTACHMENT A and is considered the official record on the date it is marked in the lower right corner.



Quality Manual

York Analytical Laboratories, Inc.

Section 4. Management Requirements

F) Responsibility and Authority

Laboratory Director

- ➤ develops primary goals, operating plans, policies, and short and long range objectives for the laboratory; implements these following Board of Directors' approval
- > directs and coordinates activities to achieve profit and return on capital
- > establishes organizational structure and delegates authority to subordinates
- ➤ leads the laboratory towards objectives, meets with and advises other executives, and reviews results of business operations; action plans to meet the needs of stakeholders
- represents organization to major Clients, government agencies, shareholders, and the public as necessary
- is knowledgeable of the scope of all processes under supervision
- > provides the necessary resources (personnel, instrumentation, supplies) for the quality assurance program, in order to ensure confidence in the laboratory's results
- ensures instrumentation is maintained and calibrated, reporting all deficiencies (e.g., instrumentation malfunctions) in the appropriate manner
- > maintains current job descriptions
- > maintains records and manages all aspects of testing activities

Technical Director

- > Technical responsibility for SOP preparation to reflect method requirements
- ➤ New Procedural implementations
- > Assessing SOP modifications before implementation
- > Staying current with regulatory needs relative to Technical Procedures
- > Staff training
- ➤ New Technology recommendations/implementations
- > Technical troubleshooting for all areas of the laboratories

Quality Assurance Officer (QAO)

- ➤ ensures that the Quality Management System is established, implemented and maintained in accordance with the ISO 9001, ISO 17025 and NELAC standards
- manages the internal audit program; coordinates lab accreditation activities
- handles the maintenance and distribution of the Quality Manual and associated documents
- maintains a master list of current versions of quality documentation
- trains personnel on Quality Management System activities
- > monitors the Quality Management System
- reports on the performance of the Quality Management System to senior management for review and as a basis for improvement of the Quality Management System
- > supervises the laboratory's double-blind proficiency testing program

Group Leaders

- > responds to York Client Services Group inquiries and provides professional advice
- hires personnel with Laboratory Director
- orientates new personnel



Quality Manual

York Analytical Laboratories, Inc.

Section 4. Management Requirements

- determines technical training needs of personnel
- conducts employee performance reviews
- schedules vacation and coverage
- ensures that all health and safety regulations are followed
- ensures that all Human Rights Legislation are complied with
- prioritizes workload
- facilitates operational concerns in their area
- ensures accurate and consistent testing procedures through the validation of all current procedures and by developing, validating and implementing new procedures
- coordinates purchasing requests
- ensures that the operational needs are within budget and advising management of any discrepancies

Analysts and Technicians

- > maintains records of all quality activities as documented in SOPs and test methods
- handles samples and performing analyses according to SOPs and test methods
- provide input and assists in preparation of SOPs and test methods
- maintain and calibrate instrumentation and instrumentation
- reports deficiencies or malfunctions to the Group Leader
- identifies and records nonconformities on *Corrective Action Reports*
- identifies and recording potential nonconformities on *Preventive Action Requests*
- corrects nonconformities and potential nonconformities
- improves laboratory and/or quality activities on a continuous basis

Project Managers/Client Services

- provides vision and direction for analysis activities
- Responds to Clients' and provides professional advice
- develops and reviews proposals/Quotations
- ➤ Reviews Quality Assurance Project Plans for Clients
- > monitors the progress of Work-in-Process
- reviews reports for selected Clients
- > oversees, standard pricing, customized quotations, and invoicing for tests performed
- > controls the flow of communication between the Client and the laboratory

Administrative/Data Management Personnel

- performs work functions and keeps records as per approved SOPs and/or laboratory policies
- > generate final reports, invoices and data packages for transmittal to Clients
- assist in preparation of SOPs
- identifies and records nonconformities on Corrective Action Reports
- identifies and records potential nonconformities on *Preventive Action Requests*
- corrects nonconformities and potential nonconformities



Section 4. Management Requirements

improves laboratory and/or quality activities on a continuous basis

G) Laboratory Supervision

Policy:

Adequate supervision is provided in each area of the laboratory for all testing and calibration personnel, including trainees, by persons familiar with the methods and procedures.

Details:

Adequate supervision is ensured through designated supervisors as well as through documentation such as this Quality Manual, test methods and SOPs. A thorough orientation and training program is adhered to for all new employees. Ongoing training for regular personnel is required.

H) Technical Management

Policy:

A Group Leader is assigned to each major technical department of the laboratory. They have overall responsibility for the technical operations and the provision of resources needed to ensure the required quality and production of laboratory operations.

Details:

While the Group Leader may at times delegate duties to other personnel, the Group Leader is accountable for any nonconforming activities.

I) Quality Assurance Officer

Policy:

The Quality Assurance Officer is appointed by the highest level of management. The Quality Assurance Officer, who, irrespective of other duties and responsibilities, has defined responsibility and authority for ensuring that the management system related to quality is implemented and followed. The Quality Assurance Officer has direct access to the highest level of management where decisions are taken on laboratory policy or resources.



Section 4. Management Requirements

Details:

This statement notifies all laboratory personnel that <u>Sarah Widomski</u> is the Quality Assurance Officer as authorized by the Laboratory Director. Any change in this position requires the reissue of this section to all holders of controlled copies of the Quality Manual. The following signature also serves as approval for this Quality Manual and affirms senior management's commitment to the policies and procedures set forth in this manual.

J) Managerial Substitutions

Policy:

Deputies for key personnel are appointed to fulfill the key personnel's duties in their absence.

Details:

In the absence of the Quality Assurance Officer, the Technical Director or Laboratory Director will assume his/her responsibilities.

In the absence of the Group Leader, the Laboratory Director, a Technical Director or other Group Leader will assume his/her responsibilities.

Management is responsible for ensuring that current and/or increased workload requirements are met. This includes making adjustments as a result of employee absence. Only fully trained employees are utilized to fulfill the duties of personnel who are absent. If sufficient human resources are not available, management will identify the best possible solution to meet operational requirements.

K) Awareness

Policy:

Management ensures that its personnel are aware of the relevance and importance of their activities and how they contribute to the achievement of the objectives of the management system.

Details:

Supervisors review the details of each employee's job description with the appropriate employee and how the overall Quality Policy Statement (Section 4.2.2) relates to their activities to achieve the objectives of the management system.



Section 4. Management Requirements

4.1.6 Communication Processes

Policy and Details:

Top management ensures that appropriate communication processes are established within the laboratory and that communication takes place regarding the effectiveness of the management system.

Revision History

Revision 2.0	04/30/2010	First Issue of Rewritten Quality Manual
Revision 2.1	11/14/2011	Changed QA Officer name to Teresa Weikel
Revision 2.2	10/06/2014	Changed Acting QA Officer to Robert Bradley
Revision 2.3	07/12/2016	Changed QA Officer name to Magdalena Szymczuk
Revision 2.4	04/15/2017	Changed QA Officer to Aaron Patak, then S.Widomski
Revision 2.5	01/10/2019	Changed York/NY Tech. Dir/QA to Michelle Freeman



Section 4. Management Requirements

4.2 Management System

4.2.1 Policies and Procedures

Policy:

The Quality Management System is established, implemented, and maintained by management. It is applicable to all the fields of testing and activities in which the laboratory is involved and undertakes. All policies, systems, programs, procedures and instructions are documented to the extent necessary to enable the laboratory to assure the quality of results generated. These documents are communicated to, understood by, available to, and implemented by the appropriate personnel.

Details:

The purpose of our Quality Management System is to ensure that all services and products satisfy the Client's requirements and have been designed, manufactured, and delivered under controlled conditions.

The effectiveness of the Quality Management System is assessed in several ways:

- by a program of planned internal audits, covering all aspects of the operation of the quality management system
- by regular management reviews of the suitability and effectiveness of the quality management system
- by analysis of potential and actual problems as shown by Client complaints and supplier and subcontractor assessments
- > by other methods approved from time to time by the Laboratory Director

This Quality Manual and associated documents (including procedures) and records serves as the quality plan for the laboratory. Other documents and records include:

- > standard operating procedures
- > quality control plans in test methods
- > organizational charts
- proposals and Quality Assurance Project Plans (QAPP)
- project management schemes



Section 4. Management Requirements

4.2.2 Quality Policy Statement

Policy:

The policies and objectives for laboratory operations are documented in this Quality Manual. The overall objectives are set out in the Quality Policy Statement and reviewed during management review. The Quality Policy Statement is issued under the authority of the Laboratory Director on the effective date.

Quality Policy Statement:

To ensure accurate and timely environmental laboratory analysis services and to continuously meet or exceed the stated or implied expectations of our Clients through day-to-day interactions.

Effective Date: April 30, 2010

- a) Management commitment to good professional practice and quality of services provided to the Client: analyses and calibrations are always carried out in accordance with stated standardized methods and Clients' requirements. Requests to perform tests that may jeopardize an objective result or have a low validity are rejected.
- b) Standards of service include:
 - Client Satisfaction
 - Quality
 - > Timeliness

Excellence in the workplace is promoted by providing all employees with the knowledge, training, and tools necessary to allow for the completion of accurate and timely work.

- c) *Purpose of management system related to quality*: to manage our business by meeting the needs of our Clients.
- d) *Personnel*: familiarize themselves with quality documentation and implement the policies and procedures in their work.
- e) Management is committed to complying with NELAC, ISO 17025 and ISO 9001 international standards and to continually improve the effectiveness of the management system: the objective of this Quality Manual is to document the compliant policies and associated procedures that are integrated into our daily activities. Continual improvements are established, implemented, and integrated into the management system. Additional objectives include:



Section 4. Management Requirements

- > to establish the level of the laboratory's performance
- > to make test method changes to improve performance within regulatory guidelines
- to participate in proficiency testing or quality evaluation programs with regulatory bodies
- ➤ to ensure that all personnel are trained to a level of familiarity with the quality management system appropriate to the individual's degree of responsibility
- ➤ to improve and validate laboratory methodologies by participation in method validation collaborative tests, where applicable

4.2.3 Commitment to the Management System

Policy:

Top management is committed to the development and implementation of the management system and continually improving its effectiveness.

Details:

The results of the management system are regularly reviewed during management review (see Section 4.15) and continual improvements are made as outlined in Section 4.10 – Improvements.

4.2.4 Communication of Requirements

Policy:

Top management communicates to the organization the importance of meeting Client requirements as well as statutory and regulatory requirements.

Details:

In general, the underlying message in all oral and written management communications involves meeting the aforementioned requirements. Meeting Client requirements ensures that ongoing business relationships secure the contracts that keep everyone employed. Meeting statutory and regulatory requirements ensures that laboratory operations will not be disrupted and the organization can continue to meet Client needs.



Quality Manual

York Analytical Laboratories, Inc.

Section 4. Management Requirements

4.2.5 Quality Manual

Policy:

This Quality Manual outlines the structure of the documentation used in the quality management system. This Quality Manual makes reference to supporting procedures including technical procedures and is maintained up to date.

Details:

This quality management system is structured in three tiers of documentation. The tiers are as follows:

- 1. Quality Manual
- 2. Standard Operating Procedures and Reference Methods
- Records

For most Clients, this Quality Manual and the associated documents form a general Quality Plan. If necessary, specific Quality Assurance Project Plans (QAPP) will be prepared on a 'per-Client' basis. These QAPPs will modify the general requirements stated in the Manual and associated documents.

All of the above documents are controlled documents in yellow only. The following records and directive documents are referenced in the Quality Manual, but maintained separately:

- > copies of the Quality Policy Statement posted in the laboratory (section 4.2.2)
- identification of resources and management review (section 4.15.1)
- > job descriptions (section 5.2.4)
- > statistical techniques (section 5.9)
- > test reports (section 4.13.2 and 5.10)
- identification of the laboratory's approved signatures (section 5.10.2)
- laboratory's scope of tests (section 4.1.3)
- instrumentation inventory and records (sections 5.5.4 and 5.5.5)
- > calibration status indicators (section 5.5.8)
- reference standards inventory (section 5.6.3)
- > verification records (section 5.9)
- > quality control plan / criteria for workmanship (section 5.4.1)
- > corrective action records (section 4.11)
- > preventive action records (section 4.12)
- > client complaint records (section 4.8.1)
- ➤ audit schedule and records (section 4.14.3)
- > procurement and subcontracting records (sections 4.6 and 4.5.4)



Section 4. Management Requirements

- > training records (section 5.2.5)
- > master list of documentation (section 4.3.2)
- > confidentiality agreements (section 4.1.5 C)
- > contract review (section 4.4.2)
- > validation of test methods (section 5.4.5)
- ➤ facility floor plans (section 5.3.1)

4.2.6 Technical Management and the Quality Assurance Officer

4.2.7 The roles and responsibilities for technical management (Group Leaders) and the Quality Assurance Officer are outlined in section 4.1.5 (F) of this manual.

Technical management (Group Leaders) ensures that section 5 of this manual is implemented and maintained. The Quality Assurance Officer ensures that section 4 of this manual is implemented and maintained.

4.2.8 Maintenance

Policy and Details:

Top management ensures that the integrity of the management system is maintained when changes to the management system are planned and implemented.

Revision History

Revision 2.0	04/30/2010	First Issue of Rewritten Quality Manual
Revision 2.1	11/14/2011	Changed QA Officer name to Teresa Weikel
Revision 2.2	10/06/2014	Changed Acting QA Officer to Robert Bradley
Revision 2.3	07/12/2016	Changed QA Officer name to Magdalena
Revision 2.4	04/15/2017	Changed QA Officer to Aaron Patak, the S. Widomski
Revision 2.5	01/10/2019	Changed York/NY Tech. Dir/QA to Michelle Freeman

4.3 Document Control

Policy: The SOP# ADMINDOC043010 is used to control all quality management system documents. These may include documents of external origin, such as regulations,



Section 4. Management Requirements

standards, other normative documents, test and/or calibration methods, as well as drawings, specifications, instructions, and manuals.

Details:

Document means any information or instructions including policy statements, procedures, specifications, calibration tables, charts, text books, posters, notices, memoranda, software, drawings, and plans. These may be in various media, whether hard copy or electronic and they may be digital, analog, photographic or written.

The documents to be controlled include:

- Quality Manual
- > Standard Operating Procedures
- > Forms
- > Standards

The control of data related to testing and calibration is covered in section 5.4.7. The control of records is covered in section 4.13.

4.3.1 Document Approval and Issue

4.3.1.1 Review / Approval / Master List

Policy and Details:

All documents issued to personnel in the laboratory as part of the quality management system are reviewed and approved for use by authorized personnel prior to issue (i.e., reviewed by personnel knowledgeable in the documented activity and then approved by management). A master list identifying the current revision status and distribution of documents in the quality management system is readily available in order to preclude the use of invalid and/or obsolete documents (see SOP# ADMINDOC043010). A revision history of documents is also maintained. Documents are formally reviewed on a biennial basis to ensure their continuing suitability. APPENDIX B contains a current Master List of Documents.

4.3.1.2 Availability and Obsolete Documents

Policy and Details:

The master list includes all current controlled documents. The master list document is organized with the following information:



Section 4. Management Requirements

- Description
- > SOP Number
- ➤ Date of Issue (effective date of each procedure)
- Revision Number
- ➤ Date of Revision (effective date of each current revision)

Controlled documents are approved before issue.

The SOP# ADMINDOC043010 for document control ensures that:

- authorized editions of appropriate documents are available at all locations where operations essential to the effective functioning of the laboratory are performed
- documents are periodically reviewed and where necessary revised to ensure continuing suitability and compliance with applicable requirements
- invalid or obsolete documents are promptly removed from all points of issue or use to assure against unintended use
- ➤ obsolete documents retained for either legal or knowledge preservation purposes are suitably marked (i.e., stamped "OBSOLETE" and dated)

4.3.1.3 Identification

Policy and Details:

All quality management system documentation is identified by:

- > date of issue and/or revision number
- > page numbering
- > total number of pages (e.g., page 5 of 5)
- > issuing authority (i.e., approval signature)

4.3.2 Document Changes

4.3.2.1 Review / Approval

Policy:

Changes to documents are reviewed and approved by the same function (i.e., personnel or position) that performed the original review unless specifically designated otherwise.

Details:

Developments in policies and procedures require documents to be changed from time to time. Changes to documents receive the same level of review and approval as the originals.



Section 4. Management Requirements

The Quality Manual is reviewed annually by the Quality Assurance Officer. Records are kept of this review.

Test methods and SOPs are reviewed on a biennial basis. Procedures for this are outlined in SOP# ADMINDOC043010.

Obsolete documents are withdrawn, but are retained for archive purposes and clearly labeled as obsolete.

4.3.2.2 Identification of Changes

Policy:

The nature of document changes is identified in the document.

Details:

As outlined in SOP# ADMINDOC043010.

In general, the nature of changes is described in the document. Revision history is recorded at the end of the document.

4.3.2.3 Amendments by Hand

Policy and Details:

Hand-written amendments are clearly marked, initialed, and dated by the Laboratory Director and/or the QA/QC Officer on all controlled yellow copies.

4.3.2.4 puterized Documents

Policy and Details:

The SOP# ADMINDOC043010 details how changes in documents maintained in computerized systems are made and controlled.

Revision History

None



Quality Manual

York Analytical Laboratories, Inc.

Section 4. Management Requirements

4.4 Review of Requests and Contracts

4.4.1 Policies and Procedures

Policy:

The SOP AMINCONTRACT043010 is used to review requests or contracts. This procedure ensures that:

- a) the Client requirements including the methods to be used are adequately defined, documented and understood (see section 5.4.2)
- b) the laboratory has the licensing, capability and resources to meet the requirements
- c) the appropriate testing method is selected and capable of meeting the Client's requirements or data quality objectives (see section 5.4.2)

Any differences between the request and the contract are resolved before any work commences. Each contract must be acceptable by both the laboratory and the Client.

Details:

The request and contract review is conducted in a practical and efficient manner, and the effect of financial, legal, and time schedule aspects are taken into account.

The review of capability establishes that the laboratory possesses the necessary physical, personnel, and information resources, and that the laboratory's personnel have the skills and expertise necessary for the performance of the tests in question. The review may also encompass results of earlier participation in inter-laboratory comparisons or proficiency testing and/or the running of trial test using samples or items of known value in order to determine uncertainties of measurement, limits of detection, and confidence limits.

The contract review ensures that each Client's requirements are adequately defined and documented before the service or product is ordered or dispatched. This should ensure that any order, once accepted, can be completed without delay, and that the Client's requirements including delivery date, technical specification, and cost can be met.

If the contract review highlights any ambiguities or uncertainties then the Client will be contacted and the problem resolved before the order is accepted.

The SOP AMINCONTRACT043010 also describes the activities that take place should there be a subsequent amendment to a Client's order.

Typical types of contracts include:



Section 4. Management Requirements

- > approved service quotations
- > confidentiality agreements
- > non-disclosure agreements
- > sample submission requests
- memorandum of agreement
- memorandum of understanding
- research proposals and contracts
- verbal orders (oral agreements)
- > activity plans

4.4.2 Records of Review

Policy:

Records of request and contract review, including significant changes, are maintained. Records of pertinent discussions with a Client relating to the Client's requirements or the work during the period of execution of the contract are also maintained.

Details:

For review of routine and other simple tasks, the date and the identification (e.g., initials) of the person in the laboratory responsible for carrying out the contracted work are considered adequate. For repetitive routine tasks, the review need be made only at the initial enquiry stage or on grant of the contract for on-going routine work performed under a general agreement with the Client, provided that the Client's requirements remain unchanged. For new, complex or advanced testing tasks, a more comprehensive record is maintained.

4.4.3 Review of Subcontracted Work

Policy:

Request and contract review also includes work that is subcontracted by the laboratory.

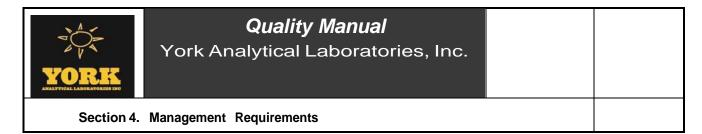
Details:

Subcontractor laboratories are reviewed as described in section 4.5.

4.4.4 Notification of Client

Policy and Details:

Clients are informed of deviations from the contract. This is typically communicated to the Client prior to the performing the deviation or disclosed in the final report narrative or qualifiers.



4.4.5 Contract Amendment

Policy and Details:

If a contract needs to be amended after the work has commenced, the same contract review process is repeated and any amendments are communicated to all affected personnel.

Revision History

4.5 Subcontracting of Analyses and Calibrations

4.5.1 Subcontractor Competence

Policy:

Work that must be subcontracted due to:

- > unforeseen circumstances, instrument or OC failures
- workload
- large contracts
- > contracts requiring some extra technical expertise
- > Tests not performed in-house

is subcontracted to a technically competent laboratory.

Details:

The subcontracted laboratory demonstrates technical competence by possession or receipt of one or more of the following:

- recognized technical accreditation- NYSDOH NELAC or other NELAC accreditation body or other certification where applicable
- satisfactory performance of appropriate quality control check samples, certified reference material, in-house reference material or replicate analysis-NELAC labs do not need this documentation
- Review of the subcontractor's quality management system by our QA Officer

It is the responsibility of the Quality Assurance Officer to assess and approve the competence level of subcontractor laboratories with particular attention to their certifications which are maintained in the Quality Assurance network drive.

4.5.2 Client Approval

Policy:

Clients are advised of work (or any portion thereof) that is being subcontracted to another laboratory and their approval is obtained (preferably in writing). Upon log-in at the lab, a Subcontract Notification Form is generated by Sample Control and e-mailed immediately to the Client. In some cases an email record will serve this purpose.



Section 4. Management Requirements

Details:

Clients are advised of subcontracted work through fee schedules or any type of contract listed in section 4.4.1.

4.5.3 Assurance of Subcontractor Competence

Policy:

The laboratory is responsible to the Client for the subcontractor's work. Technical competence of subcontractor laboratories is demonstrated through various records.

Note – there may be circumstances where the Client specifies which subcontractor is to be used. In such cases we may not be able to demonstrate the competence of the subcontractor and therefore are not responsible for the results.

Details:

Records of subcontractor competence may include, but are not limited to, the following:

- > accreditation certificates or documentation
- > registration certificates
- > check sample results
- > audit results
- > approval by the Quality Assurance Officer

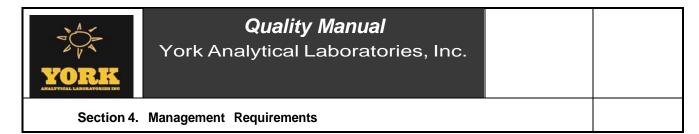
4.5.4 Subcontractor Register

Policy:

A register of all subcontractors performing tests is maintained in the Quality Assurance network drive.

The approved register of subcontractors and all relevant records are maintained by the Quality Assurance Officer.

Revision History



4.6 Purchasing Services and Supplies

4.6.1 Policies and Procedures

Policy:

The SOP ADMINPURCHASESING043010 is used to select and purchase services and supplies. The SOP ADMINPURCHASESING043010 is used for procurement, reception, and storage of supplies. Individual method SOPs dictate the materials to use. No modification of this is allowed without athorization.

Details:

Consumable materials are stored according to the appropriate test method, SOP, or work instruction.

4.6.2 Specifications

Policy:

Only services and supplies of the required quality are used. These quality requirements are detailed in laboratory SOPs under the "*Materials Required*" section and will identify the appropriate minimum specifications when necessary.

Details:

Packing slips are checked against package content labels and matched with the Purchase Order if accepted. Once accepted, the packing slip is dated and initialed as evidence of compliance. Certificates of analysis (COA) are maintained on file after the COA is checked to ensure the received item meets minimum specifications.

Chemicals are purchased with manufacturer's certificates where possible. Uncertified chemicals are purchased from ISO 9000 registered companies where possible. Whatever the source, the laboratory verifies the quality of the standards by comparing the new batch of standards to the old. Due regard is paid to the manufacturer's recommendations on storage and shelf life.

Reagents are generally purchased from manufacturers who have a quality management system based on ISO 9000. The grade of any reagent used (including water) is stated in the method together with guidance on any particular precautions to be observed in its preparation or use.



Section 4. Management Requirements

Where no independent assurance of the quality of procured goods or services is available or the supplier's evidence is insufficient the laboratory ensures that purchased goods and services comply with specified requirements. Where possible and practical the laboratory ensures that goods are inspected, calibrated, or are otherwise in compliance with any standard specification relevant to the calibrations or tests concerned.

4.6.3 Purchasing Documents

Policy:

Purchasing requests are recorded on the Purchase Order form and contain data describing the product ordered. The Purchase Order is reviewed and approved for technical content prior to release.

Details:

The description may include type, class, grade, precise identification, specifications, drawings, inspection instructions, other technical data including approval of test results, quality required and quality management system standard under which they were produced.

The completion of the Purchase Order is the responsibility of the originator.

4.6.4 Approved Suppliers

Policy:

Suppliers of critical services are evaluated and approved before use. An approved supplier list is maintained.

Details:

Audits or tender evaluation is conducted to qualify suppliers of critical services prior to use. The criteria for evaluation may include, but is not limited to the following:

- > references
- accreditation
- > formal recognition

The records are maintained by purchasing personnel. **SOPs detail the acceptable vendors for all materials.**



Section 4. Management Requirements

Revision History

Revision 2.0 04/30/2010 First Issue of Rewritten Quality Manual

4.7 Service to the Client

4.7.1 Service

Policy:

Client requests are clarified for the Clients or their representatives. Furthermore the Client or their representative will be afforded the right to monitor the performance of the laboratory in relation to the work performed, provided that the laboratory ensures confidentiality to other Clients.

Details and Procedures:


Service to the Client includes:

- Affording the Client or the Client's representative reasonable access to relevant areas of the laboratory for the witnessing of work performed for the Client; it is understood that such access should not conflict with rules of confidentiality of work for other Clients or with safety.
- ➤ Preparing, packaging, and dispatching of test data needed by the Client for verification purposes.
- Maintaining of open contacts. The Client values advice and guidance in technical matters, and opinions and interpretations based on results. Contact with the Client, especially in large assignments, should be maintained throughout the work by Client Services personnel. The laboratory should inform the Client of any delays or major deviations or issues encountered during the performance of the tests.

4.7.2 Feedback

Policy and Details:

The laboratory seeks feedback from the Client. Positive and negative feedback can be obtained passively through ongoing communications with the Client (e.g., review of test reports with Clients) or actively through Client satisfaction surveys. The feedback is used to improve the quality management system, testing activities, and Client service.



Section 4. Management Requirements

Revision History

Revision 2.0 04/30/2010 First Issue of Rewritten Quality Manual

4.8 Complaints

4.8.1 Policies and Procedures

Policy:

The SOP ADMINCOMPLAINTS 04302010 is used for resolving complaints received from Clients or other parties. Records are maintained of all complaints and follow-up.

Details:

Records of complaints include the following information:

- ➤ details of the complaint
- > investigation
- > corrective action
- > follow-up verification

See also section 4.11.

All personnel are responsible for recording and responding to complaints.

Revision History

4.9 Control of Nonconforming Analyses

4.9.1 Procedures to Control Nonconforming Work

Policy:

The SOP ADMINNONCONFORM 04302010 is used to control any aspect of testing, or the results of this work, when they do not conform with the test methods, SOPs or the agreed to requirements of the Client.

Details:

The procedure ensures that:

- Responsibilities and authorities for the management of nonconforming work are designated and actions (including halting of work and withholding of test reports as necessary) are defined and taken into consideration when nonconforming work is identified
- ➤ an evaluation of the significance of the nonconforming work is made
- correction is taken immediately, together with any decision about the acceptability of the nonconforming work
- where necessary, the Client is notified and the work is recalled
- the responsibility for authorizing the resumption of work is defined

Identification of nonconforming work or problems with the quality management system or with testing activities can occur at various locations within the quality management system and technical operations such as:

- Client complaints
- > quality control
- instrument calibration
- > checking of consumable materials
- > staff observations or supervision
- > test report review
- > management reviews
- > internal or external audits

4.9.2 Root Cause Analysis

Policy:

Where evaluation indicates that nonconforming work could recur or that there is doubt about the compliance of the laboratory's operations with its own policies and procedures,



Section 4. Management Requirements

the corrective action procedures given in 4.11 are followed to identify the root cause(s) of the problem and to eliminate cause(s).

Details:

The SOP ADMINCORRACTION043010 outlines the recording of the root cause analysis for investigating nonconforming work.

Situations warranting corrective action investigation include:

- ➤ failure to comply with test method including all applicable procedures necessary to ensure the integrity and representative nature of the sample
- presentation of uncertain knowledge as to compliance with test methods including all applicable procedures necessary to ensure the integrity and representative nature of the sample
- ➤ failure or suspected failure in method performance as demonstrated by results provided by quality control samples
- lack of relevant evidence provided by quality audit, proficiency testing, or Client feedback
- ➤ lack of relevant evidence provided by data validation
- > neglect to check the inherent property of the sample that compromises the testing

Revision History



Quality Manual

York Analytical Laboratories, Inc.

Section 4. Management Requirements

4.10 Improvements

4.10.1 Policies and Procedures

Policy:

The laboratory continually improves the effectiveness of its management system through the use of the quality policy, quality objectives, audit results, analysis of data, corrective actions, and management review.

Details:

The laboratory has implemented a continual improvement philosophy within the management system. Every employee in the laboratory is encouraged to suggest new ideas for improving services, processes, systems, productivity, and the working environment.

Opportunities for improvement of operations and processes are identified by managers on a continual basis from ongoing feedback on operations and through management reviews. Opportunities for improvement of services are identified by anyone within the organization including Sales, Marketing and Client Services.

Inputs for improvement opportunities are obtained from the following sources:

- ➤ Client satisfaction surveys and any other Client feedback
- > market research and analysis
- > employees, suppliers, and other interested parties
- internal and external audits of the management system
- > records of service nonconformities
- ➤ data from process and service characteristics and their trends

Opportunities for improvement may also be identified on a special project basis. The following are listed only as examples:

- > improving usefulness of bench space
- reducing excessive inspection/analysis
- > reducing excessive handling and storage
- > reducing test/calibration failures

Opportunities for improvement from daily feedback on operational performance (i.e., internal audits, Client feedback, test/calibration failures) are evaluated by the Laboratory Director or Quality Assurance Officer. Typically, they are implemented through the corrective and preventive action system.



Section 4. Management Requirements

Opportunities for improvement from analysis of longer-term data and trends are evaluated and implemented through the management review process. They are prioritized with respect to their relevance for achieving quality objectives. When opportunities for improvement are no longer supported by the current policy and objectives, management will establish new quality objectives, and possibly change the policy. The process for this evaluation is described in Section 4.15. Longer-term improvement projects are initiated through the management review process, as well as the corrective and preventive action system.

Service improvement opportunities are evaluated by management. They are implemented through the supervisor of the laboratory who ensures that the improvements are validated as outlined in Section 5.4 of this manual and appropriate level of quality control is performed on an ongoing basis.

Revision History



Section 4. Management Requirements

4.11 Corrective Action

4.11.1 General

Policy:

The SOP ADMINCORRACTION043010 is utilized for implementing corrective action when nonconforming work or departures from policies and procedures in the quality management system or technical operations have been identified. The procedure requires that appropriate authority be designated for the implementation of corrective actions. The procedure includes cause analysis, selection and implementation of corrective action, and monitoring of actions.

Details:

Problems with the quality management system or technical operations of the laboratory may be identified through a variety of activities, such as control of nonconforming work, internal or external audits, management reviews, feed-back from Clients, or staff observations.

Corrective action investigations are documented and required changes to operational procedures are implemented. The corrective action request (CAR), investigation and resolution are recorded on a CAR form.

4.11.2 Cause Analysis

Policy:

Corrective action always begins with an investigation to determine root cause(s) of the problem (see SOP ADMINCORRACTION043010).

Details:

Potential causes of the problem could include Client requirements, the samples, sample specifications, methods and procedures, personnel skills and training, consumable materials, or instrumentation and its calibration.

4.11.3 Selection and Implementation of Corrective Actions

Policy and Details:



Section 4. Management Requirements

After determining the cause(s) of the problem, potential corrective actions are identified. The most likely action(s) (this includes practical and/or reasonable) are selected and implemented to eliminate the problem and to prevent recurrence. It should be noted that any corrective actions taken to eliminate the cause(s) of nonconformities or other departures are to a degree appropriate to address the magnitude of the problem and commensurate with the risks encountered (Note – in plain language, this means determine whether the benefit outweighs the cost). Controls are applied to prevent recurrence. The laboratory documents and implements the required changes resulting from corrective action investigations.

4.11.4 Monitoring of Corrective Action

Policy:

After implementing the corrective action(s), the laboratory monitors the results to ensure that the actions taken have been effective in overcoming the problems originally identified.

Details:

Monitoring is assigned to an appropriate individual such as the originator of the CAR or the originator's manager. Changes resulting from corrective action are documented.

4.11.5 Additional Audits

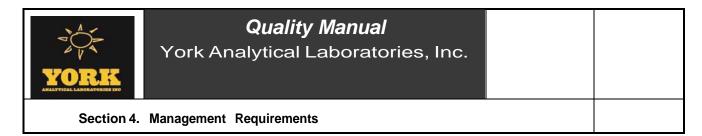
Policy:

Where the identification of nonconformities or departures casts doubts on compliance of policies, procedures, regulations, international quality standards, the appropriate areas of activity are promptly audited in accordance with section 4.14.

Details:

Special audits follow the implementation of corrective actions to confirm their effectiveness. A special audit is only necessary when a serious issue or risk to the business is identified. Special audits are carried out by trained and qualified personnel who are [whenever resources permit] independent of the activity to be audited. See section 4.14 for more details.

Revision History



4.12 Preventive Action

4.12.1 Preventive Action Identification

Policy:

Opportunities for needed improvement and potential sources of nonconformities, either technical or with the quality management system shall be identified. If action is required, action plans are developed, implemented and monitored, to reduce the likelihood of occurrence of such nonconformities and to take advantage of the improvement opportunities.

Details:

Records of preventive action include the following information:

- details of potential nonconformities
- > investigation
- > preventive action
- ➤ follow-up verification

These records are maintained in the Preventive Action Request (PAR) form/binder.

4.12.2 Preventive Action Plans

Policy:

The preventive action procedure includes the initiation of such actions and application of controls to ensure that they are effective.

Details:

Preventive action may result from the review of operational procedures and analysis of data. Analysis of data includes trend analysis, analysis of proficiency testing results, and risk analysis.

The SOP ADMINPREVACTION043010 is utilized to implement opportunities for needed improvement and prevent potential sources of nonconformities.

Revision History



Section 4. Management Requirements

4.13 Control of Records

The York Quality Assurance Program has been developed to provide analytical results of known quality. To demonstrate that quality has been achieved, York maintains a record management system that includes documents pertinent to the analytical performance of the laboratory. Laboratory records are maintained in two broad categories.

- Documents which are specific to a project or a group of samples within an ongoing project, such as chain-of-custody, and raw analytical data.
- Documents which demonstrate overall laboratory operation, such as instrument log books and control charts. These records will directly affect the data for a specific project, but in general their applicability is not limited to one project.

This procedure addresses identification, collection, indexing, access, file, store, maintain, protect, backup, and disposal of quality and technical records. To outline procedures for the protection and backup of data/records held on computers.

4.13.1 General

This procedure applies to all quality and technical records. Quality records include audit reports, management review, corrective action requests, and preventive action requests. Technical records include observations, calculations, derived data, calibration records, personnel records, and test reports.

4.13.1.1 Procedures

Policy:

The SOP ADMINRECORDS043010 is used to identify, collect, index, access, file, store, maintain, protect, backup, and dispose quality and technical records. Quality records include reports from internal audits and management reviews as well as corrective and preventive action records.

Details:

Records are available to demonstrate conformance to requirements and effective operation of the Quality Management System. Quality records from suppliers are also controlled.



Section 4. Management Requirements

All records, (electronic and hard copy) including test reports, are safely stored and held secure in locked areas, and in confidence to the Client. Records are maintained in the designated archival area for **five** (5) years with the exception of potable water conducted from NY which is 10 years.

4.13.1.2 PROJECT RECORDS

Separate files are maintained for each project. Filing of records for a specific project shall be by the unique project identification number assigned by the laboratory for that project. Within a project file, categories of information are filed separately. Upon completion of all projects (SDGs), the file contents are scanned to an unalterable image file (.pdf) and archived removable hard disk media. Such media are held for a period of 5 years. Paper copy is maintained for 30 days after data submission. Following is a brief discussion of each item that is maintained for each project file.

A - Correspondence

All correspondence pertinent to the analytical program shall be maintained. This includes letters to and from clients and internal memorandums. Correspondence should be filed chronologically.

B - Chain-of-Custody

Chain-of-custody records shall be maintained by the laboratory. The chain-of-custody forms should be filed for samples as received and should be placed in the project file immediately after they are signed by Sample Control personnel.

C - Request for Analysis

Analysis requests provided by the field personnel are maintained in this file. Also, any changes or additions to the analytical program should be documented in this file.

D - Calibration Records

In general, calibration records are maintained with laboratory operation records. However, if an analytical program requires a calibration which is performed solely for a project, the records shall be maintained in this file. If calibration is performed as an integral part of the analytical process, the calibration records should be maintained with the analytical data. If these items are in the Element LIMS system, this is not required.



Section 4. Management Requirements

E - Analytical Data

Analytical data files should be complete for a group of samples. The file should contain raw analytical data, processing of the data and/or data reduction, and any data validation. It should be possible to use data files to completely demonstrate that the data have been adequately obtained, processed, and reviewed.

G - Quality Control Samples

If quality control samples, such as field blanks, are processed for a specific project, the data shall be maintained with the project file. The results of quality control samples processed on a general basis are included in the laboratory operations files. Statistical evaluation of quality control sample data for a project shall also be maintained in this file.

If quality control samples are processed as an integral part of a group of samples such that the data cannot be readily separated, the quality control sample data can be stored with the analytical data.

H - Data Reports

Complete copies of all reports issued by the laboratory are accessible on the Network and are not stored with the project files.

I - Project-Specific Requirements

If a project requires analytical procedures other than what is adopted in the York Quality Assurance Program, the requirements shall be included in this file. Specific requirements may be due to government regulations, specific contracts, or project need. Changes from stated practice can be, for example, frequency of QC sample analysis, test method, statistical data evaluation, and reporting format.

If it is necessary to adopt a new analytical procedure, a procedure different than conventionally used, or alter an existing procedure, the method used for the project must be documented. If the analytical procedure is developed by York as part of the analytical program, the procedure shall be documented and included. If an existing procedure is altered, the Analyst or Group Leader shall prepare a memorandum to the project file stating what the changes were and the justification for change.

J - Nonconformance

Nonconformance's and subsequent corrective actions which are specific to a project are included in this file. The record should be in the form of a memorandum (or



Section 4. Management Requirements

copy of other records discussed in this manual) with the nonconformance stated, how it was corrected, and the approval for the correction. A separate file for each incidence is not required, the file should be maintained chronologically.

K - QA Plan

If a specific Quality Assurance Project Plan, and revisions, are prepared for a project, they shall be stored in this file.

L - Miscellaneous

The miscellaneous file includes all records not applicable to the previous categories.

4.13.1.3 GENERAL LABORATORY OPERATIONS RECORDS

General laboratory records document overall laboratory performance and operations. These records are filed separately from project records and will be maintained so they can be referenced to project records if necessary. Examples of general records pertinent to project records are instrument log books and computer software verifications.

There are two types of general laboratory records:

- < Documents which demonstrate laboratory performance
- < Reference documents for laboratory operations

Records which demonstrate laboratory performance shall be filed in categories in a manner similar to project files. Reference documents are not indexed and their usage is not controlled.

Many of the laboratory operations records are in daily use, such as the Master Log Book, instrument calibration logs, and control charts. It is not intended that the records be stored daily while they are in use. However, when individual log books, etc. are filled, they shall be placed in the files.

Following is a brief discussion of the General Lab Operations records:



Section 4. Management Requirements

A - Sample Log Books

The Sample Log Books chronologically record all samples entering the laboratory, independent of project designation.

B - Instrument Calibration Logs

All calibration performed independent of a specific project shall be recorded by instrument. A separate file should be maintained for each instrument subject to calibration. These files are scanned and archived on the network by instrument and date.

C - Instrument Maintenance Logs

Separate maintenance files should be kept for each instrument incorporated in the preventive maintenance program. The file shall include records of maintenance performed in-house or by outside groups.

D - Performance Evaluation Records

Laboratory participation in Performance Evaluation Programs shall be documented in this category. If performance standards are analyzed as part of the overall quality control sample program, the results should be included in Category G.

E - Certification Program (NY, CT, NJ, PA) Records

If the laboratory participates in certification programs, such as the NELAP, ELAP, etc. program, the results shall be maintained in this category. Records should include all correspondence, analytical data, agency results, etc.

F - Control Charts

Control charts are generated and maintained on the Element LIMS.

G- Purchased Material Certificates

All information which verifies that purchased materials meet the requirements of the laboratory should be maintained. Certification may be supplied by a vendor or from in-house verification analysis. Separate files should be kept for chemicals, gases, water, glassware, etc.

These certificates are scanned and entered into LIMS.



Section 4. Management Requirements

4.13.1.4 RECORD CONTROL

The individual responsible for the records management system is the QA Officer. For hard copy records, this person shall:

- ➤ Initiate new files
- Add new records to existing files, initiate new files within a category, and update any index
- Assist laboratory personnel in withdrawing and returning records.

To maintain control of hard copy records within the laboratory, a Records Accession LOG is maintained. The LOG indicates:

- Project from which file is borrowed
- Date and person borrowing record
- Date returned to the record system

The dating format for records is MM/DD/YYYY.

4.13.2.1 Record Integrity

Policy:

All records are to be legible and shall be retained in such a way that they are readily retrievable in facilities that provide a suitable environment to prevent damage or deterioration and to prevent loss.

Details:

The retention time for hard copy and electronic records is set at **five** years. For the State of NY potable water, the time is extended to 10 years.

Records may be in the form of any type of media, such as hard copy or electronic media.

4.13.2.2 Record Security

Policy:

All records are held secure and in confidence.

Details:

Access to records is secured through limited access areas and computer access via user defined privileges.



Section 4. Management Requirements

4.13.2.3 Records Backup

Policy:

The SOP ADMINRECORDS043010 is followed to protect and backup data/records held on computers at all times and to prevent unauthorized access to or amendment of data/records on computers.

Details:

Data are password protected.

Backups ensure integrity and availability of data / information in the event of a system / power failure. Backup is done to a DATTO system and simultaneously to a Cloud backup solution maintained by our outside IT consultants.

4.13.3 Technical Records

4.13.3.1 Record Information

Policy:

Original observations, calculations, derived data and sufficient information to establish an audit trail, calibration records, personnel records and a copy of each test report issued are retained for five years (ten years for NY State potable water data).

The records for each test shall contain sufficient information to facilitate, if possible, identification of factors affecting the test uncertainty and to enable the test or calibration to be repeated under conditions as close as possible to the original. The records include the identity of personnel responsible for sampling, performing of each test and/or calibration and checking of results.

Details:

Technical records are accumulations of data (see 5.4.7) and information that result from carrying out tests and/or calibrations and which indicate whether specified quality or process parameters are achieved. They may include forms, contracts, work sheets, work books, note books, instrument printouts, magnetic media, check sheets, work notes, control graphs, test reports, calibration certificates, Client's notes, papers and feedback, and test reports to Clients.

The records for each test contain sufficient information to permit its reconstruction. Records include:

- > date of sampling
- > sample receipt
- > sample handling and storage



Section 4. Management Requirements

- identification of personnel
- > analyst proficiency
- instrumentation identification and performance
- > calibration records
- > media performance, where appropriate
- > test batch # or lot #, where appropriate
- > results
- reports (mailed, e-mailed, faxed)
- > review

Note – the above records may be stored in separate locations. They are cross-referenced for easy retrieval.

4.13.3.2 Recording

Policy:

Observations, data, and calculations are clearly and permanently recorded and identifiable to the specific job at the time they are made.

Details:

Handwritten records must be legible and made with indelible ink immediately after an observation, after data is collected and/or after calculations are made.

4.13.3.3 Corrections to Records

Policy:

Changes to test data are made so as not to obscure or delete the previous data entry.

Details:

Mistakes are crossed out and the correct value entered alongside. Mistakes are not erased, made illegible, or deleted. All alterations to records are signed or initialed by the person making the correction. In the case of computer-collected data, similar measures are taken to avoid loss or change of original data.

Revision History



Section 4. Management Requirements

4.14 Internal Audits

4.14.1 Internal Audit Program

Policy:

The internal audit program involves periodic audits conducted according to a predetermined schedule for each year. This program is defined on an annual basis and conducted as outlined in this section with further details found in SOP ADMININTAUDIT043010. All elements of this Quality Manual will be audited each year and all relevant laboratory records are available to personnel conducting the audit. These audits are performed to verify operations continue to comply with the requirements of this Quality Manual and are effective.

Details:

The Quality Manual, test procedures, and laboratory results are verified for compliance. It is the responsibility of the Quality Assurance Officer to plan and organize audits as required by the schedule and requested by management. Audits are carried out by trained and qualified personnel who are independent of the activity to be audited. Personnel are not to audit their own activities except when it can be demonstrated that an effective audit will be carried out (see also 4.11.5). Audits are performed through the aid of a checklist prepared in advance to minimize the possibility of overlooking any details during the audit.

Generally, the types of audits include:

- > quality management system
- processes and procedures (SOPs)
- > services and reports

4.14.2 Corrective Action

Policy:

When audit findings cast doubt on the effectiveness of the operations or on the correctness or validity of test or calibration results, timely corrective action is taken and Clients are notified if investigations show that laboratory results may have been affected.

Details:

Nonconformities that can be resolved easily are to be corrected immediately, ideally during the audit. Records are made on the audit checklist. Nonconformities that require a



Section 4. Management Requirements

more involved resolution are recorded on a CAR and resolved as described in section 4.11.

Corrective actions and Client modifications must be kept on record for each audit deviation that casts doubt as described in this section.

4.14.3 Records and Management

Policy:

Records are made of the activity being audited, the audit findings, and corrective actions that arise. Management ensures that corrective actions are discharged within an appropriate and agreed timeline.

Details:

A report is prepared by the auditors and distributed to those audited and/or the area manager/supervisor within an appropriate and agreed timeline. The audit report may include the following sections, as appropriate:

- > audit objective and scope
- > area or section audited
- personnel involved auditors and auditees
- > date of audit
- > reference documents
- > observations including nonconformities and commendations
- > opening and closing meetings
- > recommendations/corrective actions
- > audit report distribution and review

The appropriate manager is responsible for ensuring that corrective actions are sufficiently recorded. Follow-up is performed by the auditor and recorded when corrective action is complete and deemed effective. The audit records are kept on the network.

4.14.4 Follow-up Audits

Policy:

Follow-up audits are performed to verify and record the implementation and effectiveness of the corrective action taken.



Section 4. Management Requirements

Details:

The follow-up audit is performed at a mutually acceptable time between the area implementing corrective action and the auditor. This time is determined when the Corrective Action Report (CAR) is issued.

Revision History

Revision 2.0 04/30/2010 First Issue of Rewritten Quality Manual

4.15 Management Reviews

4.15.1 Review of Quality Management System and Testing

Policy:

Top management periodically (annually) and in accordance with a predetermined schedule and SOP ADMINMGMTREV043010, conduct a review of the laboratory's quality management system and testing activities to ensure their continuing suitability and effectiveness and to introduce any necessary changes or improvements.

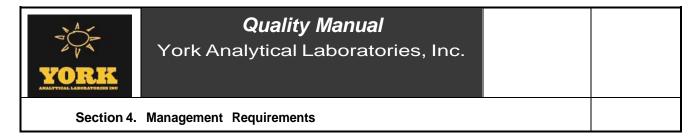
Details:

The review takes account of:

- > suitability of policies and procedures
- reports from managerial and supervisory personnel
- > the outcome of recent internal audits
- > corrective and preventive actions
- assessments by external bodies
- results of inter-laboratory comparisons or proficiency tests
- > changes in the volume and type of work undertaken
- ➤ feedback from Clients, including complaints and Client satisfaction surveys
- > recommendations for improvement
- other relevant factors, such as quality control activities, resources and personnel training

The minimum period for conducting a management review is once a year to be completed by the end of the 1st quarter of the ensuing year. Results of the review feed into the laboratory planning system and include goals, objectives and action plans for the coming year.

A management review can be supplemented by consideration of related subjects at regular management meetings.



4.15.2 Findings, Actions, and Records

Policy and Details:

Findings from management reviews and the actions that arise are recorded in the minutes of the meeting. Management will ensure that the actions are discharged within an appropriate and agreed upon timeline.

Revision History

Revision 2.0 04/30/2010 First Issue of Rewritten Quality Manual

4.16 Data Integrity Plan

4.16.1 Purpose

The purpose of the Data Integrity Plan is four-fold:

- (a) to describe the laboratory's data integrity system,
- (b) to emphasize the paramount importance of ethics in the performance of all analytical work,
- (c) to obtain the commitment of laboratory staff to the principle that all analyses shall be performed in a controlled and documented manner, and
- (d) to ensure that laboratory staff consistently meet the specific ethical requirements defined in this data integrity plan.

4.16.2 Scope

This procedure applies to all analyses and activities performed within the laboratory's scope of accreditation.

4.16.3 Responsibilities

Senior managers support and the Lab Director and QA Officer provide initial data integrity training and on-going annual training to all laboratory staff. Senior managers ensure that only staff who sign the ethics agreement are allowed to work in the laboratory.

The QA Officer maintains records of ethics/data integrity training and data integrity monitoring.



Section 4. Management Requirements

4.16.4 Procedure

Ethics Training

Ethics training is a required part of new employee orientation and is provided on an annual basis for all laboratory managers and staff by senior laboratory management. Initial training during orientation includes the overall organizational mission and its relationship to the absolute need for honesty and full disclosure in all analytical reporting and record-keeping. Resources where applicable ethics policy and law can be found are made available and copies are distributed. Examples are described that illustrate unethical behavior and ethical behavior related to laboratory data manipulation. Laboratory standard operating procedures are reviewed with respect to proper procedure, data qualifiers, and adequacy of record keeping. Management will disclose that reports and the data generated to support them are subject to routine in-depth review.

The organizations response to infractions of the data integrity plan will be discussed and the trainee shall understand that infractions will be investigated in a detailed way. The consequences to an employee found to be in violation of the data integrity plan may result in immediate termination, debarment, and/or civil/criminal prosecution. Confidentiality is assured during this process.

Employee attendance or participation is documented.

Ethics Agreement

Following initial ethics training and on-going annual training for laboratory managers and staff, trainees shall sign a written ethics agreement. Senior managers who provide the training shall also sign the agreement. The agreement states that the signers will not engage in any unethical practices with respect to data integrity nor will they tolerate improper behavior in others if it is observed or suspected. By signing, senior managers acknowledge their duties in upholding the spirit and intent of the data integrity system and in effectively implementing the specific requirements of the plan.

Monitoring

Data integrity monitoring is accomplished by periodic data package and manual integration reviews by the QA Officer (QAO) or designeee, annual internal audits, and monthly QC sample tracking. Therefore the QAO, shall have an in-depth understanding



Section 4. Management Requirements

of typical inappropriate analytical behavior and be trained in the data integrity system. Refer to the laboratory's SOP for data review.

Documentation

All data integrity incidents must be documented, including investigative findings and disciplinary actions. Corrective actions are recorded. Confidentiality is critical and maintained by use of password protected files. If client disclosure is determined to be necessary by senior laboratory management, then such disclosures and outcomes are recorded.

All data integrity documents, plans, SOPs, personal records and records of investigations shall be maintained for a period of five years. Documents are subject to the document control system and records are subject to the records management system as described in the laboratory's quality manual and related SOPs.

4.16.5 References

Internal

York Data Integrity and Ethics Training SOP (ADMIN Ethics 040102) York Internal Quality Audit SOP (ADMIN Audit 043010) York Manual Integration Review SOP (ADMIN ManIntReview 043010) and any updates to the above SOPs

External

NELAC Quality Systems, Chapter 5, Sections 5.4.2.3, 5.4.2.6, and 5.4.15, June 5, 2003 and Module 2, Sections 4.2.8.4, 4.2.8.1, 5.2.7, and 4.16, August 24, 2009.

Revision History

Revision	Date	Responsible	Description of Change
No.		Person	
1	12/26/12		Initial Release



Section 4. Management Requirements

4.16.6 Annual Review (The review is to be documented if the Quality Manual has not been revised in the past 12 months)

Signature (

Ben Gulizia, Lab Director

Name/Title

Date: January 19, 2019

Signature

Sarah Widomski, Corporate QA Officer

Name/Title Date: January 19, 2019



Section 5. Technical Requirements

5.1 Technical Requirements

5.2 General

5.2.1 .1 Correctness and Reliability

Policy and Details:

Correctness and reliability of the tests and/or calibrations performed have many contributing factors including:

- human factors (see section 5.2)
- accommodation and environmental conditions (see section 5.3)
- test and calibration methods and method validation (see section 5.4)
- instrumentation (see section 5.5)
- > measurement traceability (see section 5.6)
- > sampling (see section 5.7)
- handling of test and calibration items (see section 5.8)

5.2.2 Measurement Uncertainty

Policy:

When developing test and calibration methods and procedures, total measurement uncertainty must be accounted for in the training and qualification of personnel, and in the selection and calibration of instrumentation.

Details:

The extent to which the factors contribute to total measurement uncertainty differs between (types of) tests and between (types of) calibrations.

See section 5.4.6 for more details.

Revision History

Quality Manual York Analytical Laboratories, Inc. Section 5. Technical Requirements

5.2 Personnel

Section 5.2 Personnel

York recognizes that all laboratory personnel affect data quality. This manual has been prepared so that staff members will be cognizant of the procedures adopted by York for the production of analytical data, and so they will be aware of their responsibilities.

Staff are properly trained and qualified for their positions and specific procedures.

5.2.1 Competence and Qualification

Policy:

Management ensures the competency of all personnel charged with analysis and those evaluating results and signing test reports. Appropriate supervision is provided for employees undergoing training. Personnel performing specific tasks are qualified on the basis of appropriate education, training, experience and/or demonstrated skills, as required.

In addition, personnel responsible for the opinions and interpretations included in test reports also have:

- relevant knowledge of the technology used for the analysis, materials
- ➤ knowledge of the general requirements expressed in the legislation and standards
- > an understanding of the significance of deviations found with regard to the normal use of the data

Details:

Management defines the minimum levels of qualification and experience necessary for all posts within the laboratory. In some technical areas it may be required that the personnel performing certain tasks be certified. The laboratory is responsible for fulfilling specified certification requirements of personnel. The requirements for personnel certification might be regulatory, might be included in the standards for the specific technical field, or required by the client.

Continued competence is monitored and where this is not achieved, the need to retrain personnel is considered. Where a method or technique is not in regular use, verification of personnel performance prior to testing may be necessary.

5.2.2 Training Policies and Procedures

Policy:

Management will formulate the goals with respect to the education and the skills of the laboratory personnel. The training program is relevant to the present and anticipated tasks

120 RESEARCH DRIVE 132-02 89th Avenue

Quality Manual York Analytical Laboratories, Inc. Section 5. Technical Requirements

of the laboratory. SOP# ADMIN Training Revision No. 1.4 09/04/2014 is utilized to identify training needs and providing the necessary training for personnel. The effectiveness of the training actions taken is evaluated.

Details:

The skills and knowledge are defined in the job description for each job function as described in section 5.2.4. Management compares the job description to the skills and knowledge of the new incumbent to determine the training needs.

Training in the laboratory must include all methods or parts of methods and techniques that personnel are asked to perform. Minimally, the analyst must demonstrate competency (Initial Demonstration of Capability) through observation by management and verification using replicate and/or check samples. For technicians who perform only parts of the method, confirmation of competency may be verified by observation only. Re-verification of all personnel must be performed annually on all methods or techniques pertinent to their job description.

In some cases it may be appropriate to define competence related to a particular technique or instrument rather then methods. If so, it will be necessary to define for each method, the necessary technique-based competence required together with any additional requirements.

5.2.3 Employees

Policy:

Competent permanent or part-time employees are employed in the laboratory. No contract labor is used. The Laboratory Director ensures that all technical employees, and key support personnel are supervised and work in accordance to the policies and procedures of this Quality Manual.

Details:

Testing must be either performed or supervised by an experienced person qualified to perform the test. Personnel have relevant practical work experience and training before being allowed to perform accredited work.

5.2.4 Job Descriptions

Policy:

Current job descriptions for managerial, technical and key support personnel involved in laboratory analyses are maintained centrally on the Network with appropriate access.



Section 5. Technical Requirements

Details:

Minimum contents of job descriptions include:

- ➤ the duty of performing preparation/analysis
- > the act of planning analyses and evaluation of results
- the responsibility of developing and validating new methods as / when requested
- > expertise and experience
- > qualifications and training programs
- > managerial duties if applicable

Job descriptions are dated and signed to demonstrate that each incumbent has read it and is in agreement. They are maintained current on the Network.

5.2.5 Authorized Personnel

Policy:

Management authorizes specific personnel to perform particular types of analysis, to issue test reports, to give opinions and interpretations and to operate particular types of instrumentation. Records of the relevant competence, educational and professional qualifications, training, skills and experience of all technical personnel and contracted personnel are maintained. This information is readily available and includes the date on which authorization and/or competence was confirmed and the criteria on which the authorization is based and the confirming authority.

Details:

The purpose of these records is to provide evidence that personnel have been adequately trained and their competence to perform particular tests has been assessed. In some cases it may be pertinent to state any particular limitations to competence. The records are maintained in a registry of skills and include:

- > academic and professional qualifications
- > external and internal courses attended
- relevant on-the-job training and retraining as necessary (i.e., demonstration of capability)
- > skills and experience (i.e., resume-maintained in employee administration file)
- > relevant authorizations

Records are held centrally in the Employee Training Records.

Revision History

Revision 2.0 04/30/2010 First Issue of Rewritten Quality Manual

120 RESEARCH DRIVE 132-02 89th Avenue STRATFORD, CT 06615 Richmond Hill, NY 11418

203-325-1371

FAX 203-357-0166

	Quality Manual York Analytical Laboratories, Inc.	
Section 5.	Technical Requirements	

5.3 Accommodation and Environmental Conditions

5.3.1 Facility

Policy:

Laboratory facilities are appropriate to attain correct performance of all analyses. This may include, but not limited to, energy sources, lighting, heating, ventilation and any other environmental conditions.

Appropriate care is taken to ensure that the environment does not invalidate the results or adversely affect the required quality of any measurement. The technical requirements for accommodation and environmental conditions that can affect the results of tests and calibrations are documented.

Details:

This section deals with the test areas in the laboratory and premises for support such as sample receipt and storage. Central laboratory supplies and services, such as water purification systems, air supply, vacuum source, and sample storage, are appropriate to facilitate proper performance of analyses.

5.3.2 Monitoring

Policy:

Critical environmental conditions are monitored, controlled and recorded as required by the relevant specifications, methods, and procedures or where they may influence the quality of the results. Due attention is paid, for example, to the potential for cross contamination by methylene chloride, acetone and hexanes which are used in the Extractions processes, as appropriate to the technical activities concerned. Analyses are stopped when the environmental conditions jeopardize the results.

Details:

Laboratories are ventilated to reduce the levels of contamination, lower humidity, and control temperature. Laboratories' test areas are air-conditioned. The relative humidity in test areas is 45-70 and the temperature is 20-25 °C. Volatiles analyses are conducted in a separate laboratory where the air conditioning system produces a positive pressure in the laboratory and the air intake (economizer) is disabled. In addition, samples for volatiles are stored in a separate Sample Control room in their own refrigerators to minimize potential for cross contamination.

120 RESEARCH DRIVE 132-02 89th Avenue STRATFORD, CT 06615 Richmond Hill, NY 11418

203-325-1371

FAX 203-357-0166

Quality Manual York Analytical Laboratories, Inc. Section 5. Technical Requirements

Bench tops and floors are made of impervious, smooth easily cleaned materials. There is at least two linear meters workspace per analyst while working. Walls and ceilings are made of materials that are smooth and easily cleaned.

5.3.3 Separation of Incompatible Activities

Policy:

Effective separation between neighboring areas is made when the activities are incompatible. Measures are taken to prevent cross-contamination.

Details:

Reference materials and certified reference materials must be kept separated from samples (log-in and storage). Sample log-in and storage must are segregated, in separate areas from the testing laboratory, and include proper sanitation to exclude the possibility of cross-contamination. Segregation of activities is achieved through time and space allocations.

An example of space segregation would be for a trace volatiles analysis. Physical separation of the trace volatiles analysis from Extractions using solvents is achieved through the use of separate rooms. This also applies to samples for VOA analysis.

An example of time segregation would be the coordination of activities at different times. It may be appropriate to perform work on "cleaner" samples first before starting "dirtier" type samples.

5.3.4 Controlled Access

Policy:

Access to and use of areas affecting quality of the analyses is defined and controlled.

Details:

Access to the laboratory is restricted to authorized personnel. The authorized personnel are made aware of the following items:

- > the intended use of the area
- the restrictions imposed on working within such areas
- > the reasons for imposing the restrictions

	Quality Manual York Analytical Laboratories, Inc.		
Section 5. Technical Requirements			

5.3.5 Good Housekeeping

Policy:

Measures are taken to ensure good housekeeping in the laboratory. Special procedures are prepared when necessary.

Details:

Controlled use of cleaning and pest control materials is exercised. The laboratory complies with the local health and safety requirements.

Revision History

Revision 2.0 04/30/2010 First Issue of Rewritten Quality Manual

5.4 Tests and Calibration Methods and Method Validation

5.4.1 General

Policy:

Methods and procedures used for all analyses are appropriate as per:

- > courier handling, transport, storage, and preparation of items to be tested
- an estimation of the measurement of uncertainty as well as statistical techniques for analysis of test data where appropriate

Instructions on the use and operation of all relevant instrumentation and on the handling and preparation of items for testing are available. All instructions, standards, manuals and reference data relevant to the work of the laboratory are maintained current and readily available to personnel. Deviation from SOP and test methods must be documented, technically justified, authorized, and accepted by the client.

Details:

There are SOPs for sample handling, transport, storage, preparation, QA/QC procedures, and standards for approving / rejecting results. These may be combined with or separate from the method. The content of a test method or SOP generally includes:

- scope, applicability, definitions
- description of test items
- holding times
- > quantities to be tested
- > materials and instrumentation required
- physical environmental conditions required (temperatures, pH requirements)
- description of procedures

120 RESEARCH DRIVE 132-02 89th Avenue

- Section 5. Technical Requirements
- > sample identification
- > method of recording observations and results
- > safety measures
- waste management/pollution prevention
- documentation
- method for data analysis and presentation
- > sensitivity of method
- > quality control plan
- > Revision history

National or state standards or other recognized specifications that contain sufficient and concise information on how to perform the analyses are not necessarily supplemented or rewritten as an internal procedure when they are written in a way that can be used as published by laboratory staff. Consideration may need to be given to providing additional documentation for optional steps in the method.

5.4.2 Selection of Methods

Policy:

Preparation and analysis methods meet the needs of the client and are appropriate for the analysis undertaken. Preference is given to reference methods published as international, Federal, or State standards. The laboratory ensures that the latest edition of a standard is used unless it is not appropriate or possible to do so. When necessary, the standard is supplemented with additional details to ensure consistent application.

Details:

Methods that have been published either in international, Federal, or State standards, or by reputable technical organizations, or in relevant scientific texts or journals, or as specified by the manufacturer are selected when the client does not specify the method to be used. These methods may be adopted from the Environmental Protection Agency, ASTM, Standard Methods for the Examination of Water and Wastewater, Various State agencies, etc.

The ability of the laboratory to achieve satisfactory performance against documented performance characteristics is verified before samples are analyzed.

Laboratory-developed methods or methods adopted by the laboratory may also be used if they are appropriate for the intended use and if they are validated. The client is informed as to the method chosen. The laboratory confirms that it can properly operate standardized methods before introducing the samples for analysis.

The client is informed when the method proposed by the client is considered to be inappropriate or out of date.

120 RESEARCH DRIVE 132-02 89th Avenue STRATFORD, CT 06615 Richmond Hill, NY 11418

203-325-1371

FAX 203-357-0166

Quality I York Analytical La	
Section 5. Technical Requirements	

5.4.3 Laboratory-Developed Methods

Policy:

Introduction of test methods developed internally is a planned activity and is assigned to qualified personnel equipped with adequate resources. Plans are updated as development proceeds and ensure effective communication among all personnel involved.

Details:

Methods developed in-house are validated and authorized before use. Where available, Certified Reference Materials (CRMs) are used to determine any systemic bias, or where possible results are compared with other techniques, preferably based on different principles of analysis. Determination of uncertainty must be part of this validation process and is essential for ongoing quality control.

5.4.4 Non-Standard Methods

Policy:

Utilization of non-standard methods is subject to agreement with the client and includes a clear specification of the client's requirements and the purpose of the test. The developed method is validated appropriately before use.

Details:

Discussion and agreement for the use of non-standard methods is recorded as part of contract review procedures (see section 4.4).

All non-standard and new tests are validated for their intended purpose. Qualitative test methods must be validated to demonstrate estimated sensitivity and specificity, relative accuracy to official methods (if appropriate), positive and negative deviation, limit of detection, matrix effect, repeatability, and reproducibility.

Quantitative test methods are validated to demonstrate specificity, sensitivity, relative accuracy, positive and negative deviation, repeatability, reproducibility, and limit of determination.

For new methods where procedures are developing rapidly, especially for emergency situations, it may be necessary to circumvent normal validation procedures. Minimally, this must be a demonstrated recovery in replicate.

New test and/or calibration methods are documented prior to providing test and/or calibration results to clients and contain at least the following information:

Section 5. Technical Requirements

- > appropriate identification
- > scope
- description of the type of item to be tested or calibrated
- parameters or quantities to be determined
- > apparatus and instrumentation, including technical performance requirements
- reference standards and reference materials required
- > environmental conditions required and any stabilization period needed
- description of the procedure, including:
 - affixing identification marks, handling, transporting, storing and preparing of items
 - > ensuring checks are made before the work is started
 - checking that the instrumentation is working properly and, where required, calibrating and adjusting the instrumentation before each use
 - > listing method of recording the observations and results
 - indicating any safety measures to be observed
- > criteria and/or requirements for approval/rejection (quality control plan)
- data to be recorded and method of analysis and presentation
- > uncertainty or procedure for estimating uncertainty

5.4.5 Validation of Methods

5.4.5.1 Performance Characteristics

Policy:

Validation of a method establishes, by systematic laboratory studies, that the performance characteristics of the method meet the specifications related to the intended use of the test results.

Details:

The performance characteristics of a validation plan includes, as applicable:

- > selectivity and specificity
- > range
- > linearity
- > sensitivity
- ➤ limit of detection
- limit of quantitation
- > ruggedness
- > accuracy
- > precision
- > reporting limit
- > repeatability
- > reproducibility
- > recovery

Section 5. Technical Requirements

- > confirmation techniques
- criteria for the number of samples tested to validate method as per defined scope of method
- > action levels where defined by regulation
- > quality control incorporating statistics as applicable
- interpretation of population results as applicable

Performance characteristics that are selected take into account the intended use of the method, whether for screening, confirmatory analysis, or quantitation.

The design, verification of the method and documentation procedures for validation are planned and conducted by qualified personnel, equipped with adequate resources.

This section lists a few acceptable validation procedures. The choice of the procedure depends on the extent of the deviation from the published method.

Validation of methodology is a value judgment in which the performance parameters of the method are compared with the requirements for the test data. A prerequisite for a valid method is that data produced by the method must attain a state of statistical control. Such a state is obtained when the mean value of a large number of individual values tends to approach a limiting value called the limiting mean.

Methods may be validated by one or more alternative procedures. Some of these procedures are described below. Apparent differences can be analyzed statistically to confirm their significance. In all cases, the reasons for choosing one or more alternatives must be documented.

- analysis of standard reference materials (SRM) that are identical or almost identical to the test samples
- ➤ in the absence of suitable SRMs, analysis of reference materials that are similar in all respect to the test samples; the use and validity of this reference material must be documented
- using an alternative method to measure the same parameter provides a very high level of confidence if results are confirmed
- recovery studies by the addition of a known concentration of the parameter of interest to some of the replicates being measured

The parameters to be determined include:

- the scope of the method and any known interference
- ➤ detection limit
- ➤ the range of concentration where the method is valid
- > precision and bias
- > intra-laboratory variations
- > inter-laboratory variations

Judgment is required to determine if some or all of the above are required. Requirements will depend largely on the extent of deviation from the original method.

Developments in methodology and techniques require methods to be changed from time to time. The difference in performance between revised and obsolete methods is established so that it is possible to compare old and new data.

Where a change in method involves only minor adjustments, such as sample size, or different reagents, the amended method is validated and the changes brought to the attention of the accreditation body at the next accreditation audit. Where the proposed change involves technology or methodology, the laboratory seeks the approval of the accreditation body.

Records are kept on all validation activities. The records include any of the performance characteristics chosen, reference procedures or guidance documents followed to validate the method or custom validation procedure, and a final confirmation (memo to file) that the method validation results are acceptable for continued use of the method. An example statement would be "This memo serves as record that the validation of the XYZ Test Method has been approved for use by [name and title of approver]".

5.4.5.2 for Use

Policy:

The laboratory validates non-standardized methods, laboratory-designed/developed methods, standardized methods used outside their intended range, and amplifications of standard methods to confirm that the methods are fit for the intended use. The validation is as extensive as is necessary to meet the needs in the given application or field of application (may include procedures for sampling, handling, and transportation). The laboratory records the results obtained, the procedure used for the validation, and a statement as to whether the method is fit for the intended use.

Details and Procedure:

Validation records are kept as in section 5.4.5.1. Included in these records is the validation procedure. The procedure used for the validation is likely to vary between different methods. Therefore, the procedures included in the laboratory records are not as detailed as a typical SOP, but are sufficient enough to re-create how the method was validated.

The techniques used for the determination of the performance of a method, are one of, or a combination of, the following:

> calibration using reference standards or reference materials

120 RESEARCH DRIVE STRATFORD, CT 06615 203-325-1371 FAX 203-357-0166 132-02 89th Avenue Richmond Hill, NY 11418

- > comparison of results achieved with other methods
- > inter-laboratory comparisons
- > systematic assessment of the factors influencing the result
- assessment of the uncertainty of the results based on scientific understanding of the theoretical principles of the method and practical experience

When changes are made in the validated non-standard method, the influence of such changes carried out is documented and if appropriate a new validation is performed.

5.4.5.3 Client's Needs

Policy:

The range and accuracy of the values obtainable from validated methods (e.g., the uncertainty of the results, detection limit, selectivity of the method, linearity, limit of repeatability and/or reproducibility, robustness against external influences and/or cross-sensitivity against interference from the matrix of the sample/test object) as assessed for the intended use is relevant to the client's needs.

Details:

Validation includes the specification of the requirements, determination of the characteristics of the methods, the comparison of the requirements with the values of the characteristics of the method, and a statement on the validity.

As method development proceeds, regular review is required to verify that the needs of the client are still being fulfilled. Changing requirements requiring modifications to the development plan are approved and authorized.

Validation is always a balance between costs, risks, and technical possibilities.

5.4.6 Uncertainty of Measurement

5.4.6.1 Calibration

Policy:

Physical and chemical standards and instrumentation are calibrated or characterized internally and by subcontractors where appropriate.

120 RESEARCH DRIVE STRATFORD, CT 06615 203-325-1371 FAX 203-357-0166 132-02 89th Avenue Richmond Hill. NY 11418

Details and Procedures:

Repeatability and reproducibility data are components of measurement uncertainty and are determined as a first step towards producing estimates of this parameter. The uncertainty of measurement is available on the certificate of analysis or calibration certificate from a subcontractor.

Note – in-house calibrations include procedures for uncertainty of measurement estimates where this is common practice.

5.4.6.1.1 <u>CALIBRATION PRACTICES</u>

Instruments and instrumentation used at York are controlled by a formal calibration program. The program verifies that instrumentation is of the proper type, range, accuracy, and precision to provide data compatible with specified requirements. All instruments and instrumentation which measure a quantity, or whose performance is expected at a stated level, are subject to calibration. Calibration may be performed by York personnel using reference standards, or externally by calibration agencies or instrumentation manufacturers.

This section of the Quality Manual prescribes the practices used by York to implement a calibration program. Specifics are not provided herein because the requirements for the calibration of instruments and instrumentation are dependent upon the type and expected performance of individual instruments and instrumentation. Such details are provided in the specific SOPs. Implementation is the responsibility of the Group Leaders and Analysts. The Quality Assurance Officer shall review the implementation of the program as discussed in previously.

Two types of calibration are discussed in this section:

- ➤ Operational calibration which is routinely performed as part of instrument usage, such as the development of initial calibration curves for GC, GC/MS, etc. Operational calibration is generally performed for instrument systems.
- Periodic calibration which is performed at prescribed intervals for instrumentation, such as balances and critical temperature measurement devices.

5.4.6.1.2 CALIBRATION SYSTEM

The following is a discussion of the elements comprising the calibration system.

120 RESEARCH DRIVE STRATFORD, CT 06615 203-325-1371 FAX 203-357-0166 132-02 89th Avenue Richmond Hill, NY 11418

Section 5. Technical Requirements

5.4.6.1.3 <u>Calibration Procedures</u>

Written procedures are developed by York within the requirements of this manual for all instruments and instrumentation subject to calibration. Whenever possible, recognized procedures, such as those published by ASTM or the USEPA, or procedures provided by manufacturers are adopted. If established procedures are not available, a procedure shall be developed considering the type of instrumentation, stability characteristics of the instrumentation, required accuracy, and the effect of operational error on the quantities measured. As a minimum, the procedures shall include:

- > Instrumentation to be calibrated
- Reference standards used for calibration
- ➤ Calibration technique and sequential actions
- ➤ Acceptable performance ranges
- > Frequency of calibration
- > Calibration documentation format

5.4.6.1.4 Instrumentation Identification

Instrumentation that is subject to calibration shall be uniquely identified so that calibration records can be designated with a specific instrument. Instrumentation identification can be by manufacturer's serial number, York inventory control number, or a unique number assigned by York.

5.4.6.1.5 Calibration Frequency

Instruments and instrumentation shall be calibrated at prescribed intervals and/or as part of the operational use of the instrumentation. Frequency shall be based on the type of instrumentation, inherent stability, manufacturer's recommendations, values provided in recognized standards, intended use, effect of error upon the measurement process, and prior experience.

5.4.6.1.6 Calibration Reference Standards

Two types of reference standards are used within the York laboratory for calibration:

120 RESEARCH DRIVE STRATFORD, CT 06615 203-325-1371 FAX 203-357-0166 132-02 89th Avenue Richmond Hill. NY 11418

Section 5. Technical Requirements

- Physical standards, such as weights for calibrating balances and certified thermometers for calibrating working thermometers and ovens, which are generally used for periodic calibration.
- ➤ Chemical standards such as Standard Reference Materials (SRMs) provided by the National Bureau of Standards NIST or NIST-traceable standards which are primarily used for operational calibration.

Whenever possible, physical reference standards shall have known relationships to nationally recognized standards (e.g., NIST) or accepted values of natural physical constants. If national standards do not exist, the basis for the reference standards shall be documented.

Whenever possible, chemical references standards shall be directly traceable to NIST SRMs and/or EPA. If SRMs are not available, compounds of certified high purity will be used to prepare calibration standards.

5.4.6.1.7 Calibration Failure

Instrumentation that fails calibration or becomes inoperable during use shall be removed from service and segregated to prevent inadvertent use, or shall be tagged to indicate it is out of service. Such instrumentation shall be repaired and satisfactorily recalibrated before reuse

Scheduled calibration of instrumentation does not relieve the laboratory staff of the responsibility for using properly functioning instrumentation. If an instrumentation malfunction is suspected, the instrumentation shall be tagged and removed from service and recalibrated. If it fails recalibration, the above process shall apply.

5.4.6.1.8 Calibration Records

Records shall be prepared and maintained for each piece of instrumentation subject to calibration. Records demonstrating accuracy of reference standards shall also be maintained.

Records for periodically calibrated instrumentation shall include, as appropriate:

- ➤ Identification number of instrumentation and type of instrumentation.
- ➤ Calibration frequency and acceptable tolerances.
- ➤ Identification of calibration procedure used.

120 RESEARCH DRIVE STRATFORD, CT 06615 203-325-1371 FAX 203-357-0166 132-02 89th Avenue Richmond Hill, NY 11418

Section 5. Technical Requirements

- ➤ Date calibration was performed.
- ➤ Identity of York personnel and/or external agencies performing the calibration.
- Reference standards used for calibration.
- > Calibration date.
- ➤ Certificates or statements of calibration provided by manufacturers and external agencies, and traceability to national standards.
- ➤ Information regarding calibration acceptance or failure and any repair of failed instrumentation.

Records for periodically calibrated instrumentation shall be maintained in the Quality Assurance Folder Records. Records for each instrument/instrumentation and physical reference standard shall be kept in a separate folder. The title sheet for each file shall be a summary of calibrations performed. It is recommended that an index precede the instrumentation files which lists in matrix form all instrumentation and physical standards, calibration frequency, and dates for upcoming calibration. The use of a calibration due date matrix provides ready reference so that calibration can be maintained by the Group Leaders.

For instruments and instrumentation that are calibrated on an operational basis, calibration generally consists of determining instrumental response against compounds of known composition and concentration or the preparation of a standard response curve (either linear or average response factor) of the same compound at different concentrations. Records of these calibrations are be maintained in several ways:

- ➤ The calibration data for all GC, GC/MS, ICP/ICPMS, Ion Chromatography is kept in a uniquely numbered QUALITY BATCH (QB) file. These files include all initial calibrations and continuing calibrations, as well as method blanks, spikes, duplicates and control (LCS) data. The nomenclature for these files follows this example:
 - For a volatiles run on April 1, 2016 on Volatiles GC/MS # 1, the batch QA/QC data is placed in a QB file identified as QBV1040116A. The A represents the first batch of the day. If two batches are run, a B is affixed, etc.

Section 5. Technical Requirements

- This unique QB number appears on all sample headers to allow for cross referencing all QA data for a particular batch to each sample.
- ➤ A log book for each parameter documents all calibration and QA data for each wet chemistry, gravimetric or spectrophotometric analysis.

For operational calibration, the following is recommended:

As above, calibration data must be included in a batch file system. If samples from different projects are processed together, calibration data is included in a batch folder.

- The specific SOPs detail:
- Calibration instructions (curve preparation, linear ranges, etc.).
- Procedures for chemical standards preparations.

5.4.6.1.9 OPERATIONAL CALIBRATION

Operational calibration is generally performed as part of the analytical procedure. Included may be the analysis of a method blank and the preparation of continuing calibration verification standard or curve. Operational calibration is dependent upon the instrumentation within York, and as previously discussed, the laboratory uses a specific SOP for this purpose.

Following is a brief discussion of the analysis of method blanks and preparation of calibration curves. Guidelines for the major instrument systems within the York laboratory follow:

5.4.6.1.10 General Calibration Procedures

The initial phase of a laboratory testing program requires the selection and certification of the method best suited for an individual parameter. Certification, or verification, is the elimination, or minimizing, of determinate errors which may be due to Analyst's error, the use of less-than-optimum instrumentation, reagents, solvents, or gases. The quality of materials, even though they are AR grade or better, may vary from one source to another. The Analyst must determine, through the use of reagent and/or solvent blanks, if materials are free from interfering substances which could affect the analysis. Other steps in certifying the method include the determination of a method blank and the preparation of a standard calibration curve.

Section 5. Technical Requirements

5.4.6.1.11 Method Blank

After determining the individual reagent or solvent blanks, the Analyst defines the method blank to determine if the cumulative blank interferes with the analysis. The method blank is defined by following the procedures step by step, including the addition of all of the reagents and solvents, in the quantity required by the method. If the cumulative blank interferes with the determination, steps must be taken to eliminate or reduce the interference to a level that will permit the combination of solvents and reagents to be used. If the blank interference cannot be eliminated, the magnitude of the interference must be considered when calculating the concentration of specific constituents in the samples analyzed.

A method blank must be determined whenever an analysis is made. The number of blanks is determined by the method of analysis and the number of samples analyzed at a given time, but is typically one per 20 samples or one per batch whichever is less.

5.4.6.1.12 Preparation of Standard Calibration Curve

Concurrent with the preparation of reagent and method blanks, a standard calibration curve is accomplished by using calibration standards. The process is summarized as:

- Preparation of a standard calibration curve is accomplished by using five calibration standards prepared by mixing the species to be analyzed into the "solvent" that is to be introduced into the instrument.
- ➤ The concentration of the calibration standards are chosen to cover the working range of the instrument.
- All sample measurements are made within this working range.
- The calibration curve is prepared by plotting instrument response versus concentration of the species analyzed. Acceptable regression (linear or Quadratic) or RSDs are defined in the analysis specific SOPs.
- Concentrations of the sample prepared with the same procedure are read directly from the calibration curve or average response factor as detailed in the SOPs.

Section 5. Technical Requirements

5.4.6.1.13 GC/MS and LC/MS/MS CALIBRATION PROCEDURES

This section outlines the minimum operations necessary to satisfy analytical requirements associated with the determination of various target lists of organics compounds in air, water and soil/sediment samples. The following operations must be performed routinely (as specified in the SOPs) in the laboratory:

- ➤ Documentation of GC/MS or LC-MS/MS mass calibration and abundance pattern.
- Documentation of MS response factor stability.
- ➤ Internal standard response and retention time monitoring.

6.2.2.1 Tuning and GC/MS Mass Calibration

Prior to initiating data collection, it is necessary to establish that a given GC/MS meets the standard mass spectral abundance criteria. This is accomplished through the analysis of decafluorotriphenylphosphine (DFTPP) for base/neutral and acid (BNA) compounds or p-bromofluorobenzene (BFB) for volatile compounds. The ion abundance criteria as listed in the methods or SOPs for each calibration compound should be met before samples, blanks, or standards can be analyzed.

DFTPP (decafluorotriphenylphosphine)

Each GC/MS system used for the analysis of semivolatile compounds must be tuned to meet the abundance criteria of the method for a 50 nanogram (ng) injection of DFTPP. DFTPP may be analyzed separately or as part of the calibration standard, and the criteria must be demonstrated each (12) hours of use. Documentation of the calibration must be provided in the form of a bar graph plot and as a mass listing.

BFB (p-bromofluorobenzene)

Each GC/MS system used for the analysis of volatile compounds must be tuned to meet the proper abundance criteria for a 50 ng injection of BFB. The criteria should be demonstrated each (12) hours of use. Documentation of the calibration should be provided in the form of a bar graph plot and as a mass listing.

Analysts obtain a system generated GC/MS Tuning and Mass Calibration each time an analytical system is tuned.

Section 5. Technical Requirements

5.4.6.1.14 Calibration of the GC/MS System

Prior to the analysis of samples and after tuning criteria have been met, the GC/MS system must be initially calibrated at a minimum of five concentrations to determine the linearity of response utilizing standards. For GC/MS analysis, typical linear ranges are 0.05 (SIM) to 200 ng for base neutrals, 5 to 400 ng for certain phenols, and 0.1 to 1,000 ng for volatiles.

Calibration standards are prepared to cover the linear range and are detailed in the SOPs.

Semivolatiles (B/N/A)

Initial calibration of semivolatile compounds is recommended at 5 to 140 ng for SCAN analysis with SIM covering the range 0.05 to 2 ng.

Pesticides & PCB

Pesticides by GC/ECD are calibrated at five levels from 0.001 ng to 0.2 ng.

PCB's by GC/ECD are calibrated at five levels from 1 ng to 10 ng.

In all cases reference is made to the specific SOP for preparation directions.

Continuing Calibration (GC/MS and GC)

A continuing calibration standard containing all volatile or semivolatile compounds as well as all required internal standards and surrogates, is performed each 12 hours during analysis. This applies to all matrices except air, whose requirements are detailed in EPA method TO15. Compare the RF data from the standards each 12 hours with the average RF from the initial calibration for a specific instrument. A system performance check must also be made each 12 hours. If the SPCC criteria are met, a comparison of RFs is made for all compounds. This is the same check that is applied during the initial calibration. If the minimum response factors are not met, the system should be evaluated and corrective action should be taken before sample analysis begins. See the specific SOP for criteria.

5.4.6.1.15 Calibration of the Gas Chromatograph

Calibration of the gas chromatograph (GC) for pesticide and polychlorinated biphenyl (PCB) or other organic compound analyses is performed with the standardization of the instrument. A five-point standard curve is utilized.

120 RESEARCH DRIVE 132-02 89th Avenue

Section 5. Technical Requirements

Response factors are to be calculated for each compound at each concentration level. These RF will be averaged to generate the mean daily RF for each compound over the range of the standard curve. The mean response factor will be used to calculate the sample concentration of the compound of interest. When sample responses exceed the range of the standard curve, the sample will be diluted to fall within range of the standard curve and be reanalyzed. The results of the daily GC standardization will be tabulated and filed with the corresponding sample analyses or batch file.

5.4.6.1.16 <u>Calibration of Inductively Coupled Plasma Spectrometer (ICP) and Inductively Coupled Argon Plasma/Mass Spectrometer (ICP/MS) and Cold Vapor AAS</u>

The ICPs and ICP/MSs are standardized for the metal of interest by the analysis of a set of calibration standards prepared by diluting a stock solution of known concentration. A single standard is used to calibrate the ICP, three standards are used for ICP/MS, while five working standards of mercury (Cold Vapor AAS) are prepared by dilution of the stock standard. The concentration of the calibration standards is chosen so as to cover the working range of the instrument. Subsequently all sample measurements are made within this working range. Once the working standards are prepared, they are analyzed on the ICP or AAS and the instrument response is calibrated to provide a direct readout in micrograms of metal per milliliter of water or parts per million.

Once the instrument has been initially calibrated, the analysis of initial calibration verification (ICV) is performed. Continuing calibration verification (CCV) standards are repeated after every ten samples during sample analysis to verify instrument response during analysis and to confirm the calibration. A typical analysis sequence is presented below:

- < Working standards are prepared by dilution of a stock standard solution of the metal of interest.
- A calibration curve within the working range of the instrument is established by analysis of five working standards (one for ICP).
- < The working standards (ICV, CCV and blank) are reanalyzed to confirm calibration. If the calibration is not confirmed, within SOP limits, the instrument is recalibrated.
- The samples are analyzed for the metals of interest.
- < Following completion of the sample analyses, the working standards are reanalyzed to confirm calibration. If calibration is confirmed, the analysis is

Section 5. Technical Requirements

completed. However, if the calibration is not confirmed, the problem is corrected, and the affected samples are reanalyzed.

5.4.6.1.17 PERIODIC CALIBRATION

Periodic calibration shall be performed for instrumentation such as balances, thermometers, ovens, and furnaces that are required in analytical methods, but which are not routinely calibrated as part of the analytical procedure. Documentation of calibration is kept for each instrumentation item.

Calibration requirements are determined within the York laboratory depending upon the instrumentation used and its operating function. Following are brief example discussions for the calibration of balances and thermometers with examples of calibration data sheets to serve as a guideline for the preparation of laboratoryspecific procedures.

5.4.6.1.18 Balances (Example Procedure)

All balances are verified by using weights traceable to the National Bureau of Standards (NIST) on use. Calibration weights shall be Class S or better and shall be recertified every year. If balances are calibrated by an external agency, verification of their weights shall be provided.

Calibration of balances shall be over the range in which they are most commonly used. The weighs used for calibration of each balance shall be 0.5g, 2.0g, 10.0g, 20.0g, and 100g. Acceptance for balances which are direct reading to 0.01 gram shall be ± 0.01 g, to 0.0001g shall be ± 0.007 g, and to 0.00001g shall be ± 0.0007 g.

5.4.6.1.19 Thermometers (Example Procedure)

Certified, or reference, thermometers shall be maintained for use in calibrating working thermometers including other temperature measurement devices such as thermocouples, probes and infrared temperature sensors. Reference thermometers shall be provided with NIST traceability for initial calibration and shall be recertified every year with instrumentation directly traceable to the NIST. Working thermometers shall be compared with reference thermometers every 12 months. In addition, working thermometers shall be visually inspected by laboratory personnel prior to use.

Calibration temperatures and acceptance criteria shall be based upon the working range of the thermometer and the accuracy required for its use.

5.4.6.2 Testing Uncertainties

Policy:

The SOP ADMINESTUNCERT043010 is utilized to estimate uncertainties of measurement in testing, <u>except</u> when the test methods preclude such rigorous calculations. <u>For most environmental analyses these uncertainties have been established and this procedure will be unnecessary.</u>

In certain cases it is not possible to undertake metrologically and statistically valid estimations of uncertainty of measurement. In these cases the laboratory attempts to identify all the components of uncertainty and make the best possible estimation, and ensure that the form of reporting does not give an exaggerated impression of accuracy. Reasonable estimation is based on knowledge of the performance of the method and on the measurement scope and makes use of previous experience and validation data.

Details:

The degree of rigor needed in an estimation of uncertainty of measurement depends on factors such as:

- > requirement of the test method
- requirement by the client
- if there are narrow limits on which decisions on conformity to a specification are based

In cases where a well-recognized test method specifies limits to the values of the major sources of uncertainty of measurement and specifies the form of presentation of calculated results, the laboratory is considered to have satisfied the estimation uncertainty of measurement by following the reporting instructions (see section 5.10).

5.4.6.3 Uncertainty Components

Policy:

When estimating the uncertainty of measurement, all uncertainty components that are of importance in the given situation are taken into account using accepted methods of analysis.

Details:

Sources contributing to the uncertainty include, but are not necessarily limited to, the reference standards and reference materials used, methods and instrumentation used, the environmental conditions, the item being tested or calibrated and the operator.

The predicted long-term behavior of the tested and/or calibrated item is normally not taken into account when estimating the measurement uncertainty.

For further information, see ISO 5725 and the Guide to Expression of Uncertainty in Measurement.

5.4.7 Control of Data

5.4.7.1 Calculations and Data Transfers

Policy:

Calculations and data transfers are subject to appropriate checks in a systematic manner.

Details:

Test data are validated through the following to determine accuracy of calculations, conversions, and data transfers

- > checks for transcription errors, omissions, and mistakes
- > checks to determine consistency with normal or expected values

For those analyses where manual data reduction is required, it is performed according to the instructions provided in the test method or SOP.

5.4.7.2 Computers and Automated Instrumentation

Policy:

When computers or automated instrumentation are used for the acquisition, processing, manipulation, recording, reporting, storage or retrieval of test or calibration data, the laboratory ensures that:

- computer software developed by the user is documented in sufficient detail and suitably validated or otherwise checked as being adequate for use
- ➤ procedures are established and implemented for protecting the integrity of data; such procedures include, but are not be limited to, integrity and confidentiality of data entry or collection, data storage, data transmission, and data processing (see section 4.13.1.4)
- computers and automated instrumentation are maintained to ensure proper functioning and are provided with the environmental and operating conditions necessary to maintain the integrity of test and calibration data
- data is securely maintained by preventing unauthorized access to, and unauthorized amendment of, computer records
- ➤ Data are backed up both on-site and off site at a frequency that allows minimal loss in the event of catastrophic failure.

120 RESEARCH DRIVE 132-02 89th Avenue



Section 5. Technical Requirements

Details and Procedures:

Data generated using computer software programs that are interfaced directly to instruments incorporates all dilutions and calculations, thereby eliminating the need for manual data reduction. This coupled with preparation parameters done through the LIMS system yield the final results.

Commercially developed software in general use within its designed application range may be considered sufficiently validated. Laboratory software configuration / modifications are validated and documented.

Electronic records, electronic signatures, and handwritten signatures executed to electronic records must be equivalent to proper records and handwritten signatures to paper and are validated by procedures in 21 CFR. Part II (Docket No. 92NO251) RIN0910-AA29; Federal Register: March 20, 1997, Volume 62, Number 54), Rules and Regulations, pages 13429-13466 and updates. For further details see:

http://www.fda.gov/ora/compliance_ref/part11/

Revision History

Revision 2.0 04/30/2010 First Issue of Rewritten Quality Manual Revision 2.1 06/29/2012 Modified balance calibration procedure, tolerances.

	Quality Manual York Analytical Laboratories, Inc.		
Section 5. Technical Requirements			

5.5 Instrumentation

Section 5.5 Instrumentation

5.5.1 Required Instrumentation

Policy:

The laboratory is furnished with all items for preparation and analysis required for the correct performance of the analyses. When instrumentation is used outside the laboratory's permanent control, it ensures that the requirements of this Quality Manual are met.

Details:

Instrumentation is used in an environment appropriate to its proper performance. All instrumentation required by a test is described in each method, including instrumentation tolerances.

5.5.2 Required Accuracy

Policy:

Instrumentation and software used for testing are capable of achieving the accuracy required and comply with specifications relevant to the tests and/or calibrations concerned. Calibration programs are established for key quantities or values of the instruments where these properties have a significant affect on the results. When received, instrumentation is checked to establish that it meets the laboratory's specification requirements, complies with the relevant standard specifications, and is checked and/or calibrated in accordance with section 5.6 before use.

Details:

The procedures for checking newly received instrumentation are as determined by manufacturers' specification and/or those determined by the laboratory during procurement.

5.5.3 Authorized Personnel

Policy:

Instrumentation is operated by authorized personnel. Up-to-date instructions on the use and maintenance of instrumentation (including any relevant manuals provided by the manufacturer of the instrumentation) are readily available for use by the appropriate laboratory personnel.

Details:

Access to laboratory instrumentation is controlled to ensure that only authorized personnel use instrumentation.

5.5.4 Unique Identification

Policy:

Each item of instrumentation used for testing is uniquely identified as appropriate.

Details:

Measuring and testing instrumentation is uniquely identified through an asset number or ID. Measuring and testing instrumentation includes any instrument that could affect the quality of test results. Components that can be interchanged between various instruments are tracked in instrumentation logbooks but are not assigned individual asset numbers.

5.5.5 Inventory and Maintenance Records

Policy:

Records are maintained for each item of instrumentation significant to the tests and/or calibrations performed. The records include the following:

- identity of the item of instrumentation (and its software)
- manufacturer's name, type identification, and serial number and/or other unique identification
- > checks that instrumentation complies with the specification (see section 5.5.2)
- > current location, where appropriate
- the manufacturer's instructions, if available, or reference to their location
- dates, results and copies of reports and certificates of all calibrations, adjustments, acceptance criteria, and due date of next calibration
- maintenance carried out to date and the maintenance plan (includes calibration)
- ➤ damage, malfunction, modification or repair to the instrumentation

Details:

Either manual log books are maintained or a database is used to capture the above inventory information. The above information related to service and maintenance is kept in individual instrumentation files and/or binders. Other information kept in these files and/or binders may include:

- > date received and date placed in service
- > condition when received (e.g., new, used, refurbished)
- dates and results of calibration and/or verification and date of next calibration and/or verification or tuning
- > performance history, where appropriate (e.g., response time, drift, noise level)

120 RESEARCH DRIVE 132-02 89th Avenue

5.5.6 Instrumentation Procedures

Policy:

The laboratory has as an established plan for use and maintenance (including calibration) of measuring instrumentation, and appropriate use of correction factors to ensure proper functioning and in order to prevent contamination or deterioration.

Details and Procedures:

The procedures for each piece of measuring instrumentation are located in the appropriate room where the instrumentation is located or in the SOP. These procedures detail any information for safe handling, transport, storage, use, and maintenance of measuring instrumentation.

5.5.7 Out of Service Instrumentation

Policy:

Instrumentation that has either been subjected to overloading or mishandling, or gives suspect results, or has been shown to be defective or outside specified limits, is taken out of service, clearly marked, and appropriately stored until it has been repaired and shown by calibration or test to perform correctly.

Details:

Routine testing work is completely discontinued on instrumentation that even shows minor nonconformance. Not only do we do this for ethical reasons in support of our client, but minor nonconformances are often indicative of impending major breakdowns in expensive instrumentation. These breakdowns need to be avoided wherever possible.

Out of service instrumentation is clearly marked as outlined in section 5.5.8.

The laboratory examines the effect of the defect or departure from specified limits on previous test and/or calibrations and institutes the "Control of Nonconforming Work" procedure as outlined in section 4.9.

5.5.8 Calibration Status

Policy:

Instrumentation requiring calibration is labeled to indicate the calibration status and/or operational status and the date when re-calibration is due when appropriate. This is not normally applicable to organics analysis instrumentation, and more applies to balances and temperature devices.

Details:

Calibration labels have a write-on surface and a pressure sensitive adhesive. The areas that are filled out include the person who performed the calibration, the date it was performed, the date it is due for re-calibration, and the instrumentation's identification number. An example label that may be used is shown.

CALIBRATION		
BY	DATE	
DUE	ID#	

Measuring instrumentation that has failed calibration or is deemed out of service is labeled with one of the following labels:

CALIBRATION VOID OUT OF SERVICE
DO NOT USE DO NOT USE

A piece of instrumentation that is not calibrated or checked is labeled with the following label:

FOR REFERENCE ONLY

5.5.9 Return to Service

Policy:

When instrumentation goes outside the direct control of the laboratory for a period, the laboratory ensures that the function and calibration status of the instrumentation are checked and validated and shown to be satisfactory before the instrumentation is returned to service.

Details and Procedures:

The procedures used to check and ensure that the function and calibration status of the instrumentation are satisfactory before the instrumentation is returned to service are

 120 RESEARCH DRIVE
 STRATFORD, CT 06615
 203-325-1371

 132-02 89th Avenue
 Richmond Hill, NY 11418

outlined in the manufacturer's instrumentation manual. Any additional quality control checks are outlined in the applicable section of the appropriate SOP and/or test method.

5.5.10 Periodic Checks

Policy:

When intermediate checks are needed to maintain confidence in the calibration status of instrumentation, these checks are carried out periodically according to defined procedure.

Details and Procedures:

As stated in section 5.5.6, the procedures for each piece of measuring instrumentation are detailed in the related SOPs. Internal quality control checks are specified in individual test methods that are located in the appropriate laboratory areas thereby providing procedures for intermediate checks.

5.5.11 Correction Factors

Policy

Calibrations that give rise to a set of correction factors are updated along with all copies of this data (e.g., in computer software).

Details and Procedures:

The updating of correction factors, including all copies, is assured by following the appropriate test method or SOP. It is the responsibility of the Group Leaders to ensure that all copies are updated.

5.5.12 Safeguards against Adjustments

Policy:

Test instrumentation, including hardware and software, are safeguarded from adjustments that invalidate test and/or calibration results/status.

Details:

Safeguards against adjustment for laboratory instrumentation include:

- ➤ detailed SOPs and manufacturer's manuals on the operation of the instrumentation
- policies permitting only fully trained and competent personnel to operate instrumentation
- > access to the laboratory is restricted to authorized personnel

Safeguards against adjustment for software include:

- password protection for important files and packages
- access to the laboratory is restricted to authorized personnel

Revision History

Revision 2.0 04/30/2010 First Issue of Rewritten Quality Manual

5.6 Measurement Traceability

5.6.1 General

Policy:

All measurement and test instrumentation having an effect on the accuracy or validity of tests is calibrated and/or verified before being put into service.

Details:

The program includes a system for selecting, using, calibrating, checking, controlling, and maintaining:

- > measurement standards
- reference standards used as measurement standards
- > measuring and test instrumentation used to perform tests and calibrations

Procedures are documented where appropriate. All measurements that play a defining role in testing accuracy are based directly or indirectly on reference standards, reference materials, certified reference materials, or other standards or materials having appropriate traceability.

Records are maintained for each standard. These records include, as applicable:

- > supplier, grade, batch#
- > dates of preparation or verification
- measurement of weights, volumes, time intervals, temperatures, and pressures and related calculations
- relevant processes (e.g., pH adjustment, extraction)
- > verification results
- > identification of personnel involved

Reagents prepared in the laboratory are labeled to identify substance, concentration, solvent (where not water), any special precautions or hazards, restrictions of use, Lot no., and date

120 RESEARCH DRIVE 132-02 89th Avenue

of preparation and/or expiry. The person responsible for the preparation of the reagent is identified either from the label or from records.

5.6.2 Specific Requirements

5.6.2.1 Calibration

Policy:

The program for calibration of instrumentation is designed and operated to ensure that calibration measurements are traceable to the Système International (SI) units of measurement or NIST, where appropriate or practical.

Details:

Traceability of measurement is assured by the use of calibration services, internal and from sources that can demonstrate competence, measurement capability and traceability. The calibration certificates issued by these sources show that there is a link to a primary standard traceable to NIST. The calibration certificates contain the measurement results including the measurement uncertainty and/or a statement of compliance with an identified metrological specification (see also section 5.10.4.2).

Calibration vendors accredited to ISO 17025 or A2LA or equivalent are considered competent to provide the appropriate calibration services.

The term "identified metrological specification" means that it must be clear from the calibration certificate against which specification the measurements have been compared with, by including the specification or by giving an unambiguous reference to the specification.

When the terms "international standard" or "national standard" are used in connection with traceability, it is assumed that these standards fulfil the properties of primary standards for the realization of SI units.

Maintain certificates of all reference standards, measuring instrumentation, or certified reference material used in ensuring traceability. Where traceability to national standards of measurement is not applicable, the laboratory provides satisfactory evidence of correlation of results, for example by participation in a suitable program of inter-laboratory comparisons or proficiency testing.

Reference standards, such as thermometers and weights, are traceable to a national or international standard (e.g., NIST).

120 RESEARCH DRIVE 132-02 89th Avenue

5.6.2.2 Testing

5.6.2.2.1

Policy:

The requirements given in section 5.6.2.1 apply to measuring and test instrumentation with measuring functions used, unless it has been established that the associated calibration uncertainty contributes little to the total uncertainty of the test result. When this situation arises, the laboratory ensures that instrumentation used can provide the accuracy of measurement needed.

Details:

The extent to which the requirements in section 5.6.2.1 are followed depends on the relative contribution of calibration uncertainty to the total uncertainty. If calibration is the dominant factor, the requirements are strictly followed. If, however, calibration is not one of the major contributors to the total uncertainty, other ways for providing confidence may be used, as given in section 5.6.2.2.2.

5.6.2.2.2

Policy:

Where traceability to SI units of measurement is not possible and/or not relevant, other means for providing confidence in the results are applied such as:

- the use of suitable reference materials certified to give a reliable characterization of the material
- mutual-consent standards or methods which are clearly specified and agreed upon by all parties concerned
- > participation in a suitable program of inter-laboratory comparisons or proficiency testing

Details:

Reliable characterization involves an estimate of recovery.

The laboratory participates in proficiency testing and/or check sample programs. The list of programs is maintained by the Quality Assurance Officer and includes NYSDOH NELAP, CTDOH Proficiency Program, and NJDEP Office of Quality Assurance for TO-15 air and NJDEP EPH.

5.6.3 Reference Standards and Reference Materials

5.6.3.1 Reference Standards

Policy:

Reference standards are obtained or calibrated by a body that can provide traceability as described in section 5.6.2.1. For our use traceability to NIST is acceptable for most applications. Such reference standards of measurement held by the laboratory are used for calibration only and for no other purpose, unless it can be shown that their performance as reference standards would not be invalidated.

Details:

Reference standards are obtained from the National Institute of Standards and Technology (NIST), if applicable, or suppliers referencing NIST traceability with appropriate documentation.

5.6.3.2 Reference Materials

Policy:

Where possible, reference materials are traceable to SI units of measurement, or to certified reference materials. Internal reference materials are checked as far as is technically and economically practicable. Where possible all standards used for calibration of any kind are NIST traceable.

Details:

Reference materials, including calibration standards, used in chemical measurement are prepared so that the point of measurement is similar or equivalent to that of the samples. The matrix, prior to the addition of the analyte does not have a detectable concentration of the analyte. Reagents used in the preparation of reference materials, including calibration standards are of certified purity.

5.6.3.3 Intermediate Checks

Policy:

Checks needed to maintain confidence in the calibration status of reference, primary, transfer or working standards and reference materials are carried out according to defined procedures and schedules.

Details and Procedures:

The control check standards (Laboratory Control Samples) used to verify the accuracy of all the other standards are prepared independently from all the other standards used to establish the original calibration. These control check standards are prepared from a separate lot # or second source. It is the responsibility of the Group Leader to establish and maintain the individual schedule for each SOP and/or test method.

	Quality Manual York Analytical Laboratories, Inc.		
Section 5. Technical Requirements			

5.6.3.4 Transport and Storage

Policy:

The safe handling, transport, storage and use of reference standards and reference materials in order to prevent contamination or deterioration and in order to protect their integrity are defined.

Details:

Proper conditions are established for housing, handling, and care of reference standards/reference materials. All information needed to properly identify references appears on their housing, containers or in the SOP where applicable.

Revision History

Revision 2.0 04/30/2010 First Issue of Rewritten Quality Manual

5.7 Sample Handling, Receipt and Initiation

Laboratory analyses are performed to produce data representative of conditions when the sample was obtained. To provide representative samples for analysis, both field and laboratory personnel must satisfactorily perform their activities. Although the purpose of this manual is to define the laboratory Quality Systems, the interrelationship of field and laboratory operations in maintaining sample integrity is briefly discussed because the effect of field operations upon resulting data quality cannot be totally separated from laboratory operations.

5.7.1 CHAIN-OF-CUSTODY

An overriding consideration for resulting data is the ability to demonstrate that the samples have been obtained from the locations stated and that they have reached the laboratory without alteration. Evidence of collection, shipment, laboratory receipt and laboratory custody until disposal must be documented to accomplish this. Documentation is accomplished through a chain-of-custody record that records each sample and the individuals responsible for sample collection, shipment, and receipt. A sample is considered in custody if it is:

- ➤ In a person's actual possession.
- In view after being in physical possession.

120 RESEARCH DRIVE STRATFORD, CT 06615 203-325-1371 FAX 203-357-0166 132-02 89th Avenue Richmond Hill, NY 11418

Section 5. Technical Requirements

- > Secured so that no one can tamper with it after having been in physical custody.
- ➤ In a secure area, restricted to authorized personnel.

A chain-of-custody form is used by York personnel when shipping samples to subcontractors or to York's laboratory locations. This form is also used by all York's clients when submitting samples procured by the client. York does not accept samples collected by any outside or inside source without a correctly prepared chain-of-custody form.

The chain-of-custody form shall be signed by each individual who has the samples in their possession. Preparation of the chain-of-custody shall be as follows:

- ➤ The chain-of-custody record shall be initiated in the field by the person collecting the sample, for every sample. Every sample shall be assigned a unique identification number or name that is entered on the chain-of-custody form. Samples can be grouped for shipment and use a common form. The form allows for ten samples per page. If more than ten samples are shipped in the same container, more than one chain-of-custody form is required.
- ➤ The record shall be completed in the field to indicate project, sampling location, etc.
- ➤ If the person collecting the sample does not transport the samples to the laboratory or deliver the sample containers for shipment, the first block for Relinquished By , Received By shall be completed in the field.
- ➤ The person transporting the samples to the laboratory or delivering them for shipment shall sign the record form as Relinquished By
- ➤ If the samples are shipped to the laboratory by commercial carrier, the chainof-custody form shall be sealed in a watertight zip-lock bag, placed in the shipping container, and the shipping container sealed prior to giving it to the carrier.
- ➤ If the samples are directly transported to the laboratory, the chain-of-custody may be kept in possession of the person delivering the samples.
- For samples shipped by commercial carrier, the waybill shall serve as an extension of the chain-of-custody record between the final field Control Group and receipt in the laboratory.
- ➤ Upon receipt in the laboratory, the Sample Control Group, or representative, shall open the shipping containers, compare the contents with the chain-of-

Section 5. Technical Requirements

custody record, and sign and date the record. Any discrepancies shall be noted on the chain-of-custody form. Discrepancies are immediately discussed with the Project Manager for resolution.

➤ Chain-of-custody and any shipping records shall be maintained with the records for a specific project, becoming part of the project file.

5.7.2 FIELD COLLECTION AND SHIPMENT

York does not provide Field Collection services. Prior to collecting samples, the client's collection team must consider the analyses to be performed so that proper sample containers and shipping containers can be assembled and the proper preservatives added to containers. In addition, field logs and record sheets, chain-of-custody forms, and analysis request records must be assembled.

All records required for documentation of field collection must be completed by the client field team. Several of the documents that affect laboratory operations are discussed herein. The primary documenting record is the chain-of-custody as discussed above.

In addition to initiating the chain-of-custody form, field personnel are responsible for uniquely identifying (required on the chain-of-custody form) and labeling samples, providing proper preservation, and packaging samples to preclude breakage during transit by York couriers or client shipment.

Every sample shall be labeled to identify:

- ➤ Unique sample number (ex. 11F0565-01, -02, etc.)
- Sample Description (such as MW-1, etc.)
- > Sampling date and time
- > Person obtaining sample
- ➤ Container types and methods of sample preservation/conditioning
- Analyses required (e.g., VOC 8260B, etc.)

Samples must be placed in containers compatible with the intended analysis and properly preserved. Also, collection of samples must consider the time interval between acquiring the sample and analysis (holding time) so that the sample is

Section 5. Technical Requirements

representative. The requirements for various analytical parameters with respect to the type of container, quantity of sample, preservation method, and maximum holding time between collection and analysis, quantity of sample, are dictated by the Federal Register, EPA SW-846 or the specific Quality Assurance Project Plan (QAPP).

It is recommended to field personnel that shipping containers are to be sealed prior to shipment, whether shipped by direct transport by field personnel or commercial carrier. The only exception to this is if sufficient holding time exists so that the samples can be held in the field and it is necessary to re-ice the containers prior to or during transport.

As soon as field personnel are ready to hand off samples from the field to the courier, the courier takes custody of them and transfers them into a cooler containing ice or ice packs sufficient to maintain 2-6°C until arrival at the laboratory. Upon receipt at the laboratory, the temperature (as measured by an infrared temperature probe) is recorded on the Chain-of-Custody form. In the LIMS log-in module, all other sample related conditions are noted in the appropriate fields.

It is imperative that the analyses requested by the client be clearly provided so that analytical requirements are maintained with respect to sample holding times and limits of detection needed.

5.7.3 LABORATORY SAMPLE RECEIPT

The first step in the laboratory receipt of samples is obtaining the proper information. The information is taken by the Client Services group, documented in ELEMENT and passed on (if not) immediately to the Sample Control. The Sample Control Group shall note that the shipment is expected and notify the Client Service sand Group Leaders when samples are received. This is especially important for HOLDING TIMES SENSITIVE parameters and RUSH requests where coordination is essential to meet project deadlines. These communications are done via the RUSH NOTIFICATION and HOLDING TIME SENSITIVE parameters forms.

Upon sample receipt, the Sample Control Group performs the following:

< 5.7.3.1 Examine all samples and determine sample temperature using an Infrared thermometer. This documents that proper temperature has been maintained during shipment (if applicable). Note this on the Chain-of-Custody. If samples have been damaged during shipment, the remaining samples shall be carefully examined to determine whether they were affected. Any samples affected shall be also considered damaged. It will be noted on the chain-of-custody record that specific samples were damaged and that the

120 RESEARCH DRIVE 132-02 89th Avenue

Section 5. Technical Requirements

samples were removed from the sampling program. Field personnel will be notified as soon as possible that samples were damaged and that they must be re-sampled, or the testing program changed, and an estimate of the cause of damage.

- 5.7.3.2< Compare samples received against those listed on the chain-of-custody. Note any deviations or problems and clarify with the Project Manager or Client Services. CONFIRM preservations has been properly done (chemical preservation) by the client in the field. If this is not the case, enter this into the appropriate field in Element and preserve the samples accordingly. The client receives a Sample Condition/Receipt Report detailing any issues encountered. The lab does not confirm the following chemical preservations upon receipt which are done at the bench: Oil & Grease and Volatile Organics.
- 5.7.3.4 Sign and date the chain-of-custody form and attach any shipping receipts to the chain-of-custody.
- 5.7.3.5 Log the project into the lab LIMS system.

<

- < 5.7.3.6 Open a laboratory project number and pendaflex file which will contain:
 - Project identification number
 - Completed Chain-of-Custody record
 - Shipping receipts
 - Any correspondence related to the project
 - WORK ORDER which will include:
 - Client Name
 - Client Project ID
 - Lab Sample numbers
 - Client Sample Identifiers
 - Type of samples (matrix)
 - Date received in laboratory
 - Parameters to be analyzed
 - Project Pricing
 - Any special instructions (such as EDDs, ASP B deliverables, etc.)

If samples collected by Clients arrive without chain-of-custody or incorrect chain-of-custody records, the following shall be done by the Sample Control Group:

Section 5. Technical Requirements

If the chain-of-custody is incorrect, a memorandum to the Project Management/Client Services is prepared stating the inaccuracy and correction in the form of a Corrective Action (CA). The CA must be signed and dated by the person originating the chain-of-custody and the Sample Control Group. The memorandum will serve as an amendment to the chain-of-custody. If the information on the chain-of-custody form cannot be corrected by the Sample Control Group or the field personnel, the samples affected shall be removed from the sampling program.

< If the chain-of-custody is not shipped with the samples, the Client personnel shall be contacted and a memorandum prepared which lists the persons involved in collecting, shipping, and receiving the samples and the times, dates, and events. Each person involved must sign and date this memorandum. The complete memorandum will be maintained in lieu of the chain-of-custody.</p>

5.7.4 LABORATORY STORAGE OF SAMPLES

The primary considerations for sample storage are:

- Maintenance of prescribed temperature, if required, which is typically $4^{\circ}C \pm 2^{\circ}C$; some parameters may require freezing (<7.0C)</p>
- < Extracting and/or analyzing samples within the prescribed holding time for the parameters of interest.

The requirements for temperatures and holding times shall be met. Placing of samples in the proper storage environment is the responsibility of the Sample Control Group, who should notify the Group Leaders if there are any samples which must be analyzed immediately because of holding time requirements. This is accomplished by issuing a HOLDING TIME SENSITIVE NOTIFICATION FORM.

5.7.5 <u>INITIATION OF TESTING PROGRAM</u>

As stated previously, the chain-of-custody form is prepared by the client and submitted with the samples to the laboratory. If the analytical program is not defined with the sample shipment, Sample Control shall immediately notify the Client Services who will contact the client to determine/clarify the testing program.



Section 5. Technical Requirements

The analytical program or any changes requested shall be re-entered onto the original chain-of-custody form, signed and dated. This record serves as the master analytical request form for samples and the clients' authorization to proceed.

Client Services and the Group Leaders are responsible for prioritizing samples on the basis of holding time and required reporting time into the laboratory sample stream.

5.7.6 SAMPLE DISPOSAL

The LIMS allows us to set a sample status for disposal. These records are then maintained on a sample basis in the database. There are several possibilities for sample disposition:

- The sample may be completely consumed during analysis.
- < Samples may be returned to the client or location of sampling for disposal.
- < The samples may be stored after the analysis. Proper environmental control and holding time must be observed if reanalysis is anticipated. If reanalysis is not anticipated, environmental conditions for storage will not be observed.</p>

The samples may be transferred to proper drums or waste containers for final disposal by licensed waste disposal firms.

The Sample Control Group shall determine disposition of samples if not specified in the project file.

In general, York will not maintain samples and extracts longer than thirty (30) days beyond completion of analysis, unless otherwise specified.

Revision History

Revision 2.0 04/30/2010 First Issue of Rewritten Quality Manual

	Quality Manual York Analytical Laboratories, Inc.	
Section 5.	Technical Requirements	

5.8 Assuring the Quality of Test and Calibration Results

5.8.1 Quality Control / Quality Assurance

Policy:

Quality control procedures are utilized to monitor the validity of test results. These procedures are for each test method utilized in the laboratory. The resulting data are recorded so that trends are detectable (and where practicable, statistical techniques are applied to the reviewing of the results). This monitoring is planned and reviewed and may include, but not limited to, the following:

- > regular use of certified reference materials and/or internal quality control using secondary reference materials
- > participation in inter-laboratory comparisons or proficiency testing programs
- replicate tests or calibrations using the same or different methods
- re-testing or re-calibration of retained items
- > correlation of results for different characteristics of an item

Details:

The methods utilized from the above list will be appropriate for the type and volume of the work undertaken. Records are maintained of assurance activities and any actions taken.

As a guide, for routine analyses the level of internal quality control is typically 5% of the sample throughput. For more complex procedures, 20% is not unusual and on occasions even 50% may be required. For analyses performed infrequently the use of a reference material containing a certified or known concentration of analyte, followed by replicate analyses of the sample and spiked sample is done. For analyses undertaken more frequently, systematic quality control procedures incorporating the use of control charts and check samples are implemented. These procedures are documented in the SOP for each test method.

Internal quality control schemes using statistics include:

- design of experimental/factorial analysis
- > variation/regression analysis
- > safety evaluation/risk analysis
- > tests of significance
- > quality control charts
- > statistical sampling inspection

Proficiency testing helps to highlight not only repeatability and reproducibility performance between laboratories, but also systematic errors such as bias. It is important to monitor proficiency testing results as a means of checking quality assurance and take action as necessary.

120 RESEARCH DRIVE 132-02 89th Avenue STRATFORD, CT 06615 Richmond Hill, NY 11418 203-325-1371

FAX 203-357-0166



Section 5. Technical Requirements

The Quality Assurance Officer maintains a list of all the current proficiency testing programs the laboratory participates in, monitors the results, and notifies the appropriate personnel of both problematic and successful results.

Technical personnel use certified reference materials and other reference materials to evaluate test performance on a daily basis and include daily process control checks. These data are used to evaluate the validity of the test results.

Replicate tests may be used if suitable reference material is available. These materials and proficiency test materials are available for improving repeatability.

Re-testing of test items is performed occasionally at the discretion of the supervisor or when test results seem anomalous.

5.8.2 Correction and Prevention

Policy and Details:

Quality control data are analyzed and, where they are found to be outside pre-defined criteria, planned action is taken to correct and to prevent incorrect results from being reported.

Revision History

Revision 2.0 04/30/2010 First Issue of Rewritten Quality Manual



York Analytical Laboratories, Inc.

Section 5. Technical Requirements

5.9 Reporting of Results

Section 5.9 Reporting of Results

5.9.1 General

Policy:

The results of each test or series of tests are reported accurately, clearly, unambiguously and objectively, and in accordance with any specific instructions in the test or calibration methods. All Reporting functions are performed in the Stratford, CT location. The results are reported, normally in a Technical Report and include all the information requested by the client and necessary for the interpretation of the test results and all information required by the method used or regulatory body reviewing the data. This information may include what is outlined in section 5.9.2, 5.9.3 and 5.9.4. In the case of tests performed for internal purposes, and in the case of a written agreement with the client, the results may be reported in a simplified way. The information listed in section 5.9.2 to 5.9.4, and not reported, is kept readily available.

Details:

Test reports are normally issued by electronic means (email or web access).

5.9.2 Test reports

Policy:

Test reports (Technical Reports) include the following information, as appropriate:

- > a title (e.g., "Technical Report"
- name and address of laboratory, and location where tests were carried out if different from the address of the laboratory
- > unique identification of the test report (such as a project no.), and on each page an identification in order to ensure that the page is recognized as a part of the test report, and a clear identification of the end of the test report
- > name and address of the client
- identification of the method(s) used
- be description, condition, and unambiguous identification of the sample(s) tested
- ➤ date of receipt of samples and date(s) of performance of the analyses
- reference to sampling procedures used by the laboratory or other bodies where these are relevant to the validity or application of the results
- test results with, where appropriate, units of measurement
- the name(s), function(s) and signature(s) or equivalent of person(s) authorizing the test report
- > a statement to the effect that the results relate only to the items tested
- Notations for Certification by analyte, data qualifiers, and sample qualifiers



Section 5. Technical Requirements

Details:

Signing authority for test reports is the responsibility of the Laboratory Director or designee.

Hard copies and electronic copies of test reports include the page number and total number of pages.

A statement is included specifying that the test report is not to be reproduced except in full, without written approval of the laboratory. Data reported to the client contains the appropriate significant digits for each test method. Low level data are identified as being below specified limits by utilizing appropriate flags.

5.9.3 Test Reports

5.9.3.1

Policy and Details:

In addition to the requirements listed in section 5.9.2, test reports include the following, where necessary for the interpretation of results:

- deviations from, additions to, or exclusions from the test method
- where relevant, a statement of compliance/non-compliance with requirements and/or specifications
- Clearly qualified non-compliant data or samples
- where applicable, a statement on the estimated uncertainty of measurement of the test result; information on uncertainty is needed in test reports when it is relevant to the validity or application of the test results, when a client's instruction so requires, or when uncertainty affects compliance to a specification limit
- where appropriate and needed opinions and interpretations (see section 5.9.5)
- > additional information required by specific methods, clients, or regulatory authorities.

5.9.3.2

Policy and Details:

In addition to the requirements listed in sections 5.9.2 and 5.9.3.1, test reports containing the results of sampling include the following, where necessary for the interpretation of test results:

- > date of sampling
- > unambiguous identification of substance, matrix, material sampled



Section 5. Technical Requirements

- details of any environmental condition during sampling that may affect the interpretation of the test results
- any standard or other specification for the sampling method or procedure, and deviations, additions to or exclusions from the specification concerned

5.9.5 Opinions and Interpretations

Policy:

When opinions and interpretations are included in the test report, the basis upon which the opinions and interpretations have been made is documented. Opinions and interpretations are clearly marked as such in the test report.

Note - Opinions and interpretations should not be confused with sample data reporting as intended in ISO/IEC 17020 and ISO/IEC Guide 65.

Details:

Opinions and interpretations included in a test report may comprise, but not be limited to the following:

- > opinion on conformity of the results with requirements (lab non-conformances)
- > fulfilment of contractual requirements
- recommendations on how to use the results
- > guidance to be used for improvements
- ➤ Electronic Data Deliverables that compare results to regulatory limits

In many cases it is appropriate to communicate the opinions and interpretations by direct dialogue with the client. This dialogue is documented in writing.

5.9.6 Test Results Obtained from Subcontractors

Policy and Details:

Test reports containing the results of tests performed by subcontractors are clearly identified for the subcontracted results. The subcontractor reports the results either in writing or electronically to our laboratory.

5.9.7 Electronic Transmission of Results

Policy:

In the case of transmission of test results by telephone, facsimile or other electronic or electromagnetic means, the requirements of the policies and procedures of this Quality Manual continue to apply (see also 5.4.7).



Section 5. Technical Requirements

Details:

Reports that are "published" electronically contain a digital signature.

5.9.8 Format of Reports

Policy:

The format of reports is designed to accommodate each type of test carried out and to minimize the possibility of misunderstanding or misuse.

Details:

The layout of the test report is such that the presentation of the test data facilitates ease of assimilation by the reader.

The headings are standardized as far as possible.

5.9.9 Amendments to Reports

Policy:

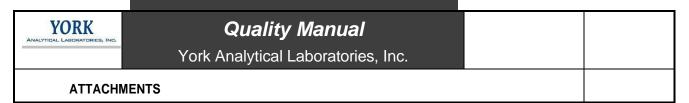
Material amendments to a test report after issue are made only in the form of a further document, or data transfer, which includes the statement "Revision no. and includes a description of the revision in the notes section of the report.. Such amendments meet all the requirements in this Quality Manual.

Details:

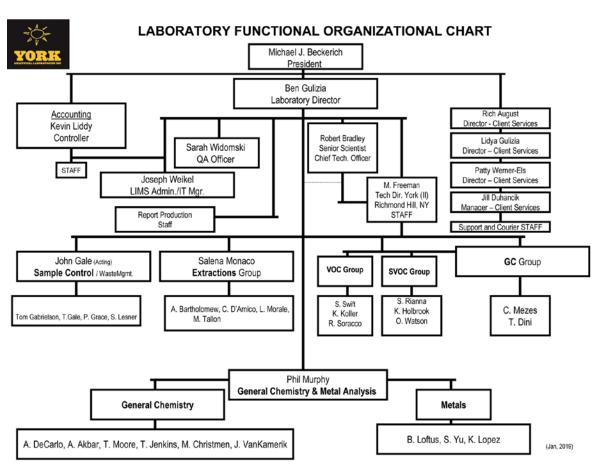
When it is necessary to issue a complete new test report, it is uniquely identified and contains a reference to the original that it replaces.

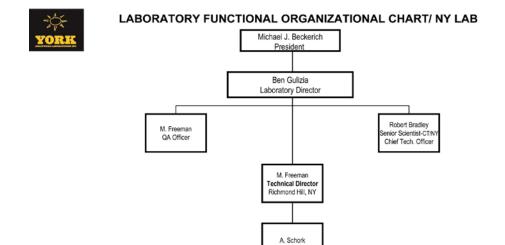
Revision History

Revision 2.0 04/30/2010 First Issue of Rewritten Quality Manual



ATTACHMENT A



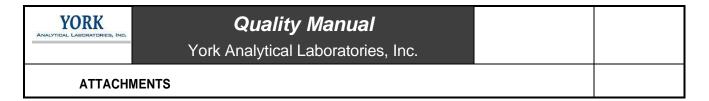


120 RESEARCH DRIVE 132-02 89th Avenue STRATFORD, CT 06615 Richmond Hill, NY 11418

L. Jauw T. Pasquence Part/time Staff

203-325-1371

FAX 203-357-0166



ATTACHMENT B

York Analytical Laboratories, Inc

MASTER LIST of SOPs-CONTROLLED DOCUMENTS on 01/22/2019

	Description	SOP No.	Date of Issue	Rev. No	Rev. Date
1	VOCs in AIR by EPA TO-14A/TO-15	GCMSAIR111692	11/16/1992	9.7	01/15/2019
2	Cleaning of Summa Canisters	SummaClean111507	11/15/2007	1.4	01/15/2019
3	Calibration of Flow Controllers	FLOW CONT010312	1/3/2012	1.3	01/15/2019
		GC/MS - Volatiles			
1	Volatile Organics by GC/MS 8260/624	GCMS VOC 011700	1/17/2000	3.6	01/31/2019
2	Volatiles in Drinking Water by GC/MS by EPA 524.2	GCMSVOC524.2011700	1/17/2000	1.9	10/22/2012
3	Soil Sampling/Handling by EPA 5035A	GCMSVOC5035060712	6/7/2012	1.0	6/7/2012
		GC/MS - Semi-volatiles			
1	Semi-Volatiles using GC/MS by EPA 8270	GCMSSVOC	1/17 /2000	2.8	10/13/2014



York Analytical Laboratories, Inc.

ATTACHMENTS

	Gas Chromatography					
1	PCBs using GC/ECD by EPA 8082A	GC PCB 011799	1/17/1999	1.7	12/01/2014	
2	TPH-DRO using GC/FID by EPA 8015D	GC TPHDRO 091009	9/10/2009	1.4	7/7/2015	
3	Pesticides using GC/ECD by EPA 8081B	GC Pest 011799	1/17/1999	1.6	8/5/2015	
4	Herbicides using GC/ECD by EPA 8151A	GC Herb	1/19/1999	1.6	1/20/2015	
5	Pesticides, PCBs in Potable Water using GC/ECD by EPA 505	505GCPest092010	9/20/2010	1.1	12/2/2014	
6	CT-ETPH in Environmental Extracts	GC ETPH 111704	11/17/2004	1.6	2/29/2012	
7	NJ EPH by NJDEP EPH 10/08-August 2010 Rev 3	GC NJEPH 032213	3/13/2013	1.0		
8	EDB, DBCP, TCP using GC/ECD by EPA 8011	GC EDB,DBCP 102413	10/24/2013	1.3	08/27/2015	
9	GRO using GC/FID by EPA 8015D	GC GROFID 022715	02/27/2015	1.1	03/18/2016	
		Extractions				
1	Herbicide Extraction by EPA 8151A	EXT Herb	4/4/2013	1.2	12/19/2015	
2	UltraSonic Extraction of solids by EPA 3550C	EXT SSVOC	5/26/2000	2.6	12/03/2014	
3	ASE Extraction of solids by EPA 3545A	EXT SVOCSASE	8/31/2006	2.3	1/7/2015	
4	Aqueous Extraction by EPA 3510C	EXT AqSVOC	5/26/2000	2.8	12/1/2014	
5	Extraction Laboratory Glassware Washing Procedure	EXTGP052600	5/26/2000	1.1	4/3/2012	
6	Soxhlet Extraction of solids for PCBs by EPA 3540C	EXT PCBSox	10/22/2010	1.1	1/5/2014	
7	MA EPH Extraction of solids and waters	EXTMAEPHAQASE 121207	12/12/2007	2.0	10/22/2009	
8	Spike and Surrogate Standard Preparation for Extractables	EXT SVOCStds	6/29/2012	1.3	5/31/2016	
9	NJEPH Extraction of Waters and Soils	EXT NJEPH	3/22/2013	1.1	1/5/2014	
10	Herbicide Extraction by SM6640B	EXT Herb	1/16/2014	1.1		

120 RESEARCH DRIVE 132-02 89th Avenue STRATFORD, CT 06615 Richmond Hill, NY 11418 203-325-1371

FAX 203-357-0166



York Analytical Laboratories, Inc.

ATTACHMENTS

Microwave Extraction of solids by EPA 3546	EXTSSVOCMAE	06/10/2015	1.0	
	Metals Analysis/Prep			
ICP/MS Analysis of Sample Digestates 1 by EPA 200.8 and SW-846 6020A	M ICPMS 080106	8/1/2006	1.4	6/1/2013
Prep of Samples for Metals Analysis by ICP and ICP/MS by SW-846 3010A, 2 3005A and 3050B	M SPrep 030695	3/6/1995	1.6	6/5/2015
ICP Analysis of Sample Digestates by 3 EPA 200.7 and SW-846 6010C	M ICP 031195	3/11/1995	1.7	10/9/2015
Mercury Cold Vapor Technique by EPA 245.1, 245.2 and SW-846 4 7470A/7471B	M Hg 120998	12/10/1998	1.7	5/1/2013
Mercury Direct Technique by 5 SW-846 7473	M Hg2	6/21/2013	1.2	6/17/2014
Prep of Samples for Metals Analysis by 6 ICP and ICP/MS by SW-846 3010A,	MPrepMAD071715	7/17/2015	1.0	
	Wet Chemistry/IC			
Chemical Oxygen Demand (COD) 1 [SM 5220D]	WC COD	10/4/2000	2.3	4/29/2014
TKN, Ammonia and TON [SM 4500- 2 N _{org} C, 4500-NH ₃ D]	WCTKN	10/4/2000	1.6	1/5/2014
Reactivity-Cyanide [SW-846 Ch 7.3.3]	WC CNR 080800	8/8/2000	1.3	10/22/2015
Hexavalent Chromium [SW-846 4 7196A, 3060A]	WC Cr+6	7/9/2000	1.5	1/5/2014
Total Cyanide [SM 4500-CN, SW- 5 846 9014, 9010C]	WC CNT	7/9/2000	1.8	10/31/2015
6 Reactivity-Sulfide [SW-846 Ch 7.3.3]	WC ReacSulf 061296	6/12/1996	1.4	10/22/2015
7 Alkalinity [SM 2320B]	WCT-Alk	2/26/2000	1.5	1/02/2015
Hexane Extractable Material [EPA 8 1664]	WC HemGrav	11/16/2006	1.8	6/8/2015
9 Ion Chromatography [EPA 300.0]	WCIC	1/14/2000	2.0	10/22/2015
Biochemical Oxygen Demand (BOD) 10 [SM 5210B]	WCBOD	1/17/2000	1.6	2/10/2015
TSS / VSS in Aqueous Samples [SM 11 2540D, E]	WCTSS	4/7/1995	1.6	8/27/2014
12 pH [SW-846 9040C, 9045D]	WC pH	4/6/1995	1.6	1/5/2014



York Analytical Laboratories, Inc.

ATTACHMENTS

13	T-Phosphorous and Ortho-Phosphate [EPA 365.3, SM 4500]	WC Phos	5/10/2000	1.6	5/1/2015
14	TCLP/SPLP Extraction [SW-846 1311,1312]	WCTCLPEX	1/4/2000	1.5	1/20/2014
15	Cyanide Amenable to Chlorination [EPA 335.1]	WC CNA	11/4/2000	1.4	10/15/2014
16	Ignitability of Solids	WC IGN 040795	4/7/1995	1.2	10/17/2014
17	Flash Point [SW-846 1010A]	WC FP	4/7/1995	1.5	1/5/2013
18	Methylene Blue Active Substances (MBAS) [SM 5540C]	WC MBAS	4/26/2010	1.2	1/5/2014
19	TS, VS, TDS in Aqueous Samples [SM 2540B, C, E]	WCTSTDS	4/26/2010	1.4	8/24/2014
20	Color	WC Color	4/26/2010	1.1	12/12/2013
21	GlasswareWashing	WC GlassPrep	9/2/1999	2.1	12/16/2013
22	Total Phenols (Low Level) [EPA 420.1]	WC PhenolsLL	10/27/2011	1.5	1/5/2014
23	Total Phenols [EPA 420.1]	WCPhenols	2/29/2012	1.4	1/5/2014
24	Conductivity [EPA 120.1]	WC Cond	2/29/2012	1.3	1/5/2014
25	Turbidity [EPA 180.1]	WCTurbidity	2/29/2012	1.5	1/28/2014
26	TS, FS, VS and % Moisture in Soil Samples [SM 2540G]	WCTS%M 022912	2/29/2012	1.1	9/18/2012
27	Extractable Organic Halogens in solids [SW-846 9023]	WC EOX 041112	4/11/2012	1.2	11/9/2012
28	Total Organic Carbon in Aqueous Samples [SM 5310C]	WCTOC	4/18/2012	1.3	4/29/2014
29	Oxidation-Reduction Potential [ASTMD1498-08]	WC ORP 031213	3/12/2013	1.0	
30	Settleable Solids [SM 2540F]	WC SetSol	5/24/2013	1.2	1/5/2014
31	Sulfide [SM 4500-S F]	WC Sulfide	5/24/2013	1.1	1/5/2014
32	Nitrate and Nitrite by Skalar	WCNOxSK	3/7/2014	1.1	6/24/2014
33	Chlorine Demand [SM 2350B]	WC Cl Demand	4/9/2014	1.0	



York Analytical Laboratories, Inc.

ATTACHMENTS

34	Ammonia TKN by Skalar	WC NH3TKN SK	12/11/2014	1.0	
	•			1.0	
35	Free Liquids	WC Free Liquids	3/4/2016	1.0	
		GeneralLaboratory			1
1	MDL Studies, Organics	GLMDL 113005	11/30/2005	1.3	3/12/2012
2	Chemical Expiration Dates	GLExpDt 041812	4/18/2012	1.0	
3	LOQ/LOD Determination	GLLODLOQ	10/23/2013	1.3	6/9/2016
3		GLLODLOQ	10/23/2013	1.5	0/9/2010
		Sample Control			<u>, </u>
1	Sample Control Procedures	SC Proc	1/15/2001	2.5	5/27/2015
2	Sample Collection (drinking water only)	SC 08/09/2000	8/9/2000	1.0	
3	Sample Handling and Chain-of- Custody for Sample Couriers	SC Couriers 091207	9/12/2007	1.0	
		4.7			
		Administration			
1	Laboratory Safety and Health	Safety011600	1/16/2000	1.0	
2	Purchasing	ADMIN Purchasing 043010	4/18/2012	1.2	4/11/2013
3	QC Review/Evaluation of Data	QC040402	4/4/2002	1.1	4/30/2010
4	Ethics & Legal Responsibilities	ADMIN Ethics	4/1/2002	1.4	3/13/2014
5	Training of Personnel	ADMIN Training 080206	8/6/2006	1.4	9/4/2014
6	Manual Integration of	ADMIN Integration	9/11/2007	2.1	2/9/2012

Chromatographic Data

09/11/07

9/11/2007

2/9/2012

2.1



York Analytical Laboratories, Inc.

ATTACHMENTS

7	Laboratory Notebook Control and Use	ADMIN LabNote 091107	9/12/2007	1.1	1/31/2013	
8	Control of Records	ADMIN Records 043010	4/30/2010	1.1	11/9/2012	
		000 4 0 4	4/20/2010	1.0		
9	Control of Nonconforming Work	QSP 4-9-1	4/30/2010	1.0		
10	ManagementReview	ADMINMgmtReview 043010	4/30/2010	1.0		
11	Internal Quality Audit`	ADMIN Audit 043010	4/30/2010	1.1	12/31/2013	
12	Estimation of Uncertainty	ADMIN EstUncert 043010	4/30/2010	1.1	10/17/2014	
	,					
13	Document Control	ADMIN Doc 043010	4/30/2010	1.2	6/2/2012	
14	Corrective Action	ADMIN Corraction 043010	4/30/2010	1.1	11/6/2013	
15	Complaints	QSP 4-8-1	4/30/2010	1.0		
	Review of Chromatographic Data for	ADMINI LAD				
16	Detection of Manual Re-Integration Issues	ADMINManIntReview 043010	4/30/2010	1.0		
-10	155005	0.13010	1/30/2010	1.0		
17	Additional Policies/Procedures	Additional Policies 05/07/10	5/7/2010	1.2	10/17/2014	
		ADMINEDDRptCC				
18	EDDs and Reports for Client Connect	091610	9/16/2010	1.0		
20	Standard Prep in Element	ADMIN STD 031816	4/15/2016	1.0		
		Quality Manual				
1	York Quality Systems Manual-ISO-17025/NELAC	Quality Manual	1/4/1996	2.8	01/22/2019	
	1,020/1122/10	Zumit, minum	1, 1, 1, 1, 1, 0	2.0	01,22,2017	



Expires 12:01 AM April 01, 2020 Issued April 01, 2019

NY Lab Id No: 10854

CERTIFICATE OF APPROVAL FOR LABORATORY SERVICE

Issued in accordance with and pursuant to section 502 Public Health Law of New York State

MR. ROBERT Q. BRADLEY YORK ANALYTICAL LABORATORIES INC 120 RESEARCH DRIVE STRATFORD, CT 06615

is hereby APPROVED as an Environmental Laboratory in conformance with the National Environmental Laboratory Accreditation Conference Standards (2003) for the category
ENVIRONMENTAL ANALYSES POTABLE WATER
All approved analytes are listed below:

	Fuel Additives		Metals lie g	
	Methyl tert-butyl ether	EPA 524.2	Antimony, Total	EPA 200.8 Rev. 5.4
4	Naphthalene	EPA 524.2	Beryllium, Total	EPA 200.7 Rev. 4.4
	Metals I			_EPA-200.8 Rev. 5.4
	Arsenic, Total	EPA 200.8 Rev. 5.4	Molybdenum, Total	EPA 200.8 Rev. 5.4
	Barium, Total	EPA 200.7 Rev. 4.4	Nickel, Total	EPA 200.7 Rev. 4.4
		EPA 200.8 Rev. 5.4		EPA 200.8 Rev. 5.4
·	Cadmium, Total	EPA 200.7 Rev. 4.4	Thallium, Total	EPA 200.8 Rev. 5.4 EPA 200.7 Rev. 4.4
		EPA 200.8 Rev. 5.4	Vanadium, Total	EPA 200.7 Rev. 4.4 EPA 200.8 Rev. 5.4
	Chromium, Total	EPA 200.7 Rev. 4.4		LI AZOUO Nev. 5.4
			Metals III Francisco Americano de Carlos III Francisco Americano de Carlos Americano de Carlos Americano de Car Antigrafia de Carlos Americano	
	CopperTotal	EPA200.7 Rev. 4.4	Calcium, Total	EPA 200.7 Rev. 4.4
		EPA 200.8 Rev. 5.4	Magnesium, Total	EPA 200.7 Rev. 4.4
	Iron, Total	EPA 200.7 Rev. 4.4 EPA 200.8 Rev. 5.4	Potassium, Total	EPA 200.7 Rev. 4.4 EPA 200.7 Rev. 4.4
_	Lead, Total	FD82007 Pov 4.4-	Sodium, Total	TOTAL 2007 Rev. 44
	Manganese, Total	EPA 200.8 Rev. 5.4	Miscellaneous	
	Mercury, Total	EPA 245.1 Rev. 3.0	Turbidity	EPA 180.1 Rev. 2.0
_==	Selenium, Total		Non-Metals 4	######################################
=	Silver Total	EPA 200.7 Rev. 4.4	Alkalinity	SM 21-23 2320B (-97)
		EPA 200.8 Rev. 5.4	Calcium Hardness	EPA 200.7 Rev. 4.4
¥.	Zinc, Total	EPA 200.7 Rev. 4.4	Chloride	EPA 300.0 Rev. 2.1
		EPA 200.8 Rev. 5.4	Color - Total	SM 21-23 2120B (-01)
ı	Metals II		Fluoride, Total	EPA 300.0 Rev. 2.1
	Aluminum, Total	EPA 200.7 Rev. 4.4	Orthophosphate (as P)	EPA 300.0 Rev. 2.1
		EPA 200.8 Rev. 5.4		SM 19, 21-23 4500-P E (-99
			of the country of the	

Serial No.: 59447





Expires 12:01 AM April 01, 2020 Issued April 01, 2019

NY Lab Id No: 10854

CERTIFICATE OF APPROVAL FOR LABORATORY SERVICE

Issued in accordance with and pursuant to section 502 Public Health Law of New York State

MR. ROBERT Q. BRADLEY YORK ANALYTICAL LABORATORIES INC 120 RESEARCH DRIVE STRATFORD, CT 06615

is hereby APPROVED as an Environmental Laboratory in conformance with the National Environmental Laboratory Accreditation Conference Standards (2003) for the category ENVIRONMENTAL ANALYSES POTABLE WATER
All approved analytes are listed below:

Non-Metals		Volatile Aromatics	
Solids, Total Dissolved	SM 21-23 2540C (-97)	n-Propylbenzene	EPA 524.2
Specific Conductance	EPA 120.1 Rev. 1982	p-Isopropyltoluene (P-Cymen	e) EPA 524.2
Sulfate (as SO4)	EPA 300.0 Rev. 2.1	sec-Butylbenzene	EPA 524.2
Trihalomethanes		Styrene	EPA 524.2
Bromodichloromethane	EPA 524.2	tert-Butylbenzene	EPA 524.2
Bromoform	EPA 524.2	Toluene	EPA 524.2
Chloroform	EPA 524.2	Total Xylenes	EPA 524.2
Dibromochloromethane	EPA 524.2	Volatile Halocarbons	
Volatile Aromátics		1,1,1,2-Tetrachloroethane	EPA 524.2
1,2,3-Trichlorobenzene	EPA-524.2	1,1,1-Trichloroethane	EPA 524.2
1,2,4 Trichlorobenzene	EPA 524.2	1,1,2,2-Tetrachloroethane	EPA 524.2
1,2,4-Trimethylbenzene	EPA 524.2	1,1,2-Trichloroethane	EPA 524.2
1,2-Dichlorobenzene	EPA 524.2 = = = = = = = = = = = = = = = = = = =	1,1-Dichloroethane	EPA 524.2
13,5-Trimethylbenzene	EPA 524.2	1,1-Dichloroethene	EPA 524.2
1,3-Dichlorobenzene	EPA 524.2	1,1-Dichloropropene	EPA 524.2
1,4-Dichlorobenzene	EPA 524.2	1,2,3-Trichloropropane	EPA 524.2
2-Chlorotoluene	EPA 524-2	1,2-Dichloroethane	EPA 524.2
4-Chlorotoluene	EPA 524.2	12 Dichloropropane	EPA 524.2
Benzene	EPA 524.2	1,3-Dichloropropane	EPA 524.2
Bromobenzene Bromobenzene	EPA 524.2	2,2-Dichloropropane	EPA 524.2
Chlorobenzene	EPA 524.2	Bromochloromethane	EPA 524.2
Ethyl benzene	EPA 524.2	Bromomethane 5	EPA 524.2
Hexachlorobutadiene	EPA 524.2	Carbon tetrachloride	EPA 524.2
Isopropylbenzene	EPA 524.2	Chloroethane	EPA 524.2
n-Butylbenzene	EPA 524.2	Chloromethane	EPA 524.2
	- 1244 PM 75 TM		KERTE STAFT

Serial No.: 59447





Expires 12:01 AM April 01, 2020 Issued April 01, 2019

CERTIFICATE OF APPROVAL FOR LABORATORY SERVICE

Issued in accordance with and pursuant to section 502 Public Health Law of New York State

MR. ROBERT Q. BRADLEY YORK ANALYTICAL LABORATORIES INC 120 RESEARCH DRIVE STRATFORD, CT 06615

NY Lab Id No: 10854

is hereby APPROVED as an Environmental Laboratory in conformance with the National Environmental Laboratory Accreditation Conference Standards (2003) for the category ENVIRONMENTAL ANALYSES POTABLE WATER

All approved analytes are listed below:

Volatile Halocarbons

cis-1,2-Dichloroethene	EPA 524.2
cis-1,3-Dichloropropene	EPA 524.2
Dibromomethane	EPA 524.2
Dichlorodifluoromethane	EPA 524.2
Methylene chloride	EPA 524.2
Tetrachloroethene	EPA 524.2
trans-1,2-Dichloroethene	EPA 524.2
trans-1,3-Dichloropropene	EPA 524.2
Trichloroethene	EPA 524.2
Trichlorofluoromethane	EPA 524.2
Vinyl chloride	EPA 524.2

Serial No.: 59447





Expires 12:01 AM April 01, 2020 Issued April 01, 2019

CERTIFICATE OF APPROVAL FOR LABORATORY SERVICE

Issued in accordance with and pursuant to section 502 Public Health Law of New York State

MR. ROBERT Q. BRADLEY
YORK ANALYTICAL LABORATORIES INC
120 RESEARCH DRIVE
STRATFORD, CT 06615

NY Lab Id No: 10854

is hereby APPROVED as an Environmental Laboratory in conformance with the National Environmental Laboratory Accreditation Conference Standards (2003) for the category ENVIRONMENTAL ANALYSES NON POTABLE WATER All approved analytes are listed below:

=1	Acrylates		Chlorinated Hydrocarbon Pesticides	
.=	Acrolein (Propenal)	EPA 8260C	4,4-DDD	EPA 8081B
	l en	EPA 624.1		EPA 608.3
-	Acrylonitrile	EPA 8260C	4,4 DDE 7 - 4 - 7 - 1	EPA 8081B
		EPA 624.1		EPA 608.3
	Methyl methacrylate	EPA 8260C	4,4'-DDT	EPA 8081B
	Amines - Ami			EPA 608.3
77	1,2 Diphenylhydrazine	EPA 8270D	Aldrin	EPA 8081B
F	2-Nitroaniline	EPA 8270D		EPA 608.3
	3-Nitroaniline	EPA 8270D	alpha BHC	EPA 8081B
	4-Chloroaniline	EPA 8270D	alpha Chlordane	EPA 608.3 EPA 8081B
=	4-Nitroaniline	EPA 8270D	beta-BHC	EPA 8081B
4	Aniline	EPA 625.1		EPA 608.3
		EPA 8270D	Chlordane Total	EPA 8081B
	Carbazole	EPA 625.1.		EPA 608.3
		EPA 8270D	delta-BHC	EPA 8081B
	_Diphenylamine	EPA 625.1		EPA 608.3
	Pyridine	EPA 8270D	Dieldrin	EPA 8081B
				EPA 608.3
	Senzidines		Endosulfan I	EPA 8081B
	3,3'-Dichlorobenzidine	EPA 625		EPA 608.3
		EPA 8270D	Endosulfan II	EPA 8081B
	Benzidine	EPA 625.1		EPA 608.3
_		EPA 8270D	Endosulfan sûlfate	EPA 8081B
				EPA 608.3
			Endrin	EPA 8081B

Serial No.: 59448





Expires 12:01 AM April 01, 2020 Issued April 01, 2019

CERTIFICATE OF APPROVAL FOR LABORATORY SERVICE

Issued in accordance with and pursuant to section 502 Public Health Law of New York State

MR. ROBERT Q. BRADLEY
YORK ANALYTICAL LABORATORIES INC
120 RESEARCH DRIVE
STRATFORD, CT 06615

NY Lab Id No: 10854

is hereby APPROVED as an Environmental Laboratory in conformance with the National Environmental Laboratory Accreditation Conference Standards (2003) for the category ENVIRONMENTAL ANALYSES NON POTABLE WATER All approved analytes are listed below:

Chlorinated Hydrocarbon Pesticides		Chlorinated Hydrocarbons	
Endrin 1	EPA 608.3	Hexachlorobutadiene	EPA 625.1
Endrin aldehyde	EPA 8081B		EPA 8270D
	EPA 608.3	Hexachlorocyclopentadiene	EPA 625.1
Endrin Ketone	EPA 8081B		EPA 8270D
gamma-Chlordane	EPA 8081B	Hexachloroethane	EPA 625.1
Heptachlor	EPA 8081B		EPA 8270D
	EPA 608.3	Pentachlorobenzene	EPA 8270D
Heptachlor epoxide	EPA 8081B	Chlorophenoxy Acid Pesticides	
	EPA 608.3	245	EPA 8151A
Lindare # # # # # # # # # # # # # # # # # # #	EPA 8081 B	2,4,5-TP (Silvex)	EPA 8151A
	EPA 608.3		SM 6640B-2006
Methoxychlor	EPA 8081B		EPA 8151A
	EPA 608.3	Dicamba	EPA 8151A
	EPA 8081B	Demand	
Toxaphene	EPA 8081B		EM 5240B 2044
	EPA 608.3	Biochemical Oxygen Demand	SM 5210B-2011
Chlorinated Hydrocarbons		Carbonaceous BOD	SM 5210B-2011
1,2,3-Trichlorobenzene	EPA 8260C	Chemical Oxygen Demand	SM 5220D-2011
1,2,4,5-Tetrachlorobenzene	EPA 8270D	Fuel Oxygenates	
1,2,4-Trichlorobenzene	EPA 6251 4 7 1	Di-isopropyl ether	EPA 8260C
	EPA 8270D	Ethanol	EPA 8260C
2-Chloronaphthalene	EPA 625.1 2 2 2 2 2 2 2 2 2 2 2 2 2 2 2 2 2 2 2	Methyl tert-butyl ether	EPA 8260C
	EPA 8270D	tert-amyl alcohol	EPA 8260C
Hexachlorobenzene	EPA 625.1	tert-amyl methyl ether (TAME)	EPA 8260C
	EPA 8270D	tert-butyl alcohol	EPA 8260C

Serial No: 59448





Expires 12:01 AM April 01, 2020 Issued April 01, 2019

CERTIFICATE OF APPROVAL FOR LABORATORY SERVICE

Issued in accordance with and pursuant to section 502 Public Health Law of New York State

MR. ROBERT Q. BRADLEY YORK ANALYTICAL LABORATORIES INC 120 RESEARCH DRIVE STRATFORD, CT 06615

NY Lab Id No: 10854

is hereby APPROVED as an Environmental Laboratory in conformance with the National Environmental Laboratory Accreditation Conference Standards (2003) for the category ENVIRONMENTAL ANALYSES NON POTABLE WATER All approved analytes are listed below:

	uel Oxygenates		ow Level Polynuclear Aromatics	
	tert-butyl ethyl ether (ETBE)	EPA 8260C	Benzo(k)fluoranthene Low Level	EPA 8270D
	Haloethers 1 4 4 4 4 4		Chrysene Low Level	EPA 8270D
7	2,2'-Oxybis(1-chloropropane)	EPA 625:1	Dibenzo(a,h)anthracene Low Level	EPA 8270D
		EPA 8270D	Fluoranthene Low Level	EPA 8270D
	4-Bromophenylphenyl ether	EPA 625.1	Fluorene Low Level	EPA 8270D
		EPA 8270D	Indeno(1,2,3-cd)pyrene Low Level	EPA 8270D
TE.	4-Chlorophenylphenyl ether	EPA 625.1	Naphthalene Low Level	EPA-8270D
7		EPA 8270D	Phenanthrene Low Level	EPA 8270D
	Bis(2-chloroethoxy)methane	EPA 625.1	Pyrene Low Level	EPA 8270D
		EPA 8270D	Aetals I	
=	Bis(2-chloroethyl)ether	EPA 625.1	Barium, Total	EPA 200.7, Rev. 4.4 (1994)
Í		EPA 8270D		EPA 6010C
ī	ow Level Halocarbons			EPA 6010D
=	1,2,3-Trichloropropane, Low Level	EPA 8011		EPA 6020A
	1,2-Dibromo-3-chloropropane, Low Level	EPA 8011		EPA 6020B
₹ ,	1,2 Dibromoethane, Low Level	EPA 8011		EPA 200.8, Rev. 5.4 (1994)
L	ow Level Polynuclear Aromatics		Cadmium, Total	EPA 200.7, Rev. 4.4 (1994)
	Acenaphthene Low Level	EPA 8270D		EPA 6010C
	Acenaphthylene Low Level	EPA 8270D		EPA 6020A
	Anthracene Low Level	EPA 8270D		EPA 6020B
Ē	Benzo(a)anthracene Low Level	EPA 8270D		EPA 200 8, Rev. 5.4 (1994)
	Benzo(a)pyrene Low Level	EPA 8270D	Calcium, Total	EPA 200.7, Rev. 4.4 (1994)
	Benzo(b)fluoranthene Low Level	EPA 8270D		EPA 6010C
	Benzo(g,h,i)perylene Low Level	EPA 8270D		EPA 6010D

Serial No.: 59448





Expires 12:01 AM April 01, 2020 Issued April 01, 2019

CERTIFICATE OF APPROVAL FOR LABORATORY SERVICE

Issued in accordance with and pursuant to section 502 Public Health Law of New York State

MR. ROBERT Q. BRADLEY
YORK ANALYTICAL LABORATORIES INC
120 RESEARCH DRIVE
STRATFORD, CT 06615

NY Lab Id No: 10854

is hereby APPROVED as an Environmental Laboratory in conformance with the National Environmental Laboratory Accreditation Conference Standards (2003) for the category ENVIRONMENTAL ANALYSES NON POTABLE WATER All approved analytes are listed below:

Metals I					Metals I				w _	
Chromii	um, Total		EPA 200.7, Rev.	4.4 (1994)	Mangane	ese, Total		EPA (6010D	40.
T <i>j</i> e	an en a s ^a ei	Tî f	EPA 6010C				it. I	EPA (020A	i i i i i i i i i i i i i i i i i i i
		-	EPA 6010D					_EPA (3020B	
.#			EPA 6020A					EPA 2	200.8, Rev	v. 5.4 (1994)
			EPA 6020B		Nickel, To	otal		EPA:	200.7, Rev	v. 4.4 (1994)
			EPA 200.8, Rev.	5.4 (1994)				EPA	3010C	1 11 11 11 11 11 11 11 11 11 11 11 11 1
Copper,	Total =		EPA 200.7, Rev.	4.4 (1994)			# §	= EPA (6010D	
127			EPA 6010C					EPA (6020A	. La La
=	100 1 100 1 100 1 100 1 100 1 100 1 100 1 100 1 100 1 100 1 100 1 100 1 100 1 100 1 100 1 100 1 100 1 100 1 100 1 100 1 100 1 100 1 100 1 100 1 100 1 100 1 100 1 100 1 100 1 100 1 100 1 100 1 100 1 100 1 100 1 100 1 100 1 100 1 100 1 100 1 100 1 100 1 100 1 100 1 100 1 100 1 100 1 100 1 100 1 100 1 100 1 100 1 100 1 100 1 100 1 100 1 100 1 100 1 100 1 100 1 100 1 100 1 100 1 100 1 100 1 100 1 100 1 100 1 100 1 100 1 100 1 100 1 100 1 100 1 100 1 100 1 100 1 100 1 100 1 100 1 100 1 100 1 100 1 100 1 100 1 100 1 100 1 100 1 100 1 100 1 100 1 100 1 100 1 100 1 100 1 100 1 100 1 100 1 100 1 100 1 100 1 100 1 100 1 100 1 100 1 100 1 100 1 100 1 100 1 100 1 100 1 100 1 100 1 100 1 100 1 100 1 100 1 100 1 100 1 100 1 100 1 100 1 100 1 100 1 100 1 100 1 100 1 100 1 100 1 100 1 100 1 100 1 100 1 100 1 100 1 100 1 100 1 100 1 100 1 100 1 100 1 100 1 100 1 100 1 100 1 100 1 100 1 100 1 100 1 100 1 100 1 100 1 100 1 100 1 100 1 100 1 100 1 100 1 100 1 100 1 100 1 100 1 100 1 100 1 100 1 100 1 100 1 100 1 100 1 100 1 100 1 100 1 100 1 100 1 100 1 100 1 100 1 100 1 100 1 100 1 100 1 100 1 100 1 100 1 100 1 100 1 100 1 100 1 100 1 100 1 100 1 100 1 100 1 100 1 100 1 100 1 100 1 100 1 100 1 100 1 100 1 100 1 100 1 100 1 100 1 100 1 100 1 100 1 100 1 100 1 100 1 100 1 100 1 100 1 100 1 100 1 100 1 100 1 100 1 100 1 100 1 100 1 100 1 100 1 100 1 100 1 100 1 100 1 100 1 100 1 100 1 100 1 100 1 100 1 100 1 100 1 100 1 100 1 100 1 100 1 100 1 100 1 100 1 100 1 100 1 100 1 100 1 100 1 100 1 100 1 100 1 100 1 100 1 100 1 100 1 100 1 100 1 100 1 100 1 100 1 100 1 100 1 100 1 100 1 100 1 100 1 100 1 100 1 100 1 100 1 100 1 100 1 100 1 100 1 100 1 100 1 100 1 100 1 100 1 100 1 100 1 100 1 100 1 100 1 100 1 100 1 100 1 100 1 100 1 100 1 100 1 100 1 100 1 100 1 100 1 100 1 100 1 100 1 100 1 100 1 100 1 100 1 100 1 100 1 100 1 100 1 100 1 100 1 100 1 100 1 100 1 100 1 100 1 100 1 100 1 100 1 100 1 100 1 100 1 100 1 100 1 100 1 100 1 100 1 100 1 100 1 100 1 100 1 100 1 100 1 100 1 100 1 100 1 100 1 100 1 100 1 100 1 100 1 100 1 100 1 100 1		EPA 6010D	al es es		7 200	tati _	EPA (8020B	
			EPA 6020A		7 de 1 de 2007 1		_	EPA 2	200.8, Rev	v. 5.4 (1994)
			EPA 6020B	= F	Potassiu	m, Total	Døw -	EPA 2	200.7, Rev	v. 4.4 (1994)
##	Di Lie		EPA 200.8, Rev.	5.4 (1994)	- 10 Cartering 10		<u> </u>	= - =	8010C	<i>=</i> =:
Iron, Tol	tal		EPA 200.7, Rev.	4.4 (1994)		<i>a s</i> ta		EPA (8010D	
		2017 (100) (100) (100) (100) (100) (100) (100) (100) (100) (100) (100) (100) (100) (100) (100) (100) (100) (100) (100) (100) (100) (100) (100) (100) (100) (100) (100) (100) (100) (100) (100) (100) (100) (100) (100) (100) (100) (100) (100) (100) (100) (100) (100) (100) (100) (100) (100) (100) (100) (100) (100) (100) (100) (100) (100) (100) (100) (100) (100) (100) (100) (100) (100) (100) (100) (100) (100) (100) (100) (100) (100) (100) (100) (100) (100) (100) (100) (100) (100) (100) (100) (100) (100) (100) (100) (100) (100) (100) (100) (100) (100) (100) (100) (100) (100) (100) (100) (100) (100) (100) (100) (100) (100) (100) (100) (100) (100) (100) (100) (100) (100) (100) (100) (100) (100) (100) (100) (100) (100) (100) (100) (100) (100) (100) (100) (100) (100) (100) (100) (100) (100) (100) (100) (100) (100) (100) (100) (100) (100) (100) (100) (100) (100) (100) (100) (100) (100) (100) (100) (100) (100) (100) (100) (100) (100) (100) (100) (100) (100) (100) (100) (100) (100) (100) (100) (100) (100) (100) (100) (100) (100) (100) (100) (100) (100) (100) (100) (100) (100) (100) (100) (100) (100) (100) (100) (100) (100) (100) (100) (100) (100) (100) (100) (100) (100) (100) (100) (100) (100) (100) (100) (100) (100) (100) (100) (100) (100) (100) (100) (100) (100) (100) (100) (100) (100) (100) (100) (100) (100) (100) (100) (100) (100) (100) (100) (100) (100) (100) (100) (100) (100) (100) (100) (100) (100) (100) (100) (100) (100) (100) (100) (100) (100) (100) (100) (100) (100) (100) (100) (100) (100) (100) (100) (100) (100) (100) (100) (100) (100) (100) (100) (100) (100) (100) (100) (100) (100) (100) (100) (100) (100) (100) (100) (100) (100) (100) (100) (100) (100) (100) (100) (100) (100) (100) (100) (100) (100) (100) (100) (100) (100) (100) (100) (100) (100) (100) (100) (100) (100) (100) (100) (100) (100) (100) (100) (100) (100) (100) (100) (100) (100) (100) (100) (100) (100) (100) (100) (100) (100) (100) (100) (100) (100) (100) (100) (100) (100) (100) (100) (100) (100) (100) (100) (100) (100) (100) (100) (100) (100) (100) (EPA 6010C		Silver, To	tal <u> </u>		EPA 2	200.7, Rev	v. 4.4 (1994)
			EPA 6010D	<u></u>		ifi i		EPA (3010C	y y
Lead, To	otal # #####	ij Lj	EPA 200.7, Rev.	4.4 (1994)		t if		EPA 6	010D	
	12		EPA 6010C				. == = <i>Î</i>	EPA (020A	
#			EPA 6010D	* <u></u>				EPA 6	8020B	
fiti			EPA 6020A					EPA 2	200.8, Rev	v. 5.4 (1994)
	### To page 1		EPA 6020B		Sodium,	Total		7.97		. 4 .4 (19 <u>94)</u>
FW.			EPA 200.8, Rev.	5.4 (1994)					010C	
Magnes	sium, Total		EPA 200.7, Rev.	4.4 (1994)				EPA (010D	
F -		i Aqi	EPA 6010C		Metals II					r-
	<u></u>		EPA 6010D	<u>-</u>	Aluminin		An Stee		000 7 5	7.47.41 (1994)

Aluminum, Total

Serial No.: 59448

Manganese, Total

Property of the New York State Department of Health. Certificates are valid only at the address shown, must be conspicuously posted, and are printed on secure paper. Continued accreditation depends on successful ongoing participation in the Program. Consumers are urged to call (518) 485-5570 to verify the laboratory's accreditation status.

EPA 6010C

EPA 200.7, Rev. 4.4 (1994)



EPA 200.7, Rev. 4.4 (1994)

EPA 6010C



Expires 12:01 AM April 01, 2020 Issued April 01, 2019

CERTIFICATE OF APPROVAL FOR LABORATORY SERVICE

Issued in accordance with and pursuant to section 502 Public Health Law of New York State

MR. ROBERT Q. BRADLEY YORK ANALYTICAL LABORATORIES INC 120 RESEARCH DRIVE STRATFORD, CT 06615

ettuyte

NY Lab Id No: 10854

is hereby APPROVED as an Environmental Laboratory in conformance with the National Environmental Laboratory Accreditation Conference Standards (2003) for the category ENVIRONMENTAL ANALYSES NON POTABLE WATER All approved analytes are listed below:

Metals II		Metals II		
Aluminum, Total	EPA 6010D	Mercury, Total	EPA 7470A	ALLEGATION AND AND AND AND AND AND AND AND AND AN
	EPA 6020A		EPA 7473	
	EPA 6020B	Selenium, Total	EPA-2007, F	Rev. 4.4 (1994)
	EPA 200.8, Rev. 5.4 (1994)		EPA 6010C	
Antimony, Total	EPA 200.7, Rev. 4.4 (1994)		EPA 6010D	
	EPA 6010C		EPA 6020A	
	EPA 6010D		EPA 6020B	
	EPA 6020A		EPA 200.8, F	Rev. 5.4 (1994)
	EPA 6020B	Vanadium, Total	EPA 200.7, R	Rev. 4.4 (1994)
	EPA 200.8, Rev. 5.4 (1994)		EPA 6010C	
Arsenic, Total	EPA 200.7, Rev. 4.4 (1994)		EPA 6010D	
	EPA 6010C		EPA 6020A	
	EPA 6010D		EPA 6020B	
	EPA 6020A		EPA 200.8, F	Rev. 5.4 (1994)
	EPA 6020B	Zinc, Total	EPA 200.7, R	Rev. 4.4 (1994)
	EPA 200.8, Rev. 5.4 (1994)		EPA 6010C	
Beryllium, Total	EPA 200.7, Rev. 4.4 (1994)		EPA 6010D	
	EPA 6010C		EPA 6020A	
	EPA 6010D		EPA 6020B	200 (100 (100 (100 (100 (100 (100 (100 (
	EPA 6020A		EPA 200.8, R	Rev. 5.4 (1994)
	EPA 6020B	Metals III.		
	EPA 200.8, Rev. 5.4 (1994)	Gobalt, Total		Rev. 4.4 (1994)
Chromium VI	EPA 7196A	The second secon	EPA 6010C	(1994)

Serial No.: 59448

Mercury, Total

Property of the New York State Department of Health. Certificates are valid only at the address shown, must be conspicuously posted, and are printed on secure paper. Continued accreditation depends on successful ongoing participation in the Program. Consumers are urged to call (518) 485-5570 to verify the laboratory's accreditation status.

SM 3500-Cr B 2011

EPA 245.1, Rev. 3.0 (1994)

EPA 245.2 (Issued 1974, Rev. 1983)



EPA 6010C

EPA 6010D

EPA 6020A



Expires 12:01 AM April 01, 2020 Issued April 01, 2019

CERTIFICATE OF APPROVAL FOR LABORATORY SERVICE

Issued in accordance with and pursuant to section 502 Public Health Law of New York State

MR. ROBERT Q. BRADLEY
YORK ANALYTICAL LABORATORIES INC
120 RESEARCH DRIVE
STRATFORD, CT 06615

NY Lab Id No: 10854

is hereby APPROVED as an Environmental Laboratory in conformance with the National Environmental Laboratory Accreditation Conference Standards (2003) for the category ENVIRONMENTAL ANALYSES NON POTABLE WATER All approved analytes are listed below:

Metals III. The second of the		Miscellaneous	
Cobalt; Total	EPA 6020B	Color	SM 2120B-2011
	EPA 200.8, Rev. 5.4 (1994)	Cyanide, Total	SM 4500-CN E-2011
Molybdenum, Total	EPA 6020A	Oil and Grease Total Recoverable (HEM)_EPA 1664A
	EPA 200.8, Rev. 5.4 (1994)	Organic Carbon, Total	SM 5310C-2011
Thallium, Total	EPA 200.7, Rev. 4.4 (1994)	Phenols	EPA 420.1 (Rev. 1978)
	EPA 6010C	Specific Conductance	EPA 120.1 (Rev. 1982)
	EPA 6010D	Sulfide (as S)	SM 4500-S2- F-2011
	EPA 6020A	Surfactant (MBAS)	SM 5540C-2011
	EPA 6020B	Turbidity	EPA 180.1, Rev. 2.0 (1993)
	EPA 200.8, Rev. 5.4 (1994)	Nitroaromatics and Isophorone	
Tin, Total	EPA 6020A	2,4-Dinitrotoluene	EPA 625.1
	EPA 20078, Rev. 5.4 (1994)		EPA 8270D
Titanium, Total	EPA 6020A	2,6-Dinitrotoluene	EPA 625.1
	EPA 200.8, Rev. 5.4 (1994)		EPA 8270D
Mineral - A		Isophorone	EPA 625.1
Alkalinity	SM 2320B-2011		EPA-8270D
Calcium Hardness	EPA 200.7, Rev. 4.4 (1994)	Nitrobenzene	EPA 625.1
_Chloride	EPA 300.0, Rev. 2.1 (1993)		EPA 8270D
Fluoride, Total	EPA 300.0, Rev. 2.1 (1993)	Nitrosoamines	
Hardness, Total	EPA 200.7, Rev. 4.4 (1994)	N-Nitrosodimethylamine	EPA 625.1
Sulfate (as SO4)	EPA 300.0, Rev. 2.1 (1993)		EPA 8270D
Miscellaneous 1 4 1 1 1	i de la	N-Nitrosodi-n-propylamine	EPA 625.1
Boron, Total	EPA 6020A		EPA 8270D
	EPA 200.8, Rev. 5.4 (1994)	N-Nitrosodiphenylamine	EPA 625.1
Bromide 4 / / Language	EPA 300.0, Rev. 2.1 (1993)		EPA 8270D

Serial No.: 59448





Expires 12:01 AM April 01, 2020 Issued April 01, 2019

CERTIFICATE OF APPROVAL FOR LABORATORY SERVICE

Issued in accordance with and pursuant to section 502 Public Health Law of New York State

MR. ROBERT Q. BRADLEY YORK ANALYTICAL LABORATORIES INC 120 RESEARCH DRIVE STRATFORD, CT 06615

NY Lab Id No: 10854

is hereby APPROVED as an Environmental Laboratory in conformance with the National Environmental Laboratory Accreditation Conference Standards (2003) for the category ENVIRONMENTAL ANALYSES NON POTABLE WATER All approved analytes are listed below:

=Nutrient = = = = = = = = = = = = = = = = =		Phthalate Esters	
Ammonia (as N)	SM 4500-NH3 D-2011 or E-2011	Di-n-butyl phthalate	EPA 625.1
Kjeldahl Nitrogen, Total	SM 4500-N Org D-2011		EPA 8270D
	SM 4500-NH3 D-2011 or E-2011	Di-n-octyl phthalate	EPA 625.1
Nitrate (as N)	EPA 300.0, Rev. 2.1 (1993)		EPA 8270D
Nitrate-Nitrite (as N)	EPA 300.0, Rev. 2.1 (1993)	Polychlorinated Biphenyls	
Nitrite (as N)	EPA 300.0, Rev. 2.1 (1993)	Aroclor 1016 (PCB-1016)	EPA 8082A
Orthophosphate (as P)	EPA 300.0, Rev. 2.1 (1993)	· · · · · · · · · · · · · · · · · · ·	EPA 608.3
	SM 4500-P E-2011	Aroclor 1221 (PCB-1221)	EPA 8082A
Phosphorus, Total	SM 4500-P E-2011		EPA 608.3
Organophosphate Pesticides		Aroclor_1232 (PCB=1232)	EPA 8082A
Atrazine	EPA 8270D		EPA 608.3
Parathion ethyl	EPA 8270D	Aroclor 1242 (PCB 1242)	EPA 8082A
			EPA 608.3
Petroleum Hydrocarbons		Aroclor 1248 (PCB-1248)	EPA 8082A
Diesel Range Organics	EPA 8015D		EPA 608.3
Gasoline Range Organics	EPA 8015D	Aroclor 1254 (PCB-1254)	EPA 8082A
Phthalate Esters			EPA 608.3
Benzyl butyl phthalate	EPA 625.1	Aroclor 1260 (PCB-1260)	EPA 8082A
	EPA 8270D		EPA 608.3
Bis(2-ethylhexyl) phthalate	EPA 625.1	Aroclor 1262 (PCB-1262)	EPA 8082A
	EPA 8270D	Aroclor 1268 (PCB-1268)	EPA 8082A
Diethyl phthalate	EPA 625.1		
	EPA 8270D	Polynuclear Aromatics	
Dimethyl phthalate	EPA 625.1	Acenaphthene A A A A A A A A A A A A A A A A A A	EPA 625.1
	EPA 8270D		EPA 8270D
		Acenaphthylene	EPA 625.1

Serial No:: 59448





Expires 12:01 AM April 01, 2020 Issued April 01, 2019

CERTIFICATE OF APPROVAL FOR LABORATORY SERVICE

Issued in accordance with and pursuant to section 502 Public Health Law of New York State

MR. ROBERT Q. BRADLEY
YORK ANALYTICAL LABORATORIES INC
120 RESEARCH DRIVE
STRATFORD, CT 06615

NY Lab Id No: 10854

is hereby APPROVED as an Environmental Laboratory in conformance with the National Environmental Laboratory Accreditation Conference Standards (2003) for the category ENVIRONMENTAL ANALYSES NON POTABLE WATER All approved analytes are listed below:

#I	Polynuclear Aromatics	5 <u>1. – 47 - 1. 1. 7</u> 2 – 47 - 42 v. – 44 - 44 - 44 - 44 - 44 - 44 - 44 - 4	Polynuclear Aromatics	
_	Acenaphthylene	EPA 8270D	Phenanthrene	EPA 8270D
	Anthracene	EPA 625.1	Pyrene	EPA 625.1
		EPA 8270D		EPA 8270D
	Benzo(a)anthracene	EPA 625.1	Priority Pollutant Phenols	
		EPA 8270D		
=	Benzo(a)pyrene	EPA 625.1	2,3,4,6 Tetrachlorophenol	EPA 8270D
Ī		EPA 8270D	2,4,5-Trichlorophenol	EPA 625.1
	Benzo(b)fluoranthene	EPA 625.1		EPA 8270D
		EPA 8270D	2,4,6-Trichlorophenol	EPA 625.1
a d	Benzo(g,h,i)perylene	EPA 6251		EPA 8270D
		EPA 8270D	2,4-Dichlorophenol	EPA 625.1
	Benzo(k)fluoranthene	EPA 625 1		EPA 8270D
ź		EPA-8270D	2.4-Dimethylphenol	EPA 625.1
	Chrysene 2 2 2 2 2 2 2 2 2 2 2 2 2 2 2 2 2 2	EPA 625.1		EPA 8270D
-		EPA 8270D	2,4-Dinitrophenol	EPA 625.1
Ē	Dibenzo(a,h)anthracene	EPA 625.1		EPA 8270D
		EPA 8270D	2-Chlorophenol	EPA 625.1
	Fluoranthene Fluoranthene	EPA-625.1		EPA 8270D
<u></u>		EPA 8270D	2-Methyl-4,6-dinitrophenol	EPA 625.1
₩.				EPA 8270D
#	Fluorene	EPA 625.1 EPA 8270D	2-Methylphenol	EPA 625.1
		= = = = = = = = = = = = = = = = = = =		EPA 8270D
	Indeno(1,2,3-cd)pyrene	EPA 625.1	2-Nitrophenol	EPA 625.1
		EPA 8270D		EPA 8270D
	Naphthalene	EPA 625.1	4-Chloro-3-methylphenol	EPA 625.1
		EPA 8270D		EPA 8270D
	Phenanthrene 4	EPA 625.1		<i></i>

Serial No.: 59448





Expires 12:01 AM April 01, 2020 Issued April 01, 2019

NY Lab Id No: 10854

CERTIFICATE OF APPROVAL FOR LABORATORY SERVICE

Issued in accordance with and pursuant to section 502 Public Health Law of New York State

MR. ROBERT Q. BRADLEY YORK ANALYTICAL LABORATORIES INC 120 RESEARCH DRIVE STRATFORD, CT 06615

is hereby APPROVED as an Environmental Laboratory in conformance with the National Environmental Laboratory Accreditation Conference Standards (2003) for the category ENVIRONMENTAL ANALYSES NON POTABLE WATER All approved analytes are listed below:

	Priority Pollutant Phenols		Semi-Volatile Organics	
. 10/10:	4-Methylphenol	EPA 625.1	Caprolactam	EPA 8270D
		EPA8270D	Dibenzofuran	EPA 8270D
	4-Nitrophenol	EPA 625.1	Volatile Aromatics	
		EPA 8270D	1,2,4-Trichlorobenzene, Volatile	EPA 8260C
	Cresols, Total	EPA 8270D	1,2,4-Trimethylbenzene	EPA 8260C
=	Pentachlorophenol	EPA 625.1	1,2-Dichlorobenzene	EPA 8260C
Ŧ		EPA 8270D		EPA 624.1
	Phenol	EPA 625.1	1,3,5-Trimethylbenzene	EPA 8260C
		EPA 8270D	1,3-Dichlorobenzene	EPA 8260C
ĺ	Residue			EPA 624.1
PF "	Settleable Solids	SM 2540 F-2011	1,4-Dichlorobenzene	EPA 8260C
-	Solids, Total	SM 2540 B-2011		EPA 624.1_
	Solids, Total Dissolved	SM 2540 C-2011	2-Chlorotoluene	EPA 8260G
Ŧ	Solids, Total Suspended	SM 2540 D-2011	4-Chlorotoluene	EPA 8260C
•	Semi-Volatile Organics		Benzene	EPA 8260C
7	1.15Biphenyl	EPA 8270D		EPA 624.1
	1,2-Dichlorobenzene, Semi-volatile	EPA 8270D	Bromobenzene	EPA 8260C
f	1,3-Dichlorobenzene, Semi-volatile	EPA 8270D	Chlorobenzene	EPA 8260C
	1,4-Dichlorobenzene, Semi-volatile	EPA 8270D		EPA 624.1
#	2-Methylnaphthalene	EPÁ 8270D # # # # # # # # # # # # # # # # # # #	Ethyl benzene	EPA 8260C
ě	Acetophenone	EPA 8270D		EPA 624.1
₹	alpha-Terpine	EPA 625.1	Isopropylbenzene	EPA 8260C EPA 8260C
	Benzaldehyde	EPA 8270D	m/p-Xylenes	EPA 624.1
	Benzoic Acid	EPA 8270D	Naphthalene, Volatile	EPA 8260C
	Benzyl alcohol	EPA 8270D	Trapricialene, volatile	L-702006

Serial No.: 59448





Expires 12:01 AM April 01, 2020 Issued April 01, 2019

CERTIFICATE OF APPROVAL FOR LABORATORY SERVICE

Issued in accordance with and pursuant to section 502 Public Health Law of New York State

MR. ROBERT Q. BRADLEY YORK ANALYTICAL LABORATORIES INC 120 RESEARCH DRIVE STRATFORD, CT 06615

NY Lab Id No: 10854

is hereby APPROVED as an Environmental Laboratory in conformance with the National Environmental Laboratory Accreditation Conference Standards (2003) for the category ENVIRONMENTAL ANALYSES NON POTABLE WATER All approved analytes are listed below:

₩\	/olatile Aromatics 🚅 🚐 🔠		Volatile Halocarbons	
	n-Butylbenzene	EPA 8260C	1,1-Dichloroethene	EPA 624.1
	n-Propylbenzene	EPA 8260C	1,1-Dichloropropene	EPA 8260C
-	o-Xylene	EPA 8260C	1,2,3-Trichloropropane	EPA 8260C
		EPA 624.1	1,2-Dibromo-3-chloropropane	EPA 8260C
	p-Isopropyltoluene (P-Cymene)	EPA 8260C	1,2-Dibromoethane	EPA 8260C
.#	sec-Butylbenzene	EPA 8260C	1,2-Dichloroethane	EPA 8260C
	Styrene	EPA 8260C		EPA 624.1
1		EPA 624.1	1,2-Dichloropropane	EPA 8260C
	tert-Butylbenzene	EPA 8260C		EPA 624.1
	Toluene Toluene	EPA 8260C	1,3-Dichloropropane	EPA 8260C
71		EPA 624.1	2,2-Dichloropropane	EPA 8260C
	Total Xylenes	EPA 8260C	2-Chloroethylvinyl ether	EPA 8260C
		EPA 624.1		EPA 624.1
<u> </u>	olatile Halocarbons		Bromochloromethane	EPA 8260C_
	11,1,2-Tetrachloroethane	EPA 8260C	Bromodichloromethane	EPA 8260C
	1,1,1-Trichloroethane	EPA 8260C		EPA 624.1
linear and		EPA 624.1	Bromoform	EPA 8260C
	1,1,2,2-Tetrachloroethane	EPA 8260C		EPA 624.1
		EPA 624.1	Bromomethane	EPA 8260C
	1,2-Trichloro-1,2,2-Trifluoroethane	EPA 8260C		EPA 624.1
±-	1,1,2-Trichloroethane	EPA 8260C	Carbon tetrachloride	EPA 8260C
		EPA 624.1		EPA 624.1
	1,1-Dichloroethane	EPA 8260C	Chloroethane _	EPA 8260C
		EPA 624 1		EPA 624.1
	1,1-Dichloroethene	EPA 8260C	Chloroform	EPA 8260C
_ :				EPA 624.1

Serial No: 59448





Expires 12:01 AM April 01, 2020 Issued April 01, 2019

CERTIFICATE OF APPROVAL FOR LABORATORY SERVICE

Issued in accordance with and pursuant to section 502 Public Health Law of New York State

MR. ROBERT Q. BRADLEY
YORK ANALYTICAL LABORATORIES INC
120 RESEARCH DRIVE
STRATFORD, CT 06615

NY Lab Id No: 10854

is hereby APPROVED as an Environmental Laboratory in conformance with the National Environmental Laboratory Accreditation Conference Standards (2003) for the category ENVIRONMENTAL ANALYSES NON POTABLE WATER All approved analytes are listed below:

Volatile Halocarbons		Volatile Halocarbons	
Chloromethane	EPA 8260C	Vinyl chloride	EPA 624.1
	EPA 624.1	Volatiles Organics	
cis-1,2-Dichloroethene	EPA 8260C	1,4-Dioxane	EPA 8260C
1 1 1 1 1 1 1 1 1 1 1 1 1 1 1 1 1 1 1	EPA 624.1	: in 1	EPÄ 8270D SIM
cis-1,3-Dichloropropene	EPA 8260C	2-Butanone (Methylethyl ketone)	EPA 8260C
	EPA 624.1	2-Hexanone	EPA 8260C
Dibromochloromethane	EPA 8260C	4-Methyl-2-Pentanone	EPA 8260C
	EPA 624.1 EPA 8260C	Acetone	EPA 8260C
Dibromomethane Dichlorodifluoromethane	EPA 8260C	Carbon Disulfide	EPA 8260C
	EPA 624.1	Cyclohexane	EPA 8260C (
Hexachlorobutadiene, Volatile	EPA 8260C	Methyl acetate	EPA 8260C
Methylene chloride	EPA 8260C	Methyl cyclohexane	EPA 8260C
	EPA 624.1	Vinÿl acetate	EPA 8260C
Tetrachloroethene	EPA 8260C	Sample Preparation Methods	
	EPA 624.1		SM 4500-P B(5)-2011
trans-1,2-Dichloroethene	EPA 8260G		EPA 5030C
	EPA 624.1		SM 4500-CN B-2011 and C-201
trans-1,3-Dichloropropene	EPA 8260C		EPA3015A
	EPA 624.1		EPA 3010A
trans-1,4 Dichloro-2-butene	EPA 8260C		EPA3005A
Trichloroethene	EPA 8260C		EPA 3510C
	EPA 624.1		SM 4500-N Org B-2011 or C-20
Trichlorofluoromethane	EPA 8260C	- l <i>ithti Thi</i> rel	

Serial No.: 59448

Vinyl chloride

Property of the New York State Department of Health. Certificates are valid only at the address shown, must be conspicuously posted, and are printed on secure paper. Continued accreditation depends on successful ongoing participation in the Program. Consumers are urged to call (518) 485-5570 to verify the laboratory's accreditation status.

EPA 624.1

EPA 8260C





Expires 12:01 AM April 01, 2020 Issued April 01, 2019

CERTIFICATE OF APPROVAL FOR LABORATORY SERVICE

Issued in accordance with and pursuant to section 502 Public Health Law of New York State

MR. ROBERT Q. BRADLEY YORK ANALYTICAL LABORATORIES INC 120 RESEARCH DRIVE STRATFORD, CT 06615

NY Lab Id No: 10854

is hereby APPROVED as an Environmental Laboratory in conformance with the National Environmental Laboratory Accreditation Conference Standards (2003) for the category ENVIRONMENTAL ANALYSES SOLID AND HAZARDOUS WASTE

All approved analytes are listed below:

Acrylates		Chlorinated Hydrocarbon Pesticides	
Acrolein (Propenal)	EPA 8260C	4.4DDT	EPA 8081B
Acrylonitrile	EPA8260C	Aldrin	EPA 8081B
Methyl methacrylate	EPA 8260C	alpha BHC	EPA 8081B
Amines		alpha-Chlordane	EPA 8081B
1,2-Diphenylhydrazine	EPA 8270D	Atrazine	EPA.8270D
2-Nitroaniline	EPA 8270D	beta-BHC	EPA 8081B
3-Nitroaniline	EPA 8270D	Chlordane Total	EPA 8081B
4-Chloroaniline	EPA 8270D	delta-BHC 출발론	EPA 8081B
4-Nitroaniline	EPA8270D	Dieldrin	EPA 8081B
Aniline	EPA 8270D	Endosulfan I	EPA 8081B
	EPA 8270D	Endosultan II	EPA 8081B
Carbazole		Endosulfan sulfate	EPA 8081B
Diphenylamine	EPA 8270D		EPA 8081B
Benzidines		Endrin aldehyde	EPA 8081B
3,3'-Dichlorobenzidine	EPA 8270D	Endrin Ketone	EPA 8081B
Benzidine	EPA 8270D = = =	gamma-Chlordane	EPA 8081B
Characteristic Testing		Heptachlor	EPA 8081B
		Heptachlor epoxide	EPA 8081B
Corrosivity	EPA 9045D =	Lindane	EPA 8081B
Free Elquids	EPA 9095B	Methoxychlor	EPA 8081B
Ignitability	EPA 1010A		EPA 8081B
Synthetic Precipitation Leaching Proc.	EPA 1312		EPA 8081B
TCLP <u>L</u> ETT <u>L</u> E		Toxaphene Toxaphene	THE YOUND
Chlorinated Hydrocarbon Pesticides		Chlorinated Hydrocarbons	

Chlorinated Hydrocarbon Pesticides

Serial No: 59449





Expires 12:01 AM April 01, 2020 Issued April 01, 2019

CERTIFICATE OF APPROVAL FOR LABORATORY SERVICE

Issued in accordance with and pursuant to section 502 Public Health Law of New York State

MR. ROBERT Q. BRADLEY
YORK ANALYTICAL LABORATORIES INC
120 RESEARCH DRIVE
STRATFORD, CT 06615

NY Lab Id No: 10854

is hereby APPROVED as an Environmental Laboratory in conformance with the National Environmental Laboratory Accreditation Conference Standards (2003) for the category ENVIRONMENTAL ANALYSES SOLID AND HAZARDOUS WASTE

All approved analytes are listed below:

Chlorinated Hydrocarbons		Metals 1	
1,2,4-Trichlorobenzene	EPA 8270D	Cadmium, Total	EP <u>A 6</u> 020A
2-Chloronaphthalene	EPA 8270D		EPA 6020B
Hexachlorobenzene	EPA-8270D	Calcium, Total	EPA 6010C
Hexachlorobutadiene	EPA 8270D		EPA 6010D
Hexachlorocyclopentadiene	EPA 8270D	Chromium, Total	EPA 6010C
Hexachloroethane	EPA 8270D		EPA 6010D
Chlorophenoxy Acid Pesticides	± 6.00 mm = 1.00		EPA 6020A
2,4,5-T	EPA 8151A		EPA 6020B
2,4,5-TP (Silvex)	EPA 8151A	Copper, Total	EPA 6010C
	EPA 8151A		EPA 6010D
Dicamba	EPA 8151A		EPA 6020A
Haloethers			EPA 6020B EPA 6010C
2,2'-Oxybis(1-chloropropane)	EPA 8270D	lron-Total	EPA 6010D
4Bromophenylphenyl ether	EPA 8270D	Lead, Total	EPA 6010C
4-Chlorophenylphenyl ether	EPA 8270D		EPA 6010D
Bis(2-chloroethoxy)methane	EPA 8270D		EPA 6020A
Bis(2-chloroethyl)ether	EPA 8270D		EPA 6020B
Metals II		Magnesium, Total	EPA 6010C
Barium, Total	EPA 6010C		EPA 6010D
	EPA 6010D	Manganese, Total	EPA 6010G
	EPA 6020A		EPA 6010D
	EPA 6020B		EPA 6020A
Cadmium Total	EPA 6010C		EPA.6020B
	EPA 6010D	Nickel, Total	EPA 6010C
			EPA 6010D

Serial No : 59449





Expires 12:01 AM April 01, 2020 Issued April 01, 2019

CERTIFICATE OF APPROVAL FOR LABORATORY SERVICE

Issued in accordance with and pursuant to section 502 Public Health Law of New York State

MR. ROBERT Q. BRADLEY YORK ANALYTICAL LABORATORIES INC 120 RESEARCH DRIVE STRATFORD, CT 06615

NY Lab Id No: 10854

is hereby APPROVED as an Environmental Laboratory in conformance with the National Environmental Laboratory Accreditation Conference Standards (2003) for the category ENVIRONMENTAL ANALYSES SOLID AND HAZARDOUS WASTE

All approved analytes are listed below:

Metals I		Metals II	
Nickel, Total	EPA 6020A	Chromium VI	EPA 7196A
	EPA 6020B	Mercury, Total	EPA.7471B
Potassium, Total	EPA 6010C		EPA 7473
	EPA 6010D	Selenium, Total	EPA 6010C
Silver, Total	EPA 6010C		EPA 6010D
	EPA 6010D		EPA 6020A
Sodium, Total	EPA 6010C		EPA 6020B
	EPA 6010D	Vanadium, Total	EPA 6010C
Metals II			EPA 6010D
Aluminum, Total	EPA 6010C		EPA 6020A
	EPA 6010D		EPA 6020B
	EPA 6020A	Zinc, Total	EPA 6010C
	EPA 6020B		EPA 6010D
Antimony, Total	EPA 6010C		EPA 6020A
	EPA 6010D		EPA 6020B
	EPA 6020A	MetalsIII	
	EPA 6020B	Cobalt, Total	EPA 6010C
Arsenic, Total	EPA 6010C		
	EPA 6010D		EPA 6020A
	EPA 6020A		EPA 6020B
	EPA 6020B	Molybdenum, Total	EPA 6010D
Beryllium, Total	EPA 6010C		EPA 6020A
	EPA 6010D	Thallium, Total	EPA 6010C
	EPA 6020A		EPA 6010D
	EPA 6020B		EPA 6020A
		A	

Serial No.: 59449





Expires 12:01 AM April 01, 2020 Issued April 01, 2019

CERTIFICATE OF APPROVAL FOR LABORATORY SERVICE

Issued in accordance with and pursuant to section 502 Public Health Law of New York State

MR. ROBERT Q. BRADLEY YORK ANALYTICAL LABORATORIES INC 120 RESEARCH DRIVE STRATFORD, CT 06615

NY Lab Id No: 10854

is hereby APPROVED as an Environmental Laboratory in conformance with the National Environmental Laboratory Accreditation Conference Standards (2003) for the category ENVIRONMENTAL ANALYSES SOLID AND HAZARDOUS WASTE
All approved analytes are listed below:

	Petroleum Hydrocarbons	
Thallium, Total EPA 6020B	Diesel Range Organics	EPA 8015D
Tin_Total EPA 6020A	Gasoline Range Organics	EPA 8015D
EPA-6020B # 3 1 1	Phthalate Esters	
Titanium, otal EPA 6020A	Benzyl butyl phthalate	EPA 8270D
Miscellaneous = #	Bis(2-ethylhexyl) phthalate	EPA 8270D
Boron Total EPA 6020A	Diethyl phthalate	EPA 8270D
EPA 6020B	Dimethyl phthalate	EPA 8270D
Cyanide, Total EPA 9014	Di-n-butyl phthalate	EPA 8270D
Extractable Organic Halides EPA9023	Di-n_octyl phthalate	EPA 8270D
Lead in Paint EPA 6010C	Polychlorinated Biphenyls	
	Aroclor 1016 (PCB-1016)	EPA 8082A
Nitroaromatics and Isophorone	Aroclor 1016 (PCB-1016) in Oil	EPA 8082A
2,4-Dinitrotoluene	Aroclor 1221 (PCB-1221)	EPA 8082A
2,6-Dinitrotoluene EPA-8270D	Aroclor 1221 (PCB-1221) in Oil	EPA 8082A
Sophorone The Late of EPA 8270D	Aroclor 1232 (PCB-1232)	EPA 8082A
Nitropenzene EPA 8270D	Aroclor 1232 (PCB-1232) in Oil	EPA 8082A
Pyridine EPA 8270D	Aroclor 1242 (PCB-1242)	EPA 8082A
Nitrosoamines Table 1 Table 1	Aroclor 1242 (PCB-1242) in Oil	EPA 8082A
NNitrosodimethylamine EPA 8270D	Aroclor 1248 (PCB=1248)	EPA 8082A
N-Nitrosodi-n-propylamine EPA 8270D	Aroclor 1248 (PCB-1248) in Oil	EPA 8082A
N-Nitrosodiphenylamine EPA 8270D	Aroclor 1254 (PCB-1254)	EPA 8082A
	Aroclor 1254 (PCB-1254) in Oil	EPA 8082A
Organophosphate Pesticides	Aroclor 1260 (PCB-1260)	EPA 8082A
Parathion ethyl EPA 8270D	Aroclor 1260 (PCB-1260) in Oil	EPA 8082A
	Aroclor 1262 (PCB-1262)	EPA 8082A
는 글 불이 <u>속. 본</u> 경 : - 귀약면도로 <i>도 등 등</i> 이 :	<i>" </i>	

Serial No.: 59449





Expires 12:01 AM April 01, 2020 Issued April 01, 2019

CERTIFICATE OF APPROVAL FOR LABORATORY SERVICE

Issued in accordance with and pursuant to section 502 Public Health Law of New York State

MR. ROBERT Q. BRADLEY
YORK ANALYTICAL LABORATORIES INC
120 RESEARCH DRIVE
STRATFORD, CT 06615

NY Lab Id No: 10854

is hereby APPROVED as an Environmental Laboratory in conformance with the National Environmental Laboratory Accreditation Conference Standards (2003) for the category ENVIRONMENTAL ANALYSES SOLID AND HAZARDOUS WASTE

All approved analytes are listed below:

	Polychlorinated Biphenyls		Priority Pollutant Phenols	
	Aroclor 1262 (PGB-1262) in Oil	EPA 8082A	2.4-Dimethylphenol	EPA 8270D
	Aroclor 1268 (PCB-1268)	EPA 8082A	2,4-Dinitrophenol	EPA 8270D
Ē	Aroclor 1268 (PCB-1268) in Oil	EPA 8082A	2-Chlorophenol	EPA 8270D
ı	Polynuclear Aromatic Hydrocarbons		2-Methyl-4,6-dinitrophenol	EPA 8270D
	Acenaphthene	EPA 8270D	2-Methylphenol	EPA 8270D
. <i>#</i>		EPA 8270D	2-Nitrophenol	EPA 8270D
TI.	Acenaphthylene		4-Chloro-3-methylphenol	EPA 8270D
7	Anthracene	EPA 8270D	4-Methylphenol	EPA 8270D
	Benzo(a)anthracene	EPA 8270D	4-Nitrophenol	EPA 8270D
	Benzo(a)pyrene	EPA 8270D	Pentachlorophenol	EPA 8270D
1	Benzo(b)fluoranthene	EPA 8270D		
=	Benzo(g,h,i)perylene	EPA 8270D	Phenol 1 4 1 2 1 1 2 1 1 2 1 1 2 1 1 2 1 1 2 1 1 2 1 1 2 1 1 2 1 1 2 1 1 2 1 1 2 1 1 2 1 1 2 1 1 2 1 1 2 1 1 2	EPA 8270D
1	Benzo(k)fluoranthene	EPA 8270D	Semi-Volatile Organics	/i Cita i
_	Chrysene	EPA 8270D	1,1'-Biphenyl	EPA 8270D
¥	Dibenzo(a,h)anthracene	EPA 8270D	1,2-Dichlorobenzene, Semi-volatile	EPA 8270D
Ē	Fluoranthene	EPA 8270D	1,3-Dichlorobenzene, Semi-volatile	EPA 8270D
F	_Fluorene	EPA 8270D	1,4-Dichlorobenzene, Semi-volatile	EPA 8270D
	Indeno(1,2,3-cd)pyrene	EPA 8270D	2-Methylnaphthalene	EPA 8270D
477	Naphthalene	EPA 8270D	Acetophenone	EPA 8270D
	Phenanthrene	EPA 8270D	Benzaldehyde	EPA 8270D
	Pyrene	EPA 8270D	Benzoic Acid	EPA 8270D
			Benzylalcohol	EPA 8270D
∰ F	riority Pollutant Phenols		Caprolactam	EPA 8270D
	2,3,4,6 Tetrachlorophenol	EPA 8270D	Dibenzofuran _	EPA 8270D
	2,4,5-Trichlorophenol	EPA 8270D		
	2,4,6-Trichlorophenol	EPA 8270D	/olatile Aromatics	
	2,4-Dichlorophenol	EPA 8270D	1,2,4-Trichlorobenzene, Volatile	EPA 8260C
200				==

Serial No.: 59449





Expires 12:01 AM April 01, 2020 Issued April 01, 2019

CERTIFICATE OF APPROVAL FOR LABORATORY SERVICE

Issued in accordance with and pursuant to section 502 Public Health Law of New York State

MR. ROBERT Q. BRADLEY YORK ANALYTICAL LABORATORIES INC 120 RESEARCH DRIVE STRATFORD, CT 06615

NY Lab Id No: 10854

is hereby APPROVED as an Environmental Laboratory in conformance with the National Environmental Laboratory Accreditation Conference Standards (2003) for the category ENVIRONMENTAL ANALYSES SOLID AND HAZARDOUS WASTE

All approved analytes are listed below:

Volatile Aromatics		Volatile Halocarbons	
1,2,4-Trimethylbenzene	EPA 8260C	1,1,1-Trichloroethane	EPA 8260C
1,2-Dichlorobenzene	EPA 8260C	1,1,2,2-Tetrachloroethane	EPA 8260C
1,3,5-Trimethylbenzene	EPA 8260C	1,1,2-Trichloro-1,2,2-Trifluoroethane	EPA 8260C
1,3-Dichlorobenzene	EPA 8260C	1,1,2-Trichloroethane	EPA 8260C
1,4-Dichlorobenzene	EPA 8260C	1,1-Dichloroethane	EPA 8260C
2-Chlorotoluene	EPA 8260C	1,1-Dichloroethene	EPA 8260C
4-Chlorotoluene	EPA 8260C	1,1-Dichloropropene	EPA 8260C
Benzene E E	EPA 8260C	1,2,3-Trichloropropane	EPA 8260C
Bromobenzene	EPA 8260C	1,2-Dibromo-3-chloropropane	EPA 8260C
Chlorobenzene	EPA 8260C	1,2-Dibromoethane	EPA 8260C
Ethyl benzene	EPA 8260C	1,2 Dichloroethane	EPA 8260C
Isopropylbenzene	EPA 8260C	1,2-Dichloropropane	EPA 8260C
m/p-Xylenes	EPA 8260C	1,3 Dichloropropane	EPA 8260C
Naphthalene, Volatile	EPA 8260C	2,2-Dichloropropane	EPA 8260C
n-Butylbenzene	EPA 8260C	2-Chiloroethylvinyl ether	EPA 8260C
n-Propylbenzene	EPA 8260C	Bromochloromethane	EPA 8260C
o-Xylene	EPA 8260C	Bromodichloromethane	EPA 8260C
p-Isopropyltoluene (P-Cymene)	EPA 8260C	Bromoform	EPA 8260C
sec-Butylbenzene	EPA 8260C	Bromomethane	EPA 8260C
Styrene	EPA 8260C	Carbon tetrachloride	EPA 8260C
tert-Butylbenzene	EPA 8260C	Chloroethane	EPA 8260C
Toluene	EPA 8260C	Chloroform	EPA 8260C
Total Xylenes	EPA 8260C	Chloromethane	EPA 8260C
Volatile Halocarbons		cis-1,2-Dichloroethene	EPA 8260C
1,1,1,2-Tetrachloroethane	EPA 8260C	cis-1,3-Dichloropropene	EPA 8260C
		Dibromochloromethane	EPA 8260C

Serial No.: 59449





Expires 12:01 AM April 01, 2020 Issued April 01, 2019

CERTIFICATE OF APPROVAL FOR LABORATORY SERVICE

Issued in accordance with and pursuant to section 502 Public Health Law of New York State

MR. ROBERT Q. BRADLEY
YORK ANALYTICAL LABORATORIES INC
120 RESEARCH DRIVE
STRATFORD, CT 06615

NY Lab Id No: 10854

is hereby APPROVED as an Environmental Laboratory in conformance with the National Environmental Laboratory Accreditation Conference Standards (2003) for the category ENVIRONMENTAL ANALYSES SOLID AND HAZARDOUS WASTE

All approved analytes are listed below:

Volatile Halocarbons Sample Preparation Methods

Dibromomethane	EPA 8260C	EPA 5035A-H
Dichlorodifluoromethane	EPA 8260C	EPA 3580A
Hexachlorobutadiene, Volatile	EPA 8260C	_EPA 3010A
Methylene chloride	EPA 8260C	 EPA 3050B
Tetrachloroethene	EPA 8260C	EPA 3550C
trans-1,2-Dichloroethene	EPA 8260C	EPA 3546
trans-1,3-Dichloropropene	EPA 8260C	EPA 3545A
Trichloroethene	EPA 8260C	EPA 3060A
Trichlorofluoromethane	EPA 8260C	EPA 9010C
_Vinyl chloride	EPA 8260C	green Telle I = I =

Volatile Organics

EPA 8260C
EPA-8260C
EPA 8260C

Sample Preparation Methods

EPA 5035A-L

Serial No.: 59449





Expires 12:01 AM April 01, 2020 Issued April 01, 2019

CERTIFICATE OF APPROVAL FOR LABORATORY SERVICE

Issued in accordance with and pursuant to section 502 Public Health Law of New York State

MS. MICHELLE FREEMAN YORK ANALYTICAL LABORATORIES, INC. (II) 132-02 89TH AVENUE SUITE 217 RICHMOND HILL, NY 11418

NY Lab Id No: 12058

is hereby APPROVED as an Environmental Laboratory in conformance with the National Environmental Laboratory Accreditation Conference Standards (2003) for the category ENVIRONMENTAL ANALYSES POTABLE WATER All approved analytes are listed below:

Perfluorinated Alkyl Acids

Perfluorooctanesulfonic acid (PFOS) EPA 537
Perfluorooctanoic acid (PFOA) EPA 537

Serial No.: 60019





Expires 12:01 AM April 01, 2020 Issued April 01, 2019

CERTIFICATE OF APPROVAL FOR LABORATORY SERVICE

Issued in accordance with and pursuant to section 502 Public Health Law of New York State

MS. MICHELLE FREEMAN YORK ANALYTICAL LABORATORIES, INC. (II) 132-02 89TH AVENUE SUITE 217 RICHMOND HILL, NY 11418

NY Lab Id No: 12058

is hereby APPROVED as an Environmental Laboratory in conformance with the National Environmental Laboratory Accreditation Conference Standards (2003) for the category ENVIRONMENTAL ANALYSES NON POTABLE WATER All approved analytes are listed below:

	Acrylates		Volatile Aromatics	
	Acrolein (Propenal)	EPA 8260C	Chlorobenzene	EPA 8260C
	Acrylonitrile	EPA 8260C	Ethyl benzene	EPA 8260C
	Methyl methacrylate	EPA 8260C	_lsopropylbenzene	EPA 8260C
	Chlorinated Hydrocarbons	MAN TO 100 TO 100 DECEMBER 100	m/p-Xylenes	EPA 8260C
	1,2,3-Trichlorobenzene	EPA 8260C	Naphthalene, Volatile	EPA 8260C
#			n-Butylbenzene	EPA 8260C
	Fuel Oxygenates		n-Propylbenzene	EPA 8260C
	Di-isopropyl ether	EPA 8260C	o-Xylene	EPA 8260C
	Ethanol	EPA 8260C	p-Isopropyltoluene (P-Cymene)	EPA 8260C
i d	Methyl tert-butyl ether	EPA 8260C	sec-Butylbenzene	EPA 8260C
	tert-amyl alcohol	EPA 8260C	Styrene	EPA 8260C
	tert-amyl methyl ether (TAME)	EPA 8260C	tert-Butylbenzene	EPA 8260C
É	tert-butyl alcohol	EPA 8260C	Toluene	EPA 8260C
1	tert-butyl ethyl ether (ETBE)	EPA 8260C	Total Xylenes	EPA 8260C
_1	Volatile Aromatics		Volatile Halocarbons	
	1,2,4-Trichlorobenzene, Volatile	EPA 8260C	1,1,1,2 Tetrachloroethane	EPA-8260C
	2,4-Trimethylbenzene	EPA 8260C	1,1,1-Trichloroethane	EPA 8260C
	1,2-Dichlorobenzene	EPA 8260C	1-1,2,2-Tetrachloroethane	EPA 8260C
f	1,3,5-Trimethylbenzene	EPA 8260C	1,1,2-Trichloro-1,2,2-Trifluoroethane	EPA 8260C
	1,3-Dichlorobenzene	EPA 8260C	1,1,2-Trichloroethane	EPA 8260C
Ŧ	1,4-Dichlorobenzene	EPA 8260C	1,1-Dichloroethane	EPA 8260C
	2-Chlorotoluene	EPA 8260C	1,1-Dichloroethene	EPA 8260C
7	4-Chlorotoluene	EPA 8260C	1,1-Dichloropropene	EPA 8260C
	Benzene 🚊	EPA 8260C	1,2,3-Trichloropropane	
	Bromobenzene	EPA 8260C		EPA 8260C EPA 8260C
			1,2-Dibromo-3-chloropropane	EFA 0200U

Serial No.: 60020





Expires 12:01 AM April 01, 2020 Issued April 01, 2019

CERTIFICATE OF APPROVAL FOR LABORATORY SERVICE

Issued in accordance with and pursuant to section 502 Public Health Law of New York State

MS. MICHELLE FREEMAN YORK ANALYTICAL LABORATORIES, INC. (II) 132-02 89TH AVENUE SUITE 217 RIGHMOND HILL, NY 11418

NY Lab Id No: 12058

is hereby APPROVED as an Environmental Laboratory in conformance with the National Environmental Laboratory Accreditation Conference Standards (2003) for the category ENVIRONMENTAL ANALYSES NON POTABLE WATER All approved analytes are listed below:

Volatile Halocarbons		Volatile Halocarbons	THE CONTROL OF THE CO
1,2 Dibromoethane	EPA 8260C	Trichlorofluoromethane	EPA 8260C
1,2-Dichloroethane	EPA 8260C	Vinyl chloride	EPA 8260C
1,2-Dichloropropane 1,3-Dichloropropane	EPA 8260C EPA 8260C	Volatiles Organics	12 12 12 12 12 12 12 12
2,2-Dichloropropane	EPA 8260C	1,4-Dioxane	EPA 8260C
2-Chloroethylvinyl ether	EPA 8260C	2-Butanone (Methylethyl ketone) 2-Hexanone	EPA 8260C EPA 8260C
Bromochloromethane	EPA 8260C	4-Methyl-2-Pentanone	EPA 8260C
Bromodichloromethane Bromoform	EPA 8260C	Acetone	EPA 8260C
Bromomethane	EPA 8260C	Carbon Disulfide	EPA 8260C
Carbon tetrachloride	EPA 8260C	Cyclohexane Methyl acetate	EPA 8260C EPA 8260C
Chloroethane	EPA 8260C	Methyl cyclohexane	EPA 8260C
Chloroform Chloromethane	EPA 8260C	Vinyl acetate	EPA 8260C
cis 1,2 Dichloroethene		Sample Preparation Methods	
cis-1,3-Dichloropropene	EPA 8260C		EPA 5030C
Dibromochloromethane	EPA 8260C		The control of the
Dibromomethane Dichlorodifluoromethane	EPA 8260C EPA 8260C		
Hexachlorobutadiene, Volatile	EPA 8260C		100 mm m
Methylene chloride	EPA 8260C		Table
Tetrachloroethene trans-1,2-Dichloroethene	EPA 8260C		1 1 1 1 1 1 1 1 1 1
trans-1,3-Dichloropropene	EPA 8260C		
trans-1,4-Dichloro-2-butene	EPA 8260C		27 10 10 10 10 10 10 10 10 10 10 10 10 10

Serial No.: 60020

Trichloroethene

Property of the New York State Department of Health. Certificates are valid only at the address shown, must be conspicuously posted, and are printed on secure paper. Continued accreditation depends on successful ongoing participation in the Program. Consumers are urged to call (518) 485-5570 to verify the laboratory's accreditation status.

EPA 82600





Expires 12:01 AM April 01, 2020 Issued April 01, 2019

CERTIFICATE OF APPROVAL FOR LABORATORY SERVICE

Issued in accordance with and pursuant to section 502 Public Health Law of New York State

MS. MICHELLE FREEMAN YORK ANALYTICAL LABORATORIES, INC. (II) 132-02 89TH AVENUE SUITE 217 RICHMOND HILL, NY 11418

NY Lab Id No: 12058

is hereby APPROVED as an Environmental Laboratory in conformance with the National Environmental Laboratory Accreditation Conference Standards (2003) for the category ENVIRONMENTAL ANALYSES SOLID AND HAZARDOUS WASTE

All approved analytes are listed below:

Acrylates	Volatile Aromatics	
Acrolein (Propenal) EPA 8260C	sec-Butylbenzene	EPA 8260C
Acrylonitrile EPA 8260C	Styrene	EPA 8260C
Methyl methacrylate EPA 8260C	- tert-Butylbenzene	EPA 8260C
Chlorinated Hydrocarbons	Toluene	EPA 8260C
1,2,3-Trichlorobenzene EPA 8260C	Total Xylenes	EPA 8260C
Volatile Aromatics	Volatile Halocarbons	
	1,1,1,2-Tetrachloroethane	EPA 8260C
1,2,4-Trichlorobenzene Volatile EPA 8260C 1,2,4-Trimethylbenzene EPA 8260C	1,1,1-Trichloroethane	EPA 8260C
1,2-Dichlorobenzene EPA 8260C	1,1,2,2 Tetrachloroethane	EPA 8260C
1,3,5-Trimethylbenzene EPA 8260C	1,1,2-Trichloro-1,2,2-Trifluoroethan	e EPA 8260C
1,3-Dichlorobenzene EPA 8260C	1,1,2-Trichloroethane	EPA 8260C
1,4-Dichlorobenzene EPA-8260C	1,1-Dichloroethane	EPA 8260C
2-Chlorotoluene EPA 8260C	1,1:Dichloroethene	EPA 8260C
4-Cfilorotoluene EPA 8260C	1,1-Dichloropropene	EPA 8260C
Benzene EPA 8260C	1,2,3-Trichloropropane	EPA 8260C
Bromobenzene EPA 8260C	1,2-Dibromo-3-chloropropane	EPA 8260C
Chlorobenzene EPA 8260C	1,2-Dibromoethane	EPA 8260C
Ethyl benzene EPA 8260C	1-2-Dichloroethane 1,2-Dichloropropane	EPA 8260C
Isopropylbenzene EPA 8260C	1,3 Dichloropropane	EPA 8260C EPA 8260C
m/p-Xylenes EPA 8260C	2,2-Dichloropropane	EPA 8260C
Naphthalene, Volatile EPA 8260C	2-Chloroethylvinyl ether	EPA 8260C
n-Butylbenzene 1 7 7 EPA 8260C	Bromochloromethane	EPA 8260C
n-Propylbenzene EPA 8260C	Bromodichloromethane	EPA-8260G
o-Xylene EPA 8260C	Bromoform	EPA 8260C
p-Isopropyltoluene (P-Cymene) EPA 8260C		1.00

Serial No.: 60021





Expires 12:01 AM April 01, 2020 Issued April 01, 2019

CERTIFICATE OF APPROVAL FOR LABORATORY SERVICE

Issued in accordance with and pursuant to section 502 Public Health Law of New York State

MS. MICHELLE FREEMAN YORK ANALYTICAL LABORATORIES, INC. (II) 132-02 89TH AVENUE SUITE 217 RICHMOND HILL, NY 11418

NY Lab Id No: 12058

is hereby APPROVED as an Environmental Laboratory in conformance with the National Environmental Laboratory Accreditation Conference Standards (2003) for the category ENVIRONMENTAL ANALYSES SOLID AND HAZARDOUS WASTE

All approved analytes are listed below:

Volatile Halocarbons		Volatile Organics	
Bromomethane	EPA 8260C	Cýclohexane —	EPA 8260C
Carbon tetrachloride	EPA 8260C	Methyl acetate	EPA 8260C
Chloroethane Chloroform	EPA 8260C EPA 8260C	Methyl cyclohexane Methyl tert-butyl ether	EPA 8260C EPA 8260C
Chloromethane	EPA 8260C	tert-butyl alcohol	EPA 8260C
cis-1;2-Dichloroethene	EPA 8260C	Vinyl acetate	EPA 8260C —
cis-1,3-Dichloropropene	EPA 8260C	Sample Preparation Methods	
Dibromochloromethane Dibromomethane	EPA 8260C EPA 8260C		EPA 5035A-L
Dichlorodifluoromethane	EPA 8260C		EPA 5035A-H
Hexachlorobutadiene, Volatile	EPA 8260C		
Methylene chloride	EPA 8260C		
Tetrachloroethene	EPA-8260C		
trans-1,2-Dichloroethene trans-1,3-Dichloropropene	EPA 8260C		
trana-1, o Diomoropropene			

Vinyl chloride Volatile Organics

Trichloroethene

Trichlorofluoromethane

1,4-Dioxane			EPA	8260C
2-Butanone (Methyleth	yl ketone)		EPA	8260C
2-Hexanone			EPA	8260C
4-Methyl-2-Pentanone	"Thomas" T	THE RESERVE TO SERVE THE PARTY OF THE PARTY	EPA	8260C
Acetone		W-1177-	EPA	8260C
Carbon Disulfide			EPA	8260C

Serial No.: 60021

Property of the New York State Department of Health. Certificates are valid only at the address—shown, must be conspicuously posted, and are printed on secure paper. Continued accreditation depends on successful ongoing participation in the Program. Consumers are urged to call (518) 485-5570 to verify the laboratory's accreditation status.

EPA 8260C

EPA 8260C

EPA 8260C





Expires 12:01 AM April 01, 2020 Issued April 01, 2019

CERTIFICATE OF APPROVAL FOR LABORATORY SERVICE

Issued in accordance with and pursuant to section 502 Public Health Law of New York State

MS. MICHELLE FREEMAN YORK ANALYTICAL LABORATORIES, INC. (II) 132-02 89TH AVENUE SUITE 217 RICHMOND HILL, NY 11418

NY Lab Id No: 12058

is hereby APPROVED as an Environmental Laboratory in conformance with the
National Environmental Laboratory Accreditation Conference Standards (2003) for the category
ENVIRONMENTAL ANALYSES AIR AND EMISSIONS
All approved analytes are listed below:

	Acrylates		Purgeable Halocarbons	
	Acrylonitrile	EPA TO-15	1,1,2-Trichloro-1,2,2-Trifluoroethane	EPA TO-15
Ī	Methyl methacrylate	EPATO 15	1,1,2-Trichloroethane	EPA TO-15
-	Chlorinated Hydrocarbons		1,1-Dichloroethane	EPA TO-15
	1,2,4-Trichlorobenzene	EPA TO-15	1,1-Dichloroethene	EPA TO-15
	Hexachlorobutadiene	EPA TO-15	1,2-Dibromoethane	EPA TO-15
2005	Hexachloroethane	EPA TO-15	1,2-Dichloroethane	EPA TO-15
f			1,2-Dichloropropane	EPA TO-15
	Purgeable Aromatics		3-Chloropropene (Allyl chloride)	EPA TO-15
	1,2,4-Trimethylbenzene	EPA TO-15	Bromodichloromethane	EPA TO-15
÷ .4	1,2-Dichlorobenzene	EPA TO 15	Bromoform	EPA TO-15
	1,3,5-Trimethylbenzene	EPA TO-15	Bromomethane	EPA TO-15
	1,3-Dichlorobenzene	EPA TO 15	Carbon tetrachloride	EPA TO-15
4	1,4-Dichlorobenzene	EPA-TO-15	Ghloroethane	EPA TO-15
1	Benzene	EPATO-15	Chloroform	EPA TO-15
	Chlorobenzene	EPA TO-15	Chloromethane	EPA TO-15
	Ethyl benzene	EPATO-15	cis-1-2-Dichloroethene	EPA TO-15
7	lsopropylbenzene	EPA TO-15	cis-1,3-Dichloropropene	EPA TO-15
	m/p-Xylenes	EPATO-15	Dibromochloromethane	EPA TO-15
	o-Xylene	EPA TO 15	Dichlorodifluoromethane	EPA TO-15
	Styrene	EPA TO-15	Methylene chloride	EPA TO-15
#	Toluene	EPA TO-15	Tetrachloroethene	EPA TO-15
À	Total Xylenes	EPA TO-15	trans-1,2-Dichloroethene	EPA TO-15
₩ F	Purgeable Halocarbons	ial ele v	trans-1,3-Dichloropropene	EPA TO-15
	1,1,1-Trichloroethane	EPA TO-15	Trichloroethene	EPA TO-15
	1,1,2,2-Tetrachloroethane	EPATO 15	Trichlorofluoromethane	EPA TO-15
			Vinvl bromide	EPA TO-15

Serial No.: 60022





Expires 12:01 AM April 01, 2020 Issued April 01, 2019

CERTIFICATE OF APPROVAL FOR LABORATORY SERVICE

Issued in accordance with and pursuant to section 502 Public Health Law of New York State

MS. MICHELLE FREEMAN YORK ANALYTICAL LABORATORIES, INC. (II) 132-02-89TH AVENUE SUITE 217 RICHMOND HILL, NY 11418

NY Lab Id No: 12058

is hereby APPROVED as an Environmental Laboratory in conformance with the
National Environmental Laboratory Accreditation Conference Standards (2003) for the category
ENVIRONMENTAL ANALYSES AIR AND EMISSIONS
All approved analytes are listed below:

Purgeable Halocarbons

Vinyl chloride EPA TO-15

Volatile Chlorinated Organics

Benzyl chloride EPATO-15

Volatile Organics

1,2-Dichlorotetrafluoroethane	EPA TO-15
1,3-Butadiene	EPA TO-15
1,4-Dioxane	EPA TO-15
2-Butanone (Methylethyl ketone)	EPA TO-15
4-Methyl-2-Pentanone	EPA TO-15
Acetone	EPA TO-15
Carbon Disulfide	EPA TO-15
Cyclohexane	EPA TO-15
Hexane	EPA TO-15
Isopropanol	EPA TO-15
Methyl tert-butyl ether	EPA TO-15
n-Heptane	EPA TO-15
Vinyl acetate	EPA TO-15
THE RESERVE THE PROPERTY OF THE PARTY OF THE	

Serial No.: 60022

